

# ANNUAL REPORT

CHARLES UNIVERSITY IN PRAGUE
FIRST FACULTY OF MEDICINE

2012





## CONTENTS: REPORT ON THE ACTIVITIES MANAGING REPORT ATTACHMENTS STUDENTS' ACTIVITIES ..... UNION OF CZECH MEDICAL STUDENTS ...... 118 IFMSA ..... FIRST AID FOR PUBLIC Compiled by Department of Outward Relations of the First Faculty of Medicine

Graphical Outlay and Illustration Acad. Artist Ivan Helekal

Photography – Vladimír Brada, Bc. Petr Heřman, Leoš Chodura Composition and Litography – Publishing House Galén, Ltd.

Translation - PhDr. Stanislav Cita, CSc.

# ON THE ACTIVITIES 2012



## DEAN OF THE FACULTY



#### **DEAN OF THE FACULTY**

Every year, the compilation of the Annual Report is not only our duty but also and chance to present the Faculty's achievements to our present or potential contacts and a chance for self-consideration and balancing of accounts.

The aim of the Faculty is education of graduates that will be ready to practice medicine and withstand the strong international competition, to keep up the strong position in the world in biomedical research and – at the same time – to play the wider role of an educational and expert institution in the civic society. Our faculty is the largest medical school in the Czech Republic, and not only in terms of undergraduate education. In the past year, it was also one of the most active faculties in postgraduate specialization training. Great emphasis was on international mobility of both students and teachers. The figures show that our faculty has long been one of the most productive institutions in the Czech Republic in terms of scientific output. This, naturally, involves wide co-operation with some other faculties, medical as well as non-medical.

ration with some other faculties, medical as well as non-medical, approach if poss

Prof. MUDr. Aleksi Šedo, DrSc. Dean of Charles University in Prague, First Faculty of Medicine

and with many non-university institutions both from the Czech Republic and the whole world. We are proud of our teams that immediately produce the scientific results, give momentum to the said co-operation and represent the "scientific schools" that are acknowledged beyond the faculty. Another prerequisite for scientific work is participation in infrastructure projects such as Kampus Albertov and BIOCEV, in whose preparation we have been really actively involved in the past few years.

In 2012, after inauguration of the new dean, a new team started to work in the faculty's management. In the past term in office when Prof. Tomáš Zima was the dean, the First Faculty of Medicine under his leadership experienced and very successful development, and therefore the present Dean's Board can continue a number of processes and projects. At the same time, however, our faculty has to respond to the changing conditions, as any institution, and to directly influence these conditions through its active approach if possible. Working teams have been established under

the leadership of the respective vice-deans and have started the revision of the contents and administration of pre-clinical and clinical tuition, postgraduate education, tuition in the English parallel classes, training in dentistry, analysis of the teaching workload related to the economic demands, and revision of financing of scientific activities related to their output. These steps have one common objective: to promote and motivate educational as well as scientific work in immediate relation to their results and assets for the faculty, to support the development of our "flagships" and stimulate quality rather than quantity.

For the good functioning and operation of any institution, it is necessary to be open as much as possible, to seek the ways for communication without any barriers resulting from the different social status or position within the scientific community, as only confrontation of various points of view can produce new quality. One of the new tools for communication within the academic community – and beyond – is the electronic bulletin called *Jednička* [Number One], edited in cooperation by the academic staff and students.

The year 2012, therefore, was and successful year, and not only in terms of economy. Despite of the changes in the pipeline that concern financing of science and research and the decrease in subsidies on education, we believe that our faculty will still be a successful and much sought school, basing on the extraordinary potential of human resources, energy and enthusiasm of the academic staff, and that the reputation of the First Faculty of Medicine will further increase.

## ACADEMIC SENATE



#### **ACADEMIC SENATE**

In 2012, the Academic Senate of the First Faculty of Medicine held eleven sessions, that of 25<sup>th</sup> April as an extraordinary session on the occasion of election of a new Dean. By secret ballot, Prof. MUDr. Aleksi Šedo, DrSc., was elected. Another extraordinary session was held with the new Dean on 28<sup>th</sup> May 2012 to evaluate the last Dean's term in office, the period between 2005 and 2012. This session turned out particularly appreciative for the former Dean, Prof. MUDr. Tomáš Zima, DrSc., MBA, thanked by both the academic staff and the students.

Regular sessions of the Academic Senate of the First Faculty of Medicine were held on  $9^{th}$  January,  $13^{th}$  February,  $12^{th}$  March,  $16^{th}$  April,  $28^{th}$  May,  $11^{th}$  June,  $8^{th}$  October,  $5^{th}$  November and  $3^{rd}$  December 2012.

In its January session, the Academic Senate discussed the development in preparation of the bill for the new University Act and adopted and resolution expressing a negative attitude towards this law as well as its concern about the way the bill was prepared and negotiated, including the bill on financial support for students. These bills had not been sufficiently discussed with representatives of universities and any serious comments from the schools had not been considered. The Academic Senate of the First Faculty of Medicine expressed its unambiguous support for the resolution adopted by the Academic Senate of Charles Uni-

versity in Prague on  $2^{nd}$  December 2011 and readiness to join in any steps to protect the autonomy of university-level schools together with other faculties and schools.

At the same session, the Senate elected a Commission to organize the election of the candidate for the office Dean of the First Faculty of Medicine and further dealt with preparations of this election, organizing the presentations of the candidates in the academic community, given first for students and academic staff in the Coris' Hall on 4th April 2012, and then on 16th April 2012 for the Academic Senate of the First Faculty of Medicine.

In students' evaluation of tuition, a favourable trend was seen at the first session, as well as ensuing practical results. Remarkable improvement was noticed in particular faculty units. In the session of the Academic Senate of the First Faculty of Medicine on 13th February, an extended document was discussed, which specified improvement at those units that had been criticised in the evaluation by students.

In its February session, the Academic Senate of the First Faculty of Medicine supported the Resolution of members of the academic community of Charles University in Prague of 19<sup>th</sup> January 2012 and demonstrated its support for the actions of protest against the university law in the pipeline. Concerning the bill of the University Act, the Dean convened a meeting of the First Fa-



Prof. MUDr. Přemysl Strejc, DrSc. Chairman of the Academic Senate of the First Faculty of Medicine of Charles University

culty of Medicine on 23<sup>rd</sup> February 2012, as a sequel to the University meeting held on 19<sup>th</sup> January 2012.

The Annual Report of the faculty's activities, Managing Report and proposal of fees connected with the studies in the academic year 2012–2013 were approved on by the Senate in March. In May, the Academic Senate of the First Faculty of Medicine approved on the balanced budget of the First Faculty of Medicine for 2012, increase in tuition fees paid in foreign currencies for the academic year 2012–2013, and new wording of contracts with international students paying in Czech crowns, including and valorisation provision.

The Senate expressed its consent to prolongation of the accreditation for the bachelor degree programme of General nursing.

At the same time, the Senate agreed with the removal of members of the Scientific Board of the First Faculty of Medicine of Charles University in Prague and vice-deans of the Faculty by 31st August 2012. The term in office of the Scientific Board of the First Faculty of Medicine expired at the same moment as that of the Dean. Subsequently, in June the Senate discussed the Dean's proposal for nomination of members of the Scientific Board as well as his proposal for the appointment of vice-deans from 1st September 2012 on, with the objective to prevent the generation problem by gradual replacement of members of the Dean's Board, and these proposals were approved by the Senate.

Having learned about details of the PRVOUK projects, some of which actually continue completed research concepts and some are implemented in co-operation with other faculties of Charles University, the Academic Senate of the First Faculty of Medicine approved on the distribution of finance, based above all on the scientific output and discussed in advance with the researchers in charge of the PRVOUK projects.

The Academic Senate of the First Faculty of Medicine intently follows the activities of the Union of Czech Medical Students. Its chairman Jiří Kohout presented these activities at a session of the Senate. In the year when it celebrated its 149th anniversary, the Union had 1,100 members. This organization keeps a lot of contacts and takes care about its members' social life as well as equipment of its clubrooms. The chairman of the Union informed the Senate of the events that the Union of Czech Medical Students organizes regularly and organized in 2012, such as presentations at the freshmen's summer camp at Dobronice, Open Air, students' textbook exchange, Star Rave-up, Drop of Blood, 1+6 Medic Party, St. Nicholas Eve presents for sick children, lecture on postgraduate training in the Czech Republic given by the Czech Medical Chamber, annual bowling tournament for students, the 124th Medic Prom Ball (with and reservation system run with the Faculty of Mathematics and Physics), competition for placements in Chemnitz (Germany), Sound Tooth (in co-operation with the Dentist Society of the Czech Republic), 2012 Picnic, Burma VJ screening (in co-operation with the One World festival), squash tournament, Children's Day. For students in the Erasmus-Socrates scheme, the Union organized the Buddy-programme, Welcome Party, excursions, Charles University International Club, and assistance with evaluations of the placements. The Union can access the web pages of the Faculty and allied institutions, and also has the possibility to present its activities in the journal *l-forum*, at the Facebook and on the notice board of the Department of Students' Affairs. The organization co-operates with the Charles University Student Union. Similarly, the Senate is interested in the IFMSA CZ.

In the October session, the Chairman of the Academic Senate of the First Faculty of Medicine welcomed the new Dean of the First Faculty of Medicine, Prof. MUDr. Aleksi Šedo, DrSc. Then he thanked the members who terminated their membership due to completion of their studies: Michaela Romerová, the vice-chairperson of the Academic Senate of the First Faculty of Medicine and the chairperson of the legislation board; Michael Dianiška, a member

of the board for studies; and Lukáš Bajer, another member of the board for studies. The latter, however, gained the Senate membership again as the first substitute and postgraduate student, and was elected the vice-chairman of the Academic Senate of the First Faculty of Medicine. Then new members of the board for studies and legislation board were elected.

In November, the Academic Senate expressed its consent to accreditation for the follow-up master degree programmes of Specialization in health care in the field of Addictology in both full-time and combined form, and in the field of Physiotherapy in full-time form. Concerning the admission procedures at the First Faculty of Medicine, the Academic Senate of the First Faculty of Medicine recommended the Faculty management to continue seeking the ways to influence the applicants' decision and to create and desirable image of the Faculty in the media.

In the December session of the Academic Senate of the First Faculty of Medicine, the Dean of the Faculty and members of the Senate congratulated Prof. MUDr. Pavel Klener, DrSc., and Senate member, who had won the "Czech Head" award. The Academic Senate of the First Faculty of Medicine noted the change in the title of the study programme "Nursing care in anaesthesiology, resuscitation and intensive care" to "Intensive care". Thereby the Faculty only met the requirement by the Ministry of Health of the Czech Republic that the title had to be changed again.

The Academic Senate of the First Faculty of Medicine approved on the change in the amount of bursaries for outstanding progress in studies, based on the last year's level while the lowest amounts would be increased, and expressed its consent to the amount of bursaries for doctoral postgraduate students as stated in the annex.

Further, the Academic Senate of the First Faculty of Medicine discussed the suggestions to introduce the non-medical study programme in the field of Sick children's nursing, whose scope will further be considered.

The Senate was kept informed about the Faculty's current activities by the Dean and members of his Board. Staffing the commissions in charge of competitions with Senate members was secured continuously too. In response to past experience and current situation, the Academic Senate of the First Faculty of Medicine approved the amendment to the Rules for Organization of Studies at the First Faculty of Medicine, as proposed by the Dean, and forwarded the said internal regulation to the Academic Senate of Charles University in Prague for approval. The Senate also paid attention to the Senators' Mailbox on the Faculty's website, a well-tested tool of communication with the public, which is run in co-operation with student members of the Academic Senate of the First Faculty of Medicine.

Like in the past years, the Academic Senate of our Faculty did not hesitate to express freely on the issues concerning whole society and expressed its support to the protesting medical profession as well as the management of Charles University.

In conclusion, let me express my thanks to the members of the Academic Senate of the First Faculty of Medicine of Charles University as well as to all students, teachers and other staff of the Faculty for their work for the benefit of our Faculty and Charles University and wish them all great success in both work and studies. I thank Prof. Tomáš Zima for all that he achieved within his term in office. We appreciate the co-operative approach of the Dean of the First Faculty of Medicine, Prof. MUDr. Aleksi Šedo, DrSc., towards the Academic Senate of the First Faculty of Medicine of Charles University and the assistance of Mrs. Eva Soubustová, the Bursar of the Faculty.

Prof. MUDr. Přemysl Strejc, DrSc. Chairman of the Academic Senate of the First Faculty of Medicine of Charles University



The pledge of the new Dean of the First Faculty of Medicine in the grand old Karolinum



The Rector of Charles University, presenting the new Dean of the First Faculty of Medicine with the Faculty insignia

# DIRECTOR OF THE GENERAL TEACHING HOSPITAL



#### DIRECTOR OF THE GENERAL TEACHING HOSPITAL

As the first few months of 2013 have passed, we can judge that this year will be easy neither for Czech health services, nor for our hospital in particular.

Last year we had to cope with the increased VAT, with flat-rate increase in salaries of health care professionals by 6.25 per cent of their standard pays, and with the changed regulations of payments from health insurance corporations. To cover these increased costs, we had to intensively negotiate with our suppliers and try to optimize the expenses, co-operating with particular units of the General Teaching Hospital. Eventually, we succeeded and this difficult situation worked out, as the General Teaching

Hospital closed the year in the black at 1,628,289 Czech crowns, the total turnover being CZK 6,843,166,477.

The rate of reconstruction and development of the General Teaching Hospital in Prague is really closely connected with the generally difficult economic situation, and it is very demanding to set the plan of investments. We are really aware of the need in development of the General Teaching Hospital and upgrading of its technological and other equipment. When assessing and planning investments, as well as when setting the short-term and long-term objectives, we always consider the established diagnostic and therapeutic core programmes.

The General Teaching Hospital continues the reconstruction and upgrading of particular units, gradually updating the technological equipment. We are fully aware that despite unfavourable economic conditions it is necessary to do the best to continuously improve the quality of the environment for the patients as well as for our staff, and to try to achieve better conditions to provide the best standards of health care. We managed to launch a new angiographic CT with and 43 per cent financial support from the project "Reconstruction and upgrading of technological equipment at the Complex Cardiovascular Centre of the General Teaching Hospital in Prague". Another important investment was the general reconstruction of the premises of the Centre of Assisted Reproduction at the Department of Gynaecology and Obstetrics. We managed to complete the renovation of the catering facility, which now is able to meet the needs of our patients as well as staff. After a thorough renovation, the kindergarten was opened again in the project "Kindergarten for the General Teaching Hospital employees' children".

One of the basic activities of the General Teaching Hospital in Prague is scientific research, which is performed in close co-operation with the First Faculty of Medicine of Charles University in Prague, nearby institutions in the province of Ministry of Health, institutions of the Academy of Sciences of the Czech Republic, Czech Technical University, and other university-level schools as well as industrial corporations. Apart from the Hospital's own research projects, research is performed under the projects supported by the Internal Grant Agency of Ministry of Health, and also by the Ministry of Industry and Commerce. Association of research activities of the General Teaching Hospital and the First



Mgr. Dana Jurásková, Ph.D., MBA Managing Director of the General Teaching Hospital in Prague

Faculty of Medicine has resulted in creation of the most important complex of biomedical research institutions in the Czech Republic. According to the officially approved data of the 2012 evaluation, based on the *Methodology of evaluation of results in research organizations and evaluation of results of completed programmes*, the total output recorded in the Register of Information on Results (RIV) is 29,190.194 points for the General Teaching Hospital and 62,206.919 points for the First Faculty of Medicine. This scientific output represents the great part of these institutions in the total results of biomedical research in the Czech Republic. For the technological base of applied research in the General Teaching Hospital, implementation of the project by Prague city authorities was a substantial asset, allowing to support the hospital with new equipment, worth nearly 80 million Czech crowns.

Education is another important aspect in the activity of the General Teaching Hospital in Prague; it involves all spheres of medical training as well as education of other health care professions. The General Teaching Hospital possesses accreditations for 32 basic and 19 follow-up specialties for doctors as well as 8 specialties for non-medical professionals. Further, the Hospital offers resident positions for both physicians and non-medical professionals. In 2012, twenty-six positions in seven specialties were assigned. The Section of Education of the General Teaching Hospital implements some other courses as well, including 69 certified courses, attended by 276 participants, and 35 non-certified qualification courses for both physicians and others, as well as 714 placements. Some of the certified courses have been supp-

orted from European Union funds in co-operation with the Institute of Further Education in Health.

As a result of co-operation between the General Teaching Hospital and the First Faculty of Medicine, the Academy of Life-long Education was established to operate from 2<sup>nd</sup> January 2012. The goal of this consortium for joint activities in the sphere of specialization and life-long education of physicians and other health care professionals is to offer a wide choice of educational activities, provided by units of the General Teaching Hospital and the First Faculty of Medicine for health care professions and other staff of health care facilities.

At the time, the internet portal of the Academy is used to present the current offer of educational activities organized by the Section of Education of the General Teaching Hospital in Prague and the First Faculty of Medicine. When registered at the portal, the applicants can enrol on a course of their choice in electronic form. On the portal, they can monitor the state and history of booking as well.

I hope that in spite of the gloomy expectation we will manage to improve the standard of the services we provide, and to develop the General Teaching Hospital further, including the goals pursued together with the First Faculty of Medicine of Charles University.

Dear friends, let me thank you for your support and all our staff for their dedicated work in 2012, and to wish you all a lot of energy and optimism in 2013.

Mgr. Dana Jurásková, Ph.D., MBA Director of the General Teaching Hospital in Prague



The solemn signature of the Dean of the First Faculty of Medicine of Charles University, Prof. Aleksi Šedo, on his inauguration in Karolinum



The press conference on the project of Senior Inspect, a modern assistance service for the elderly



The opening of the new endoscopy simulator centre at the 4th Medical Department. Left to right: Assoc. Prof. Radan Brůha, Prof. Tomáš Zima and Dr. Dana Jurásková

## MANAGEMENT



#### **MANAGEMENT**

#### Dean:

Prof. MUDr. Tomáš Zima, DrSc., MBA (until 31st August 2012) Prof. MUDr. Aleksi Šedo, DrSc. (since 1st September 2012)

#### **DEAN'S OFFICE BOARD**

#### **Vice-Deans:**

Prof. MUDr. Jana Dušková, DrSc., MBA Vice-Dean for Stomatology / Dentistry Prof. MUDr. Tomáš Hanuš, DrSc. Vice-Dean for Clinical Education Prof. MUDr. Otomar Kittnar, CSc., MBA

Vice-Dean for International Students and Social Affairs
Prof. RNDr. Libuše Kolářová, CSc. (since 1st September 2012)
Vice-Dean for Grant Projects and Development of the Faculty and
Postgraduate Doctoral Studies

Prof. MUDr. Aleš Linhart, DrSc. (until 31st August 2012)

Vice-Dean for Outward Relations Prof. PhDr. Michal Miovský, Ph.D.

Vice-Dean for Non-Medical Study Programmes

Prof. MUDr. Aleksi Šedo, DrSc. (until 31st August 2012) Vice-Dean for Grant Projects and Development of the Faculty

Assoc. Prof. MUDr. Martin Vokurka, CSc.

Vice-Dean for Theoretical and Pre-Clinical Education

Prof. MUDr. Tomáš Zima, DrSc., MBA (since 1st September 2012) Vice-Dean for Outward Relations and Development of the Faculty

Prof. MUDr. Aleš Žák, DrSc. Vice-Dean for Scientific Activities

#### **Members of Dean's Office Board:**

Assoc. Prof. MUDr. Petr Bartůněk, CSc.

Prof. MUDr. Jan Betka, DrSc.

Assoc. Prof. MUDr. René Foltán, Ph.D. Mgr. Dana Jurásková, Ph.D., MBA

Prof. MUDr. Zdeněk Krška, CSc. (since 3<sup>rd</sup> September 2012)

Prof. MUDr. Alois Martan, DrSc.

Prof. MUDr. Pavel Martásek, DrSc. (since 3<sup>rd</sup> September 2012) Prof. MUDr. Jiří Mazánek, DrSc. (until 2<sup>nd</sup> September 2012)

Michaela Romerová (until 2<sup>nd</sup> September 2012)

Prof. MUDr. David Sedmera, DrSc. (since 3<sup>rd</sup> September 2012)

Prof. MUDr. Karel Smetana, DrSc. Ing. Eva Soubustová, MBA Prof. MUDr. Přemysl Strejc, DrSc.

Prof. MUDr. Jan Škrha, DrSc., MBA Prof. MUDr. Stanislav Štípek, DrSc. (until 2<sup>nd</sup> September 2012)

MUDr. Martin Vejražka, Ph.D. (since 3<sup>rd</sup> September 2012)

Ing. Lukáš Kaloš (since 3<sup>rd</sup> September 2012) Lukáš Bajer (since 3<sup>rd</sup> September 2012)

## COMPOSITION OF THE ACADEMIC SENATE FOR THE TERM OF 2010-2013

Chairman: Prof. MUDr. Přemysl Strejc, DrSc.

Vice-Chairman: Lukáš Bajer

#### **Teachers' representatives:**

Assoc. Prof. MUDr. Petr Bartůněk, CSc.

Assoc. Prof. MUDr. Radan Brůha, CSc. (since 16th April 2012)

Prof. MUDr. Petr Broulík, DrSc. MUDr. Jan Bříza, CSc., MBA MUDr. Vilém Danzig, PhD.

Prof. MUDr. Richard Češka, CSc. (until 13th February 2012)

Prof. MUDr. Pavel Klener, DrSc. Prof. MUDr. Zdeněk Krška, CSc. MUDr. Jan Kunstýř, PhD.

Assoc. Prof. MUDr. Jaroslav Lindner, CSc.

Prof. MUDr. Alois Martan, DrSc.
Prof. MUDr. Pavel Pafko, DrSc.
Prof. MUDr. Karel Smetana, DrSc.
Prof. MUDr. Přemysl Strejc, DrSc.

Assoc. Prof. MUDr. Tomislav Švestka, CSc.

MUDr. Jan Živný, PhD.

#### Students' representatives:

MUDr. Jiří Beneš Michal Dianiška Miroslav Důra Ing. Lukáš Kaloš Adéla Furmánková Paris Charilaou Juraj Kobylák Jana Mašková

Assoc. Prof. MUDr. Ondřej Naňka, PhD.

Jan Philipp Novotný

Michaela Romerová (until 12th June 2012)

Jakub Studený

Adam Tesař (since 8th October 2012)

František Vaňásek

MUDr. Martin Vejražka, Ph.D. (since 8th October 2012)

Michal Žiga

#### Scientific Board

Chairman: Prof. MUDr. Aleksi Šedo, DrSc.

Prof. MUDr. Vladimír Bencko, DrSc.

Prof. MUDr. Vladimír Beneš, DrSc.

Prof. MUDr. Jan Betka, DrSc.

Prof. MUDr. Jan Borovanský, CSc. (since 1st September 2012)

Prof. MUDr. Jan Daneš, CSc.

Prof. MUDr. Pavel Dungl, DrSc.

Prof. MUDr. Jana Dušková, DrSc., MBA

Assoc. Prof. MUDr. René Foltán, CSc. (since 1st September 2012)

Prof. MUDr. Jan Dvořáček, DrSc. (until 31st August 2012)

Prof. Ing. Jan Evangelista Dyr, DrSc. (until 31st August 2012)

Assoc. Prof. MUDr. Jaroslav Feyereisl, CSc. (until 31st August 2012)

Prof. MUDr. Miloš Grim, DrSc.

Assoc. Prof. MUDr. Petr Hach, CSc.

Prof. MUDr. Zdeněk Hájek, DrSc.

Prof. MUDr. Tomáš Hanuš, DrSc.

Prof. MUDr. Jiří Homolka, DrSc. (until 31st August 2012)

Prof. MUDr. Otomar Kittnar, CSc., MBA

Prof. RNDr. Libuše Kolářová, CSc. (since 1st September 2012)

Prof. MUDr. Jiří Mazánek, DrSc. (until 31st August 2012)

Prof. MUDr. Emanuel Nečas, DrSc. (until 31st August 2012)

Prof.MUDr. Soňa Nevšímalová, DrSc.

Assoc. Prof. MUDr. PhDr. Jan Payne, Ph.D. (since 1st September 2012)

Prof. MUDr. Karel Pavelka, DrSc.

Prof. MUDr. Daniela Pelclová, CSc.

Prof. MUDr. František Perlík, DrSc.

Prof. MUDr. Luboš Petruželka, CSc.

Prof. MUDr. Ctibor Povýšil, DrSc.

Prof. MUDr. Jiří Raboch, DrSc.

Prof. MUDr. Evžen Růžička, DrSc.

Prof. PhDr. Milada Říhová, CSc.

Prof. MUDr. Antonín Sosna, DrSc.

Prof. MUDr. Štěpán Svačina, DrSc., MBA

Prof. MUDr. Stanislav Štípek, DrSc.

Prof. MUDr. Jiří Štork, CSc.

Assoc. Prof. MUDr. Jan Šváb, CSc.

Prof. MUDr. Vladimír Tesař, DrSc., MBA

Assoc. Prof. MUDr. Marek Trněný, CSc.

Prof. MUDr. Libor Vítek, Ph.D. (since 1st September 2012)

Assoc. Prof. MUDr. Martin Vokurka, CSc. (since 1st September 2012)

Prof. MUDr. Jiří Zeman, DrSc.

Prof. MUDr. Tomáš Zima, DrSc., MBA (since 1st September 2012)

Prof. MUDr. Aleš Žák, DrSc.

#### **External members of the Scientific Board**

Prof. RNDr. Pavel Anzenbacher, DrSc. (since 1st September 2012)

RNDr. Martin Bilej, DrSc.

Prof. MUDr. Radim Brdička, DrSc. (since 1st September 2012)

Prof. MUDr. Evžen Čech, DrSc.

Prof. Ing. Petr Dvořák, CSc.

Assoc. Prof. MUDr. Vojtěch Hainer, CSc.

Prof. RNDr. Helena Illnerová, DrSc. (until 31st August 2012)

Prof. RNDr. Milan Kodíček, CSc.

Prof. MUDr. Zdeněk Kolář, DrSc. (since 1st September 2012)

Prof. Ing. Svatava Konvičková, CSc. (until 31st August 2012)

MUDr. Jan Kopecký, DrSc. (since 1st September 2012)

RNDr. Jaroslav Kuneš, DrSc. (since 1st September 2012)

Assoc. Prof. MUDr. Jan Malý, CSc. (until 31st August 2012)

Prof. MVDr. Ivan Míšek, CSc.

Prof. MUDr. Jindřich Mourek, DrSc. (since 1st September 2012)

RNDr. Šárka Němečková, DrSc.

Assoc. Prof. MUDr. Josef Podstata, DrSc. (until 31st August 2012)

Prof. Ing. Rudolf Poledne, CSc.

Prof. MUDr. Martin Smrčka, Ph.D. (since 1st September 2012)

Prof. Ing. Miloslav Suchánek, CSc. (until 31st August 2012)

Prof. MUDr. Josef Svka, DrSc.

Prof. MUDr. Pavel Šlampa, CSc. (since 1st September 2012)

Prof. Ing. Karel Ulbrich, DrSc. (until 31st August 2012)

Assoc. Prof. MUDr. Jan Veverka, CSc.

Prof. Ing. Jiří Witzany, DrSc.

### Foreign honorary members of the Scientific Board (until 31st August 2012)

Eugene Garfield, Ph.D.

Prof. Dr. Josef Kadlec, S.J.

Prof. Dr. Jan Klášterský

MUDr. Tomáš Klíma, CSc.

Prof. Dr. Gérard Michel London

Prof. Dr. Jiří Městecký

Prof. Dr. Přemysl Poňka

Prof. Dr. Josef T. Prchal

Prof. Dr. Alexandr Schirger

Prof. Dr. Emil Skamene

Prof. MUDr. Adolf Stafel, Ph.D.

Prof. Dr. Pavel Hammet





124<sup>th</sup> Medic Prom Ball in the Žofín Palace

## ORGANIZATIONAL CHANGES



#### ORGANIZATIONAL CHANGES AND COMPOSITION OF THE STAFF

The last year was marked with the establishment of several new units at the Faculty. The field of Addictology, which was developing successfully within the Department of Psychiatry in the past few years and provides all forms of education from bachelor to doctor degrees at present, became – together with the Centre for Treatment of Drug Dependence of the General Teaching Hospital – the base for the new Department of Addictology of the First Faculty of Medicine and General Teaching Hospital on 1st January 2012.

The requirements of education and therapeutic care in the fields of stomatology, dentistry and maxillofacial surgery resulted, following negotiations with the management of the General Teaching Hospital in Prague, in the decision to re-organize our units. On 1st September 2012, the Department of Stomatology was transformed to the Department of Oral, Mandibular and Facial Surgery of the First Faculty of Medicine and General Teaching Hospital. Some of the non-surgical dental specialties, together with the Research Institute of Stomatology, were transferred to the new Institute of Clinical and Experimental Stomatology of the First Faculty of Medicine and General Teaching Hospital.

In 2012 the statute of our partner teaching hospitals experienced a change and the Thomayer Teaching Hospital and Policlinic became the Thomayer Hospital and Policlinic, and similarly the Bulovka Teaching Hospital and Policlinic was changed to the Bulovka Hospital and Policlinic, while our co-operation at the joint

institutions at the two facilities continues. By decision of the Ministry of Defence, the Central Military Hospital in Prague changed its name and widened the scope of its activities, thereby becoming the Central Military Hospital – Military Teaching Hospital Prague on 13th February 2012.

Considering the extending of education in oncology, which had been provided at the Department of Oncology at the Thomayer Teaching Hospital, the decision was taken, following discussion in the Academic Senate of the First Faculty of Medicine and negotiation with the Ministry of Health, to establish the clinical Department of Oncology of the First Faculty of Medicine and Thomayer Hospital. At the same time, another Department of Oncology was founded as a joint facility of the First Faculty of Medicine and the Central Military Hospital in Prague. At the Central Military Hospital, another two units were created in order to individualize the tuition as much as possible – the Department of Traumatology of the Locomotor System of the First Faculty of Medicine and the Central Military Hospital, and the Department of Anaesthesiology, Resuscitation and Intensive Medicine of the First Faculty of Medicine and the Central Military Hospital.

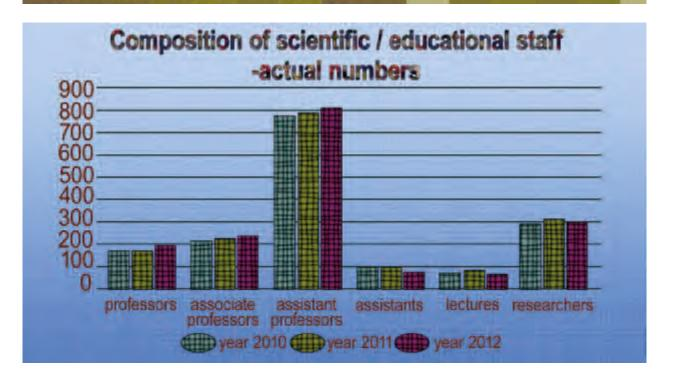
Prof. MUDr. Tomáš Zima, DrSc., MBA Vice-Dean for Outward Relations and Development of the Faculty

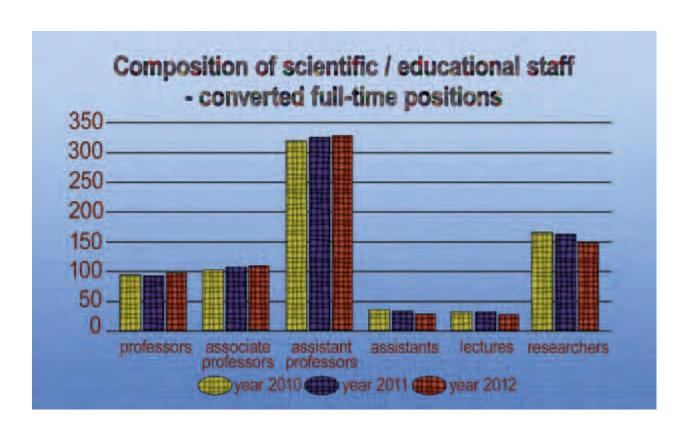
Institution	New Head
180 – Institute of Pathological Physiology	Assoc. Prof. MUDr. Martin Vokurka, CSc.
310 – Institute of Pathology	Assoc. Prof. MUDr. Pavel Dundr, Ph.D.
360 – Institute of Forensic Medicine and Toxicology	Assoc. Prof. MUDr. Alexander Pilin, CSc.
390 – Institute of Sexology	Assoc. Prof. MUDr. Michal Pohanka, Ph.D.
451 – Department of Oncology (Thomayer Hospital)	Prof. MUDr. Jitka Abrahámová, DrSc. Assoc. Prof. MUDr. Tomáš Büchler, Ph.D.
611 – Department of Addictology	Prof. PhDr. Michal Miovský, Ph.D.
770 – Department of Oral, Mandibular and Facial Surgery	Assoc. Prof. MUDr. René Foltán, Ph.D.
863 – Department of Traumatology of the Locomotor System (Central Military Hospital)	Prof. MUDr. Jan Bartoníček, DrSc.
864 – Department of Anaesthesiology, Resuscitation and Intensive Medicine (Central Military Hospital)	MUDr. Tomáš Tyll, Ph.D. – provisional Head
865 – Department of Oncology (Central Military Hospital)	Prof. MUDr. Luboš Petruželka, CSc.

Number of scientific and educational staff between 2010 and 2012

	20	10	20	11	2012		
	actual number of staff	average conver- ted full-time positions	actual number of staff	average conver- ted full-time positions	actual number of staff	average conver- ted full-time positions	
total	1,603	742.748	1628	740.5	1,625	722.874	
professors	127	88.224	128	92.022	140	93.107	
associate professors	175	109.367	178	118.596	180	120.013	
assistant professors	781	321.807	774	325.343	873	330.465	
assistants	104	31.115	97	30.047	124	33.178	
lecturers	126	28.722	160	26.729	55	16.423	
research staff	290	163.513	291	147.763	253	129.688	

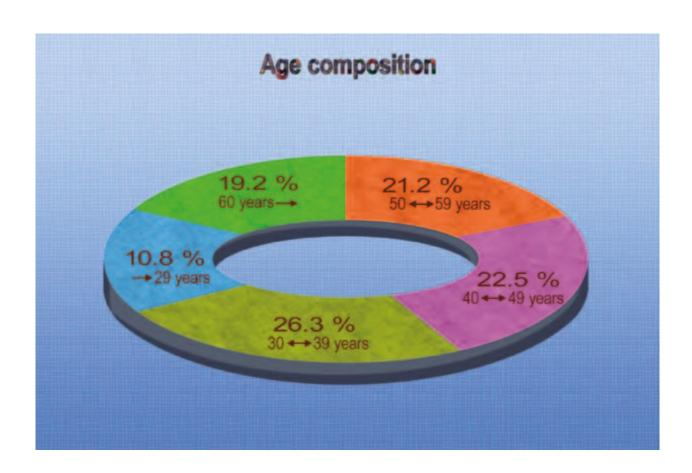
The actual number of staff is always stated by 31st December of the respective year





Survey of age composition of staff in 2012

Age	Percentage
under 29 years	10.89
30–39 years	25.55
40–49 years	21.62
50–59 years	22.09
60 years and above	19.85



#### APPOINTMENT OF PROFESSORS AND ASSOCIATE PROFESSORS IN 2012

In 2012 the Scientific Board of the First Faculty of Medicine performed 19 procedures for appointment to professor posts, of which one was not approved by Scientific Board of the First Faculty while the other, approved proposals were passed to the Rector's Office of Charles University for further procedures. The Scientific Board of Charles University in Prague discussed 17 proposals from the First Faculty of Medicine; all the proposals were approved on and submitted to the Ministry of Education, Youth and Sports of the Czech Republic for further procedures. In 2012

the President of the Czech Republic appointed 23 new professors, who had passed the procedures of appointment at the First Faculty of Medicine.

Further, the Scientific Board performed 16 habilitation procedures, of which one was suspended. In 2012, the Rector of Charles University appointed 13 Associate Professors who had passed the habilitation procedures at the First Faculty of Medicine of Charles University in Prague.

Numbers of appointment procedures passed in the scientific board of the First Faculty of Medicine of Charles University in Prague (1995–2012)

Profes	sors																
1995	1996	1997	1998	1999	2000	2001	2002	2003	2004	2005	2006	2007	2008	2009	2010	2011	2012
5	7	1	5	0	7	7	7	13	11	14	15	13	7	9	7	12	19
Associ	iate Pro	fessors															
1995	1996	1997	1998	1999	2000	2001	2002	2003	2004	2005	2006	2007	2008	2009	2010	2011	2012
8	11	14	12	3	10	15	16	16	16	18	17	17	17	12	18	7	16

## PROCEDURES FOR APPOINTMENT TO PROFESSOR POSTS AT THE SCIENTIFIC BOARD OF THE FIRST FACULTY OF MEDICINE OF CHARLES UNIVERSITY IN 2012

#### Assoc. Prof. MUDr. Svatopluk Adámek, CSc.

 $3^{rd}$  Surgical Department of the First Faculty of Medicine and Motol Teaching Hospital

Appointment procedure in the field of surgery

Scientific Board of the First Faculty of Medicine on 31 Jan 2012 Title of the lecture: Surgical-anatomical study as an effective tool to solve the pitfalls of surgery on parathyroid glands Scientific Board of Charles University on 31 May 2012 Appointed with the effect from 16 Nov 2012

#### Assoc. Prof. MUDr. Jaroslava Dušková, CSc.

Institute of Pathology of the First Faculty of Medicine and General Teaching Hospital

Appointment procedure in the field of **pathology**Scientific Board of the First Faculty of Medicine on 31 Jan 2012
Title of the lecture: Cytodiagnostics: closer co-operation of clinicians and pathologists for the benefit of the patients
Scientific Board of Charles University on 28 June 2012
Appointed with the effect from 16 Nov 2012

#### Assoc. Prof. MUDr. David Jahoda, CSc.

Department of Orthopaedics of the First Faculty of Medicine and Motol Teaching Hospital

Appointment procedure in the field of **orthopadics** 

Scientific Board of the First Faculty of Medicine on 28 Feb 2012 Title of the lecture: Individual choice of the method of treatment of infection in joint replacements

Scientific Board of Charles University on 28 June 2012 Appointed with the effect from 16 Nov 2012

#### Assoc. Prof. MUDr. David Pokorný, CSc.

Department of Orthopaedics of the First Faculty of Medicine and Motol Teaching Hospital

Appointment procedure in the field of orthopadics

Scientific Board of the First Faculty of Medicine on 28 Feb 2012 Title of the lecture: Reverse system of total joint replacement – a new method of treatment of the most severe impairments of the shoulder joint

Scientific Board of Charles University on 28 June 2012 Appointed with the effect from 16 Nov 2012

#### Assoc. Prof. MUDr. Jan Klozar, CSc.

Department of Otorhinolaryngology and Head and Neck Surgery of the First Faculty of Medicine and Motol Teaching Hospital Appointment procedure in the field of **otorhinolaryngology** Scientific Board of the First Faculty of Medicine on 28 Feb 2012 Title of the lecture: Epidemiology and treatment of oropharyngeal carcinoma

Scientific Board of Charles University on 4 Oct 2012 Appointed with the effect from 16 Nov 2012

#### Assoc. Prof. MUDr. Martina Vašáková, Ph.D.

Department of Pneumology of the First Faculty of Medicine and Thomayer Hospital  $\,$ 

Appointment procedure in the field of internal medicine

Scientific Board of the First Faculty of Medicine on 27 Mar 2012 – procedure suspended

Title of the lecture: Idiopathic lung fibrcsis – the killer among interstitial lung processes: What do we know, and what shall we do?

#### Assoc. Prof. MUDr. Romana Ryšavá, CSc.

Department of Nephrology of the First Faculty of Medicine and General Teaching Hospital

Appointment procedure in the field of **internal medicine**Scientific Board of the First Faculty of Medicine on 27 Mar 2012

Professors appointed in 2012

Professors appointed in 2012				
Name, establishment	Field	Defended at Scientific Board of Faculty	Defended at Scientific Board of University	Appointed with the effect from
Assoc. Prof. Ing. Mária Mareková, CSc. Institute of Medical Chemistry and Clinical Biochemistry of Medical Faculty of P. J. Šafárik University, Košice	medical chemistry and biochemistry	21 Sep 2010	26 May 2011	1 Feb 2012
<b>Assoc. Prof. MUDr. David Sedmera, Ph.D.</b> Institute of Anatomy of the First Faculty of Medicine of Charles University	anatomy	26 Oct 2010	31 Mar 2011	1 Feb 2012
<b>Assoc. Prof. RNDr. Anna Gvozdjáková, DrSc.</b> 3 <sup>rd</sup> Medical Department of Medical Faculty of Comenius University, Bratislava	clinical biochemistry	30 Nov 2010	29 Sep 2011	1 Feb 2012
<b>Assoc. Prof. MUDr. Pavel Calda, CSc.</b> Department of Gynaecology and Obstetrics of the First Faculty of Medicine of Charles University and General Teaching Hospital	gynaecology and obstetrics	26 Oct 2010	26 May 2011	1 Feb 2012
<b>Assoc. Prof. MUDr. Zuzana Gdovinová, CSc.</b> Neurological Department of Medical Faculty of P. J. Šafárik University and Teaching Hospital, Košice	neurology	30 Nov 2010	30 June 2011	1 Feb 2012
<b>Assoc. Prof. MUDr. Pavel Maruna, CSc.</b> Institute of Pathological Physiology of the First Faculty of Medicine of Charles University	pathological physio- logy	22 Feb 2011	30 June 2011	1 Feb 2012
<b>Assoc. Prof. MUDr. Tomáš Trč, CSc.</b> Department of Orthopaedics of the Second Faculty of Medicine of Charles University and Motol Teaching Hospital	orthopaedics	25 Jan 2011	1 Dec 2011	20 June 2012
Assoc. Prof. MUDr. Jan Roth, CSc.  Neurological Department of the First Faculty of Medicine of Charles University and General Teaching Hospital	neurology	14 Dec 2010	1 Dec 2011	20 June 2012
Assoc. Prof. RNDr. Evžen Amler, CSc. Institute of Biophysics of the Second Faculty of Medicine of Charles University	medical biophysics	29 Mar 2011	26 Jan 2012	20 June 2012
Assoc. Prof. MUDr. Viktor Kožich, CSc. Institute of Inherited Metabolic Disorders of the First Faculty of Medicine of Charles University and General Teaching Hospital	medical genetics	29 Mar 2011	1 Dec 2011	20 June 2012
Assoc. Prof. MUDr. Zdeněk Fišar, CSc. Department of Psychiatry of the First Faculty of Medicine of Charles University and General Teaching Hospital	medical chemistry and biochemistry	29 Mar 2011	1 Dec 2011	20 June 2012
Assoc. Prof. MUDr. Petr Neužil, CSc. 2 <sup>nd</sup> Department of Medicine of the First Faculty of Medicine of Charles University and General Teaching Hospital; Na Homolce Hospital	internal medicine	31 May 2011	1 Mar 2012	20 June 2012
Assoc. Prof. MUDr. Petr Suchomel, Ph.D. Department of Neurosurgery of the First Faculty of Medicine of Charles University and Central Military Hospital; Department of Neurosurgery of the Neurocentre, Regional Hospital Liberec; Institute of Health Studies, Technical University, Liberec	neurosurgery	31 May 2012	1 Mar 2012	20 June 2012
<b>Assoc. Prof. MUDr. Robert Lischke, Ph.D.</b> 3 <sup>rd</sup> Surgical Department of the First Faculty of Medicine of Charles University and Motol Teaching Hospital	surgery	21 June 2011	1 Mar 2012	20 June 2012
Assoc. Prof. MUDr. Pavel Vavřík, CSc. Department of Orthopaedics of the First Faculty of Medicine of Charles University and Motol Teaching Hospital	orthopaedics	29 Nov 2011	26 Apr 2012	20 June 2012
Assoc. Prof. MUDr. Ivan Landor, CSc. Department of Orthopaedics of the First Faculty of Medicine of Charles University and Motol Teaching Hospital	orthopaedics	29 Nov 2011	26 Apr 2012	20 June 2012
Assoc. Prof. MUDr. Jindřich Fínek, Ph.D. Department of Oncology and Radiotherapy of Medical Faculty in Plzeň and Plzeň Teaching Hospital, Charles University	oncology	25 Oct 2011	29 Mar 2012	20 June 2012
Assoc. Prof. MUDr. Jarmila Procházková, CSc. Institute of Clinical and Experimental Stomatology of the First Faculty of Medicine of Charles University and General Teaching Hospital	stomatology	29 Nov 2011	4 Oct 2012	16 Nov 2012
Assoc. Prof. MUDr. David Pokorný, CSc. Department of Orthopaedics of the First Faculty of Medicine of Charles University and Motol Teaching Hospital	orthopaedics	28 Feb 2012	28 June 2012	16 Nov 2012

<b>Assoc. Prof. MUDr. Jaroslava Dušková, CSc.</b> Institute of Pathology of the First Faculty of Medicine of Charles University and General Teaching Hospital	pathology	31 Jan 2012	28 June 2012	16 Nov 2012
Assoc. Prof. MUDr. David Jahoda, CSc. Department of Orthopaedics of the First Faculty of Medicine of Charles University and Motol Teaching Hospital	orthopaedics	28 Feb 2012	28 June 2012	16 Nov 2012
Assoc. Prof. MUDr. Svatopluk Adámek, CSc.  3rd Surgical Department of the First Faculty of Medicine of Charles University and Motol Teaching Hospital	surgery	31 Jan 2012	31 May 2012	16 Nov 2012
Assoc. Prof. MUDr. Jan Klozar, CSc. Department of Otorhinolaryngology and Head and Neck Surgery of the First Faculty of Medicine of Charles University and Motol Teaching Hospital	otorhinolaryngology	28 Feb 2012	4 Oct 2012	16 Nov 2012

 $\label{thm:course} \mbox{Title of the lecture: Systemic amyloidoses: factors influencing the course of the disease and treatment}$ 

Scientific Board of Charles University on 1 Nov 2012

#### Assoc. Prof. MUDr. Jan Plzák, Ph.D.

Department of Otorhinolaryngology and Head and Neck Surgery of the First Faculty of Medicine and Motol Teaching Hospital Appointment procedure in the field of **otorhinolaryngology** Scientific Board of the First Faculty of Medicine on 27 Mar 2012 Title of the lecture: Molecular markers of pavement carcinomas of the head and neck

Scientific Board of Charles University on 29 Nov 2012

#### Assoc. Prof. MUDr. Jiří Gallo, Ph.D.

Department of Orthopaedics of Medical Faculty of Palacký University and Teaching Hospital in Olomouc

Appointment procedure in the field of **orthopadics** 

Scientific Board of the First Faculty of Medicine on 27 Mar 2012 Title of the lecture: Research into periprosthetic osteolysis: Where are we and where are we going?

Scientific Board of Charles University on 1 Nov 2012

#### Assoc. Prof. MUDr. Pavla Doležalová, CSc.

Department of Paediatrics and Adolescent Medicine of the First Faculty of Medicine and General Teaching Hospital Appointment procedure in the field of **paediatrics**Scientific Board of the First Faculty of Medicine on 24 Apr 2012 Title of the lecture: Syndromes of recurrent fever: new field of research and clinical practice in paediatric rheumatology Scientific Board of Charles University on 28 Feb 2013

#### Assoc. Prof. MUDr. Jan Marek, Ph.D.

 $2^{\rm nd}$  Medical Department of the First Faculty of Medicine and General Teaching Hospital

Great Ormond Street Hospital for Children and Senior Honorary Lecturer at Institute of Child Health, University College London Appointment procedure in the field of **internal medicine** Scientific Board of the First Faculty of Medicine on 24 Apr 2012 Title of the lecture: Twenty-five years of prenatal cardiology Scientific Board of Charles University on 13 Dec 2013

#### Assoc. Prof. MUDr. Antonín Šimůnek, CSc.

Stomatological Department of Medical Faculty of Charles University and Teaching Hospital in Hradec Králové
Appointment procedure in the field of **stomatology** 

Scientific Board of the First Faculty of Medicine on 29 May 2012

Title of the lecture: Development of stability of immediately loaded dental implants

Scientific Board of Charles University on 31 Jan 2013

#### Assoc. Prof. MUDr. Stanislav Popelka, CSc.

Department of Orthopaedics of the First Faculty of Medicine and Motol Teaching Hospital

Appointment procedure in the field of orthopadics

Scientific Board of the First Faculty of Medicine on 19 June 2012 Title of the lecture: Deformities of the big toe and metatarsals in patients with rheumatoid arthritis and the scope of surgical treatment

Scientific Board of Charles University on 31 Jan 2013

#### Assoc. Prof. MUDr. Jaromír Mysliveček, Ph.D.

Institute of Physiology of the First Faculty of Medicine
Appointment procedure in the field of medical physiology
Scientific Board of the First Faculty of Medicine on 19 June 2012
Title of the lecture: Muscarine receptors as as tool to sustain stability of physiological processes
Scientific Board of Charles University on

#### Assoc. Prof. MUDr. RNDr. Petr Maršálek, Ph.D.

Institute of Pathological Physiology of the First Faculty of Medicine Czech Technical University

Appointment procedure in the field of **medical informatics**Scientific Board of the First Faculty of Medicine on 25 Sep 2012
Title of the lecture: Processing the acoustic information in the auditory system

Scientific Board of Charles University on

#### Assoc. Prof. MUDr. Jan Malík, CSc.

 $3^{\rm rd}$  Medical Department of the First Faculty of Medicine and General Teaching Hospital

Appointment procedure in the field of internal medicine

Scientific Board of the First Faculty of Medicine on 25 Sep 2012 Title of the lecture: Dialyzing vascular shortcut: physiological and clinical importance

Scientific Board of Charles University on 28 Feb 2013

#### Assoc. Prof. MUDr. Ivo Paclt, CSc.

Department of Psychiatry of the First Faculty of Medicine and General Teaching Hospital

Appointment procedure in the field of psychiatry

Scientific Board of the First Faculty of Medicine on 27 Nov 2012 Title of the lecture: Biological bases of hyperkinetic disorder (ADHD) Scientific Board of Charles University on

#### Assoc. Prof. MUDr. Věra Adámková, CSc.

Institute of Clinical and Experimental Medicine

Faculty of Social and Health Sciences of University of South Bohemia FBMI, Czech Technical University

Department of Nephrology of the First Faculty of Medicine and General Teaching Hospital

Appointment procedure in the field of hygiene and epidemiology

Scientific Board of the First Faculty of Medicine on 27 Nov 2012 Title of the lecture: Possibilities of detection of early forms of atherosclerosis, influence of the life style – a utilizable model for epidemiological screening

Scientific Board of Charles University on

#### Assoc. Prof. MUDr. Ivan Špička, CSc.

 $1^{\rm st}$  Medical Department of the First Faculty of Medicine and General Teaching Hospital

Appointment procedure in the field of internal medicine

Scientific Board of the First Faculty of Medicine on 18 Dec 2012 Title of the lecture: Treatment of multiple myeloma – another success of haemato-oncology in the past decade Scientific Board of Charles University on

#### HABILITATION PROCEDURES TO APPOINT ASSOCIATE PROFESSORS PASSED IN THE SCIENTIFIC BOARD OF THE FIRST FACULTY OF MEDICINE IN 2012

#### MUDr. František Liška, Ph.D.

Institute of Medical Biology and Medical Genetics of the First Faculty of Medicine and General Teaching Hospital

Habilitation procedure in the field of **medical biology and genetics**Scientific Board of the First Faculty of Medicine on 31 Jan 2012
Title of the lecture: Extent of lymphadenectomy in pancreatic carcinoma

Appointed with the effect from 1 June 2012

#### MUDr. Věra Čertíková-Chábová, Ph.D.

Department of Nephrology of the First Faculty of Medicine and General Teaching Hospital

Habilitation procedure in the field of **internal medicine**Scientific Board of the First Faculty of Medicine on 31 Jan 2012
Title of the lecture: Hypertension and damage to the kidneys
Appointed with the effect from 1 July 2012

#### RNDr. PhDr. Martina Ondrušová, Ph.D.

Institute of Experimental Oncology of the Slovak Academy of Sciences, Bratislava;

Medical Faculty of Comenius University, Bratislava Habilitation procedure in the field of **hygiene and epidemiology** 

Scientific Board of the First Faculty of Medicine on 28 Feb 2012 Title of the lecture: Do we know the cause of the world's highest incidence of malignant kidney tumours in the Czech Republic and the differences in their development as compared to the Slovak Republic? Appointed with the effect from 1 June 2012

#### Assoc. Prof. MUDr. Jiří Kofránek, CSc.

Institute of Pathological Physiology of the First Faculty of Medicine Habilitation procedure in the field of **pathological physiology** Scientific Board of the First Faculty of Medicine on 28 Feb 2012 Title of the lecture: Integrated models of physiologic systems *By decision of the Scientific Board of Charles University, the procedure was suspended on 1 Nov 2012* 

#### Ing. Tomáš Navrátil, Ph.D.

Institute of Medical Biochemistry and Laboratory Medicine of the First Faculty of Medicine

Habilitation procedure in the field of **medical chemistry and biochemistry** 

Scientific Board of the First Faculty of Medicine on 27 Mar 2012 Title of the lecture: Study of metabolic processes in the human organism that result in formation of thiodiglycolic acid Appointed with the effect from 1 Nov 2012

#### MUDr. Pavel Dřevínek, Ph.D.

Department of Paediatrics of the Second Medical Faculty of Charles University and Motol Teaching Hospital

Habilitation procedure in the field of medical microbiology

Scientific Board of the First Faculty of Medicine on 24 Apr 2012 Title of the lecture: Bacteria of the *Burkholderia cepacia* complex: epidemiology and pathogenesis of infection in cystic fibrosis sufferers

Appointed with the effect from 1 Nov 2012

#### MUDr. Pavel Drastich, Ph.D.

Department of Hepatogastroenterology of the Institute of Clinical and Experimental Medicine

4<sup>th</sup> Medical Department of the First Faculty of Medicine and General Teaching Hospital

Habilitation procedure in the field of internal medicine

Scientific Board of the First Faculty of Medicine on 24 Apr 2012 Title of the lecture: Bleeding from oesophageal varices: prevention and treatment

Appointed with the effect from 1 Nov 2012

#### MUDr. Michal Zikán, Ph.D.

Department of Gynaecology and Obstetrics of the First Faculty of Medicine and General Teaching Hospital

Habilitation procedure in the field of **gynaecology and obstetrics** Scientific Board of the First Faculty of Medicine on 24 Apr 2012 Title of the lecture: Syndrome of hereditary breast and ovary carcinoma

Appointed with the effect from 1 Nov 2012

#### MUDr. Tomáš Büchler, Ph.D.

Department of Oncology of the First Faculty of Medicine and Thomayer Hospital

Habilitation procedure in the field of oncology

Scientific Board of the First Faculty of Medicine on 29 May 2012 Title of the lecture: Clinical use of angiogenesis inhibitors in treatment of solid and haematological malignancies Appointed with the effect from 1 Jan 2013

#### MUDr. Jan Jiskra, Ph.D.

 $3^{\rm rd}$  Medical Department of the First Faculty of Medicine and General Teaching Hospital

Habilitation procedure in the field of **internal medicine**Scientific Board of the First Faculty of Medicine on 19 June 2012
Title of the lecture: Subclinical thyreopathies in pregnancy
Appointed with the effect from 1 Nov 2012

#### MUDr. Martin Oliverius, Ph.D.

Department of Transplantation Surgery of the Institute of Clinical and Experimental Medicine

 $1^{\rm st}$  Surgical Department of the First Faculty of Medicine and General Teaching Hospital

Habilitation procedure in the field of surgery

Scientific Board of the First Faculty of Medicine on 19 June 2012 Title of the lecture: Transplantation of the small intestine Appointed with the effect from 1 Nov 2012

#### MUDr. Jan Martínek, Ph.D.

Medical Department of the First Faculty of Medicine and Central Military Hospital

Habilitation procedure in the field of internal medicine

Scientific Board of the First Faculty of Medicine on 19 June 2012 Title of the lecture: Gastroesophageal reflux disease, proton pump inhibitors and *H. pylori* – their interactions

Appointed with the effect from 1 Jan 2013

Associate Professors appointed in 2012

Associate Professors appointed in 2012				
Name, establishment	Field	Title of the thesis	Defended at Scientific Board of the Faculty	Appointed with the effect from
<b>MUDr. Petr Valášek, Ph.D.</b> Institute of Anatomy of the First Faculty of Medicine; School of Biological Sciences, University of Reading, UK	anatomy	Development of girdles of extremities	31 May 2011	1 Jan 2012
MUDr. Jean-Claude Mukoncole Lubanda, Ph.D. 2 <sup>nd</sup> Medical Department of the First Faculty of Medicine and General Teaching Hospital	internal medicine	Selected aspects of diagnosis and treatment of Fabry disease sufferers in clinical practice	13 Dec 2011	1 July 2012
MUDr. Michal Vrablík, Ph.D.  3rd Medical Department of the First Faculty of Medicine and General Teaching Hospital	internal medicine	Genetic factors in diagnosis and treatment of primary dyslipidaemias	13 Dec 2011	1 June 2012
MUDr. František Liška, Ph.D. Institute of Biology and Medical Genetics of the First Faculty of Medicine and General Teaching Hospital	medical biology	Malformation mutations in Norwegi- an rats – from identification of genes to molecular function	31 Jan 2012	1 June 2012
<b>MUDr. Věra Čertíková Chábová, Ph.D.</b> Department of Nephrology of the First Faculty of Medicine and General Teaching Hospital	internal medicine	Hypertensive nephropathy	31 Jan 2012	1 July 2012
MUDr. Zdeněk Beneš, CSc. 2 <sup>nd</sup> Medical Department of Thomayer Hospital, Prague	internal medicine	Use and inportance of endoscopic microscopy in investigation of the digestive tract	13 Dec 2011	1 July 2012
RNDr. PhDr. Martina Ondrušová, Ph.D. Institute of Experimental Oncology of Slovak Academy of Sciences, Bratislava; Medical Faculty of Comenius University, Bratislava	hygiene and epi- demiology	Comparison of development in incidence of selected malignant tumours in the Czech Republic and the Slovak Republic	28 Feb 2012	1 June 2012
MUDr. Pavel Dřevínek, Ph.D. Department of Paediatrics of the Second Medical Faculty of Charles University and Motol Teaching Hospital	medical microbiology	Bacteria of the <i>Burkholderia cepacia</i> complex: epidemiology and pathogenesis of infection in cystic fibrosis sufferers	24 Apr 2012	1 Nov 2012
MUDr. Pavel Drastich, Ph.D.  Department of Hepatogastroenterology of the Institute of Clinical and Experimental Medicine; 4th Medical Department of the First Faculty of Medicine and General Teaching Hospital	internal medicine	Bleeding from oesophageal varices: prevention and treatment	24 Apr 2012	1 Nov 2012
<b>MUDr. Martin Oliverius, Ph.D.</b> Department of Transplantation Surgery of the Institute of Clinical and Experimental Medicine; 1st Surgical Department of of the First Faculty of Medicine and General Teaching Hospital	surgery	Transplantation of the small intestine	19 June 2012	1 Nov 2012
Ing. Tomáš Navrátil, Ph.D. Institute of Medical Biochemistry and Laboratory Medicine of the First Faculty of Medicine; J. Heyrovský Institute of Physical Chemistry of Academy of Sciences of the Czech Republic	medical chemistry and biochemistry	Study of metabolic processes in the human organism that result in formation of thiodiglycolic acid	27 Mar 2012	1 Nov 2012
<b>MUDr. Michal Zikán, Ph.D.</b> Department of Gynaecology and Obstetrics of the First Faculty of Medicine and General Teaching Hospital	gynaecology and obstetrics	Syndrome of hereditary breast and ovary carcinoma	24 Apr 2012	1 Nov 2012
MUDr. Jan Jiskra, Ph.D.  3rd Medical Department of the First Faculty of Medicine and General Teaching Hospital	internal medicine	Thyroid gland, autoimmunity and female reproductive system	19 June 2012	1 Nov 2012

#### JUDr. Tomáš Doležal, Ph.D.

Institute of Social Medicine and Medical Law of the First Faculty of Medicine

Institute of State and Law of the Academy of Sciences of the Czech Republic

Habilitation procedure in the field of **history of medicine**Scientific Board of the First Faculty of Medicine on 30 Oct 2012
Title of the lecture: The nature of legal regulation of the doctor-patient relation

#### MUDr. Jiří Sláma, Ph.D.

Department of Gynaecology and Obstetrics of the First Faculty of Medicine and General Teaching Hospital

Habilitation procedure in the field of **gynaecology and obstetrics** Scientific Board of the First Faculty of Medicine on 30 Oct 2012 Title of the lecture: New possibilities of detection of metastatic lesions of lymphatic nodes in patients with cervical carcinoma *Appointed with the effect from 1 Feb 2013* 

Survey of specialties to perform habilitation procedures and procedures for appointment to professor posts at the First Faculty of Medicine of Charles University and validity of their accreditations

Specialty:	Right to perform habilitation procedures:	Right to perform procedures to appoint professors:
Anatomy, histology and embryology	until 1 Nov 2019	until 1 Nov 2019
Anaesthesiology and resuscitation	until 31 May 2018	-
History of medicine	until 31 July 2014	until 31 July 2014
Dermatovenereology	until 31 Jan 2020	until 31 Jan 2020
Gynaecology and obstetrics	until 18 Nov 2015	until 18 Nov 2015
Hygiene and epidemiology	until 1 Nov 2019	until 1 Nov 2019
Surgery	until 18 Nov 2015	until 18 Nov 2015
Infectious diseases	until 31 Dec 2015	until 31 Dec 2015
Cardiosurgery	until 31 May 2014	-
Clinical biochemistry	until 1 Nov 2019	until 1 Nov 2019
Medical biophysics	until 18 Nov 2015	until 18 Nov 2015
Medical biology and genetics	until 1 Nov 2019	until 1 Nov 2019
Medical chemistry and biochemistry	until 18 Nov 2015	until 18 Nov 2015
Medical pharmacology	until 1 Nov 2019	until 1 Nov 2019
Medical physiology	until 18 Nov 2015	until 18 Nov 2015
Medical immunology	until 1 Nov 2019	until 1 Nov 2019
Medical informatics	until 1 Nov 2019	until 1 Nov 2019
Medical microbiology	until 1 Nov 2019	until 1 Nov 2019
Medical psychology	until 1 Nov 2019	until 1 Nov 2019
Neurosurgery	until 30 Nov 2019	until 30 Nov 2019
Neurology	until 18 Nov 2015	until 18 Nov 2015
Ophthalmology	until 18 Nov 2015	until 18 Nov 2015
Oncology	until 1 Nov 2019	until 1 Nov 2019
Orthopadics	until 18 Nov 2015	until 18 Nov 2015
Otorhinolaryngology	until 1 Nov 2019	until 1 Nov 2019
Pathological physiology	until 1 Nov 2019	until 1 Nov 2019
Pathology	until 31 Jan 2020	until 31 Jan 2016
Paediatrics	until 1 Nov 2019	until 1 Nov 2019
Occupational medicine	until 31 Dec 2015	until 31 Dec 2015
Psychiatry	until 1 Nov 2019	until 1 Nov 2019
Radiology	until 18 Nov 2015	until 18 Nov 2015
Rehabilitation medicine	until 31 May 2018	-
Sexology	until 31 Jan 2020	until 31 Jan 2016
Forensic medicine	until 1 Nov 2019	until 1 Nov 2019
Stomatology	until 31 Jan 2020	until 31 Jan 2016
Urology	until 31 Dec 2015	until 31 Dec 2015
Internal medicine	until 18 Nov 2015	until 18 Nov 2015

#### MUDr. Martin Andres, Ph.D.

Department of Psychiatry of the First Faculty of Medicine and General Teaching Hospital

Habilitation procedure in the field of psychiatry

Scientific Board of the First Faculty of Medicine on 27 Nov 2012 Title of the lecture: Significance of depression disorders in recent medicine and society


#### MUDr. Rudolf Ganger, Ph.D.

Department of Orthopadics of the First Faculty of Medicine and Bulovka Hospital

Ortopädisches Spital Speising GmbH, Vienna, Austria Habilitation procedure in the field of **orthopadics** 

Scientific Board of the First Faculty of Medicine on 18 Dec 2012 Title of the lecture: Treatment of Leg Length Difference and Axial Deformity at the Lower Extremity using External Fixation

# EDUCATION



EDUCATION 30

#### **EDUCATION**

#### **Branches of studies**

At the time, the scope of university education provided at the First Faculty of Medicine includes the following:

- Master degree programmes of general medicine and dentistry,
- Bachelor degree programmes of specialization in health care (addictology, occupational therapy, physiotherapy, nutritional therapy) and nursing science (general nursing),
- follow-up Master degree programmes of specialization in health care (addictology, and nursing in anaesthesiology, resuscitation and intensive care).

The programmes of general nursing and addictology can be studied in the combined form of studies too. In the fields of general medicine and dentistry, the tuition is performed in English language as well. This is provided for self-paying international students.

The Faculty plays a distinctive role in post-graduate certification training as well as in supervising Ph.D. doctoral studies in co-operation with the other faculties of Charles University and the Academy of Sciences of the Czech Republic as well as with educational institutions of the Ministry of Health, and takes an extensive part at professional (pre-certification) training. The First Faculty of Medicine ranks among the founders of the Third-Age


University; these studies here have been in course since 1987 without interruption.

The Faculty also assists some other faculties in education of their students and provides them with integral training in the form of courses in some subjects, including examination.

#### Organization of studies

The First Faculty of Medicine has met all aspects of the recommendation by the Commission of the European Union and its Commission for Medical Education. The study is divided into one-year sections, and for evaluation of the progress the system of credit points (European Credit Transfer System, ECTS) has been introduced. The studies are subject to certain internal regulations, such as the Rules for Organization of Studies at the First Faculty of Medicine and the Studies and Examination Regulations of Charles University.

Apart from compulsory subjects and compulsory-elective subjects that make up the core of the given field, student are supposed to gain a certain number of credit points through passing in facultative subjects. These subjects, as offered by the Faculty, are about 265 in number in Czech language and more than 60 in English.



Assoc. Prof. MUDr. Martin Vokurka, CSc. Vice-Dean for Theoretical and Pre-Clinical Education

EDUCATION 31

Survey of the number of applicants and their results

Academic year	Branch	Number of applicants	Number of applicants examined	Enrolled out of the admitted	Limit for admission (points)	Maximum score (in theory)	Limit rate in the test	Number of appeals	Appeals out of those examined (per cent)	Appeals out of those not admitted (per cent)
2005-2006	General medicine	2,016	1,449	484	180	300	60%	148	10.21%	15.34%
	Dentistry	513	420	42	247	300	82.33%	76	18.10%	20.10%
	total	2,529	1,869	526				224	12%	16.70%
2006-2007	General medicine	2,575	1,506	530	172	300	57.33%	175	11.62%	17.93%
	Dentistry	840	580	61	236	300	78.66%	79	13.62%	15.22%
	total	3,415	2,086	591				254	12.18%	17.00%
2007-2008	General medicine	2,509	1,820	426	178	297	59.93%	143	7.86%	16.73%
	Dentistry	821	645	53	240	297	80.80%	57	12.25%	10.32%
	total	3,330	2,465	479				200	8.11%	18.90%
2008-2009	General medicine	2,298	1,664	491	125	240	52.08%	156	9.38%	11.24%
	Dentistry	871	711	69	187	240	77.92%	80	11.25%	10.18%
	total	3,169	2,375	560				236	9.94%	10.86%
2009–2010	General medicine	2,333	1,613	530	159	300	53%	115	7.13%	18.58%
	Dentistry	871	686	83	226	300	75.33%	65	9.48%	10.78%
	total	3,204	2,299	613				180	7.83%	14.73%
2010-2011	General medicine	2,447	1,646	539	151	300	50.33%	139	8.44%	23.64%
	Dentistry	987	742	78	230	300	76.66%	62	8.36%	9.60%
	total	3,434	2,388	617				201	8.42%	16.30%
2011–2012	General medicine	2,694	1,841	649	151	300	50.33%	166	9.02%	22.72%
	Dentistry	1,124	893	72	253	300	84.33%	62	6.94%	7.55%
	total	3,818	2,734	721				228	8.34%	14.95%
2012-2013	General medicine	3,145	2,403	488	183	300	61%	131	5.45 %	6.84%
	Dentistry	1,312	1,013	79	268	300	89.30 %	69	6.81%	7.36%
	total	4,457	3,416	567				200	5.85 %	7.02%

A good deal of the agenda concerning the studies is done in the electronic form through the Student Information System (SIS) of Charles University, which serves both the students and teachers. Since the academic year 2011-2012, the electronic schedule of tuition has been available in the system. To settle their agenda, the students can come to the Department of Students' Affairs, as well.

## Entrance procedures, preparation and co-operation with prospective students

New students were admitted to the programmes of General medicine and Dental medicine according to the scores of written tests in physics, chemistry and biology. Some of the students were admitted to the programmes of General Medicine and Dental Medicine on the basis of excellent study results of their secondary education. The entrance tests took place on 18th June 2012.

Entrance procedures to Bachelor degree programmes and follow-up Master programmes were conducted in a similar way, but in some of these programmes, apart from the scores of the tests (physics, chemistry, biology), also the previous experience of the field was taken into consideration, or another test was done to evaluate special knowledge of the field and – for the programme of Addictology – personal motivation and psychological competences were assessed in an interview as well.

Prior to the entrance procedure, the whole set of test questions is published, and this set serves as the source for random choice by a computer to compile the actual tests. The scoring was done anonymously by a computer. The list stating the sequence of applicants according to the scores was done by a computer and it

was announced on the website of the First Faculty of Medicine as early as on the following day after the testing.

For those wishing to apply for studies, the Faculty has been providing preparatory classes in those subjects that are included in the entrance examination tests; in one of the courses the basic Latin was taught as well.

The Faculty tries to offer as much information as possible to the prospective applicants. On Saturday 7th January 2012, the traditional Open Day took place at the Faculty, which also took part in the University's events and presented its study programmes at the Gaudeamus education fair. Traditionally, the Faculty also provided the lectures for students of secondary schools and professional workshops for their teachers. The lectures for students included topics such as mental disorders in the society (Prof. Raboch), stem cells (Mr. Krejčí), history of alcoholism (Dr. Popov) and immunity system (Dr. Čechová).

#### Education in general medicine

The biggest study programme at the Faculty is the study of General medicine, which takes six years. The first three years are mainly devoted to theoretical and pre-clinical subjects. The following three years are devoted to the clinical part of the studies and are organized in the form of the "block system", with the aim to create some integral, self-contained parts even within particular subjects.

#### Theoretical and pre-clinical studies

Theoretical and pre-clinical studies, in the form of lectures, practicals, seminars, and dissections, take the first three years of the



Prof. MUDr. Jana Dušková, DrSc. Vice-Dean for Dentistry

study programme. Students learn about basic medical terminology, composition of the human body (anatomy, histology) and its function (physiology), biophysical, biochemical and biological processes at the body, cell as well as sub-cellular level. They learn about the essentials of first aid and nursing, and after the second year take a summer clinical placement focused on basic patient care. The study also includes medical information science and a foreign language. In the third year the students obtain the basic knowledge about the origin and development of morbid processes (pathology, pathophysiology, pathobiochemistry, microbiology, introduction to immunology) as well as about the basics of clinical studies (medical and surgical propaedeutics, elementary stage in pharmacology).

Particular units of the Faculty significantly developed their teaching, providing new study materials, e-learning tools and upgrading.

Institute of Anatomy: Texts of lectures available on the internet at www.anatonomina.org. were extended. The textbook R. Lüllmann-Rauch: *Histologie* [Histology] was translated from German, with Prof. Miloš Grim, DrSc. and Assoc. Prof. Ondřej Naňka as editors. On the other hand, the textbook M. Grim, R. Druga et al.: *Anatomie krajin těla* [Anatomy of body regions] was translated to English under supervision of Prof. David Sedmera.

**Institute of Pharmacology:** Upgrading of lectures and seminars for Master degree programmes was done. For selected specialized lectures in pharmacology, some specialists of the 3<sup>rd</sup> Medical Department, Department of Anaesthesiology, Resuscitation and Intensive Care and the pharmacy of the General Teaching Hospital were engaged as well. For all students of General medicine, regular excursions to the pharmacy of the General Teaching Hospital are organized. Updating of e-learning programmes for "bachelor" students was done at the educational portal of the First Faculty of Medicine.

**Institute of Biophysics and Informatics**: Active participation of BioStat in e-learning to upgrade the tutition in biophysics (RNDr. Běláček) developed furter. New tasks were included, such as establishment of BMI and optimal energy consupmtion CAL, establishment of body surface measure (using the scales purchased from Fund of Development of Schools of Higher Education). Manuals to the said tasks were created, now available in both Czech and English on the website of the Institute. To further develop the e-learning form of tuition for programmes of General medicine, Dental medicine and bachelor fields, a Catologue of methods in biophysics was placed on the Wikiskripta/Wikilectures (Dr. Kymplová). A test in basics of physics was created and also tried at the Third Faculty of Medicine, and some other faculties are going to participate as well. The Institute co-operated in the project of creation of test questions for a new portal. This project is led by RNDr. Kvašňák of the Third Faculty of Medicine, and most medical schools took part; the portal was opened in November 2012 and includes ca 3,000 questions to test the students in biophysics. Mr. Hána a Prof. Beneš presented two congress lectures for university students under the project "21st century co-operation". Lectures on the technology of artificial kidneys were given by Assoc. Prof. Lopot for students of the Czech Technical University (faculties of electrical engineering and bioengineering)

**Institute of Biochemistry and Experimental Oncology**: The Institute also engaged in tuition of specialization trainig (lectures in clinical oncology – Assoc. Prof. Kleibl and Assoc. Prof. Pohlreich).

Institute of Biology and Medical Genetics: The staff took an active part in modernization of tuition not only within the Institute but also in co-operation within the whole Faculty. New exhibits were scanned for students to practise through virtual microscopy in practical classes as well as on-line. Some other tasks for practical classes were updated, and now the students

Number of undergraduate students – by 31st October 2012 Students – Czech nationals

Branch	1st year	2 <sup>nd</sup> year	3 <sup>rd</sup> year	4 <sup>th</sup> year	5 <sup>th</sup> year	6 <sup>th</sup> year	total
General medicine	509	367	259	216	228	201	1,780
Dentistry	73	74	76	75	60		358
Nursing – full-time	19	9	18				46
Nursing – combined	52	31	48				131
Addictology – full-time	40	14	21				75
Addictology – combined	37	38	32				107
Occupational therapy	27	12	15				54
Physiotherapy	30	17	32				79
Nutritional therapy – full-time	29	13	17				59
Nutritional therapy – combined	44						44
Medical technology			1				1
Master – Nursing in anaesthesiology, resuscitation and intensive care	27	33					60
Master – Medical technology & informatics			1				1
Master – Addictology – full-time	22	35					57
Master – Addictology – combined	19						19
Total	928	643	520	291	288	201	2,871

International students (incl. paying students)

Branch	1 <sup>st</sup> year	2 <sup>nd</sup> year	3 <sup>rd</sup> year	4 <sup>th</sup> year	5 <sup>th</sup> year	6 <sup>th</sup> year	total
General medicine (+paying students)	195 (188)	117 (83)	72 (87)	52 (87)	76 (83)	76 (78)	588 (606)
Dentistry (+paying students)	18 (31)	9 (22)	9 (18)	6 (26)	13 (13)		55 (110)
Addictology – full-time	-	-	3				3
Addictology – combined	3	2	2				7
Occupational therapy	-	-	-				-
Physiotherapy	3	-	2				5
Nursing / General nursing – full-time	4	-	1				5
Nursing / General nursing – combined	3	3	2				8
Nutritional therapy – full-time	-	-	-				-
Nutritional therapy – combined	1	-	-				1
Master – Nursing in anaesthesiology, resuscitation and intensive care	5	-					5
Master – Addictology – full-time	2	1					3
Master – Addictology – combined	-	-					-
Total (+paying students total)	234 (219)	132 (105)	91 (105)	58 (113)	89 (96)	76 (78)	680 (716)

Number of students enrolled for the first year of studies (out of the above)

Branch	Czech	International
General medicine	361	139
Dentistry	68	14
General nursing – full-time	15	2
General nursing – combined	44	3
Addictology – full-time	24	-
Addictology – combined	32	2
Occupational therapy	23	-
Physiotherapy	26	3
Nutritional therapy – full-time	29	-
Nutritional therapy – combined	44	1
Master – Nursing in anaesthesiology, resuscitation and intensive care	25	5
Master – Addictology – full-time	18	-
Master – Addictology – combined	17	2
Total	726	171

can solve them using special on-line tools and data bases. Electronic teaching materials were updated and articles on genetic topics were adjusted on the Wikiskripta/Wikilectures. MUDr. Antonín Šípek Jr. took active part in the MEFANET e-learning conference, where he presented the possibility of creation of interactive case studies in electronic setting. The Institute staff are also engaged in introducing and testing the special programme ROGO, which shortly should be used for electronic testing of students within the First Faculty of Medicine.

Institute for History of Medicine and Foreign Languages: To promote electronic forms of tuition, new on-line courses in the MOODLE system were created for language training in English and German for students in the combined form of studies (Dr. Šárka Blažková Sršňová, Ms. Helena Šubrtová). In the recording studio of the First Faculty of Medicine (T. Herrmann), new audio records for the textbook *English for Medical Students. Third Edition* (Weberová, B. et al.) were made by native speakers (Ruth Re, Callie Renner and the new lecturer of the Institute, Zachary H. K. Kendall). The audios are available for students both in the classes and on-line for autonomous training, and they can be

Prof. PhDr. Michal Miovský, Ph.D. Vice-Dean for Non-Medical Study Programmes

used freely, which may boost the quality of learning the foreign medical language. The 2<sup>nd</sup> volume of the textbook *English for nursing* (Cita, S.), designed for bachelor degree programmes, was published. The new textbook for English parallel classes Karel Černý, *Guide to Medical Terminology* was finished and reviewed successfully. In the academic year 2012-2013, a new optional subject for bachelor degree programmes was launched – English for therapies (Dr. S. Cita).

**Institute of Histology and Embryology**: A data base of virtual histological exhibits was displayed on the internet.

Institute of Immunology and Microbiology: A new textbook Pharma Reports: Klinicky významné bakterie. [Clinically important bacteria] was published, translated by J. Julák. Using the IRP 12 programme, innovation of tuition was performed for the subject Microbiology, support for the doctoral programme of Microbiology and arrangements for the programme of life-long education. This was done with the aim to improve the students' training in terms of deepening their knowledge in the sphere of interpretation of laboratory results of both diagnostic and research nature, utilising technologies that enable to gain sufficiently accurate re-

sults, as well as making the tuition in microbiology more attractive and securing its quality so that it will meet modern requirements.

Institute of Clinical Biochemistry and Laboratory Medicine: The teachers of the Institute carried on working at the project "Clinical biochemistry - innovated interactive education through e-learning" (project number C. Z. 1.07/2.2.00/ 15.0048, registered at Ministry of Education, Youth and Sport and supported from a grant of the European Social Fund in the Czech Republic - ESF-EU). Texts for particular chapters of the interactive textbook for medical students "E-clinical biochemistry" (http://elius.lfp.cuni.cz/ebio) were finished. Further, the educators compiled presentations for training in Clinical biochemistry and supplied them with sound tracks. Since the academic year 2012-2013, a new type of tuition for medical students in the 6th year has been introduced, which includes presentation of case studies in the subject Clinical biochemistry. Subsequent to the transfer of postgraduate specialization training to medical faculties, special acredited courses of Clinical biochemistry for pre-attestation training continue. In these courses, lecturers from other medical faculties are engaged as well. In 2012, thirteen educational videos were created in co-operation with the Audio-Video Centre of the Institute of Scientific Information of the First Faculty of Medicine. A new programme was launched the series of 12 lectures in the optional subject Neurobiology of behavioural disturbances. In co-operation with the Medical Faculty in Plzeň, e-learning for Clinical biochemistry is being prepared, by Dr. Šebesta and Dr. Trnková as supervisors for the First Faculty of Medicine. The Central Haematological Laboratories and the Thrombotic Centre of the General Number of students (by 31st October of the respective year)

Number of students: Czech / international (incl. paying students)	2005	2006	2007	2008	2009	2010	2011	2012
General medicine	1,558/916 (242)	1,479/1,016 (267)	1,615/1,037 (331)	1,447/1,051 (352)	1,641/1,001 (433)	1,661/1,156 (550)	1,877/1,268 (613)	1,780/1,194 (606)
Stomatology / Dentistry	243/43 (11)	192/106 (29)	259/81 (46)	260/35 (57)	297/112 (74)	293/127 (90)	334/145 (98)	358/165 (110)
General nursing – full-time	66/2	65	73/2	67/2	58/8	53/9	53/8	46/5
General nursing – combined	109/21	125/23	92/15	62/15	82/3	119/5	138/9	131/8
Addictology – full-time	-	37/1	68/0	82/0	89/1	88/3	81/7	75/3
Addictology – combined	-	-	-	-	42/3	112/9	119/4	107/7
Occupational therapy	91/3	87/5	92/6	64/6	74/3	58/4	53/2	54/-
Physiotherapy	77/6	114/17	110/26	91/26	88/23	81/25	79/8	79/5
Nutritional therapy — full-time	-	-	-	-	18	44/8	54	59/-
Nutritional therapy — combined								44/1
Medical technology	61/3	60/7	56/12	46/12	47/3	18/1	9/2	1/-
Master — Nursing in anaesthesiology, resuscitation and intensive care	-	-	-	-	59/9	39	9/3 32	60/5
Health teaching for secondary schools	69	92/1	58/1	11/1	2	-	-	-
Master – Medical technology & informatics	40/1	28/1	46/0	48/0	52/5	40/0	16/2	1/-
Master – Addictology – full-time						27/0	54/1	57/3
Master – Addictology – combined								19/-

Teaching Hospital provided tuition for first year students in the follow-up Master degree programme of Nursing in anaesthesiology, resuscitation and intensive care (subject Haematology), for second year students in the follow-up Master degree programme of Nursing in anaesthesiology, resuscitation and intensive care (subject Disorders of haemostasis and basic transfusion medicine), and laboratory practice for fifth year students of Medicine. Further, seven professional seminars were organized. In 2012, the teachers at the Institute regularly updated the practicals and manuals, which are available at the portal Practical classes in biochemistry on Wikiskripta/Wikilectures.

**Institute of Pathological Physiology**: The third edition of the textbook *Patofyziologie pro nelékaře* [Pathophysiology for non-medical health professionals] was published. Co-operation developed with some clinical departments, particularly the 2<sup>nd</sup> Medical Department and the Department of Nephrology), to prepare lectures and some case seminars.

**Institute of Pathology**: Research into the project Creation of e-learning study programmes for theoretical subjects in health care (supervised by Prof. Dušková for the field of pathology in the European Social Fund, Operational Programme Prague – Adaptability).

Institute of Theory and Practice of Nursing: The training model SimMan, which enables creation of scenarios of various clinical situations, training of teamwork, and the motion unit for the model Nursing Anne were procured. Innovation of tuition for the English parallel in the subjects First Aid and Patient Care, utilizing e-learning, was done, and creation of teaching aids, such as the video on injecting techniques.

#### **Clinical training**

Although the academic year 2011–2012 at the First Faculty of Medicine was marked with the change at the post of the dean, the clinical training continued as usual at a high rate and with high demands on students as well as teachers. In clinical placements, the emphasis was on the adequate proportion of seminars and practical bedside training. Supervising teachers were also encouraged to take more care observing the students' Lists of clinical skills ("Logbooks") to check on the study obligations fulfilled.

There was discussion concerning organization of Final State Examinations and other exams, which resulted in a proposal to change the *Rules for Organization of Studies at the First Faculty of Medicine* to prevent students from irresponsible actions such as repeated registrations (and cancellations) for exams or failures to turn up for the exam.

In December 2012, new premises for the clinical Department of Anaesthesiology, Resuscitation and Intensive Care were opened in the area of the General Teaching Hospital, which enable a modern setting for teaching theoretical subjects as well as for experience medicine. At the Department, four theoretical subjects are taught: Street emergency medicine, Hospital emergency medicine, Basics of anaesthesia and Practical skills in perioperative medicine (the latter two in English). E-learning is available in the Czech version at the website http://portal.lf1.cuni.cz, and some other lectures are at www. karim-vfn.cz in the section Education.

Tuition at the Institute of General Medicine reflected some changes that had resulted from the previous development projects; these should make the tuition more attractive and efficient, contributing above all to its interactivity and practical bias. Several new promising tutors were found to provide tuition in clinical placements in both Czech an English. Audiovisual aids were made in a development project for the purposes of presentation of the Institute of General Medicine and the tuition. A course on Utilization of CRP method in clinical practice, which is a prerequisite for obtaining a code, was transferred to the e-learning form and now is available at the platform www.euni.cz (secured by a contract with the First Faculty of Medicine). The Head of the Institute is the main author of the international e-learning lecture *Irritable bowel syndrome*, which is available at the educational server of the European Federation of Gastroenterology (www.eug.org).

Teachers of the Department of Gynaecology and Obstetrics published the educational DVD *Guide to disease: Most common gynaecologic malignancies* at Dialog Jessenius. In January 2012, the Institute of Medical Biochemistry and Laboratory Medicine was created through the merger of the Institute of Clinical Biochemistry and the Institute of Clinical Biochemistry and Laboratory Medicine. The Department of Phoniatrics further developed

Number of students in Bachelor and follow-up Master degree programmes in the academic year 2011–2012

Bachelor programmes	Number of students
General Nursing – full-time	61
General Nursing – combined	147
Occupational therapy	55
Physiotherapy	87
Medical technology	11
Addictology – full-time	88
Addictology – combined	123
Nutritional Therapy	54
Bachelor programmes – total	626
Follow-up Master programmes	
Medical technology and informatics	18
Addictology – full-time	55
Intensive care	12
Nursing in anaesthesiology, resuscitation and intensive care	32
Master programmes – total	117
Non-medical programmes – total	743

Graduates in Bachelor degree programmes in 2011-2012

Field of studies	Number of graduates
Addictology – full-time	20
Addictology – combined	14
Occupational therapy	14
Physiotherapy	20
Nutritional therapy	16
Nursing – full-time	12
Nursing – combined	26
Medical technology	8
total	130

Graduates in the follow-up Master degree programmes in 2011–2012

Field of studies	Number of graduates
Medical technology and informatics	8
Intensive care	5
Addictology – full-time	10
total	23

the subject Disorders of communication and issued the textbook *Foniatrie* [Phoniatrics] and – in co-operation with the Faculty of Electrical Engineering of the Czech Technical University – prepared the e-learning application *Atlas onemocnění hlasu a řeči* [Atlas of voice and speech disorders].

At the Medical Department of the First Faculty of Medicine and Central Military Hospital, training in gastroenterology is provided for the 5<sup>th</sup> year medical students, and the training cycles were implemented for 300 5<sup>th</sup> year students, including those in English parallel classes. In 2012, the Central Military Hospital gained the status of a Teaching Hospital. The Department of Opthalmology of the Central Military Hospital obtained a new teaching aid – Hertel's exophthalmometer.

The Department of Oncology of the First Faculty of Medicine and Thomayer Hospital participated in creation of an e-learning programme for oncology (http://www.onkokurz.cz). The Department of Geriatrics widened the scope of health care professions

that involve Geriatrics as a core subject in their curricula, and students in English parallel classes learn about materials of the American Geriatric Society (AGS), Geriatrics Evaluation and Management, and the practical training now includes demonstration of rehabilitation with in-patients. A new e-learning programme in English was created, called Management of dysphagia in advanced dementia.

During the outbreak of the methanol poisoning "epidemics", the Toxicological Information Centre of the Department of Occupational Medicine performed a number of activities, which included consulting for physicians and health staff in case of suspected poisoning and also a Ministry of Health free phone number to inform people, methodological activities and procuring as well as distribution of Fomepizol, the antidote. Then a project of research into consequences of methanol poisoning in the survivors was started. At the Department of Urology, renovation of the lecture hall was done.

#### Studies of dentistry

Like in the years before, the interest to enter the studies was enormous; for years the relative number of applicants for these studies has been the highest of all the programmes and branches provided at the First Faculty of Medicine. With 1,124 applications mailed in, admitted to study were 97 most successful applicants and another 20 enrolled for the studies in English.

Tuition of pre-clinical dental disciplines takes place in simulator classrooms and clinical teaching in the rooms at the premises of the Department of Stomatology, both at 32 Kateřinská and in the buildings of the General Teaching Hospital.

At the beginning of the academic year 2012–2013, training of  $5^{\text{th}}$  year students of Dentistry was restructured in order to provide best conditions for mastering clinical skills that will enable that the graduates have full professional competencies covering the primary preventive as well as curative dental care. However, part of tuition of particular stomatological disciplines is still performed at special units, such as children's dental care and orthodontics, and so is tuition in dental surgery, facial and mandibular surgery, which takes place at the Department of Oral, Mandibular and Facial Surgery.

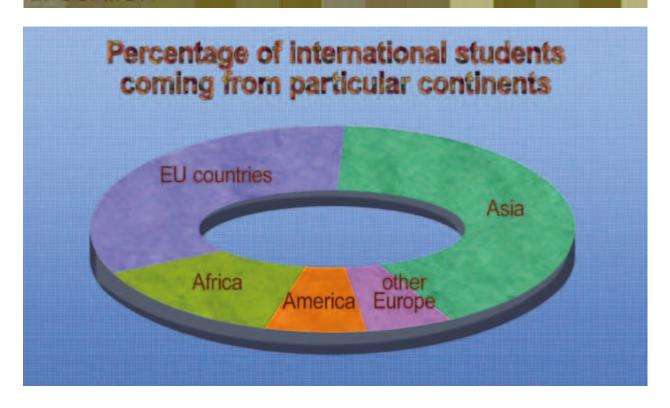
The new form of pre-exam training before the Final State Examination makes the teachers work at full stretch but also requires more intensive involvement of the students, co-operation in running the training theatres and an active approach in recruiting suitable patients willing to be a subject in professional training.

Tuition in theoretical subjects as well as in those of general medical nature was implemented to the same extent as in the past years.

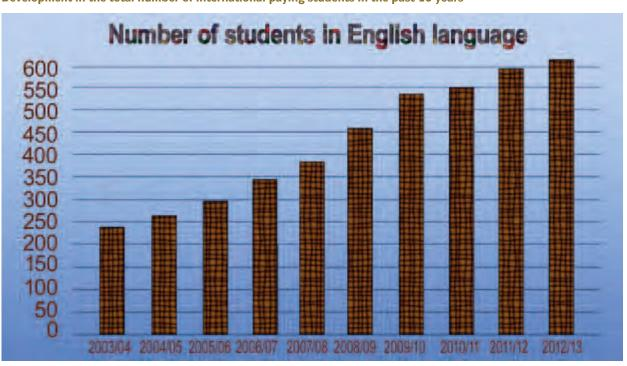
In 2012 again quite a number of students of Dentistry travelled to Germany, Sweden, Finland, Italy and Spain. to take part in the student exchange stays at co-operating schools.

#### Education in non-medical health care fields

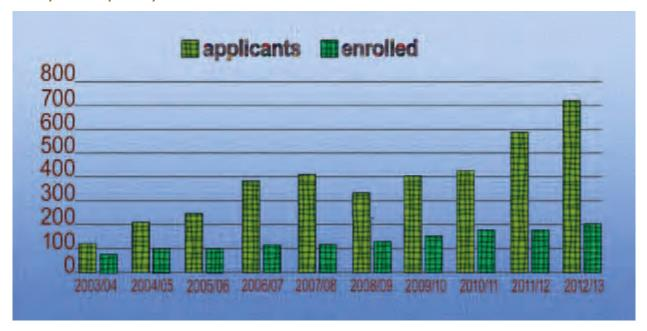
For non-medical health care fields at the First Faculty of Medicine, 2012 was the year marked with several changes. The two-year project focused on stabilization and preparation of gradual restructuring of study programmes in the following several years entered the final stage of its implementation. This stage consisted in preparation and launching of the process of accreditation of Master degree programmes, with the aim to secure a follow-up to the current Bachelor degree programmes. In the past three years, the Bachelor degree programmes have experienced a general revision and re-accreditation. In the long term aspect, they have been stabilized both in number and capacity, with the focus on promoting their quality and emphasis on practical training. Preparation and development of new Master degree programmes and – in long-term prospect – programmes of postgraduate education are



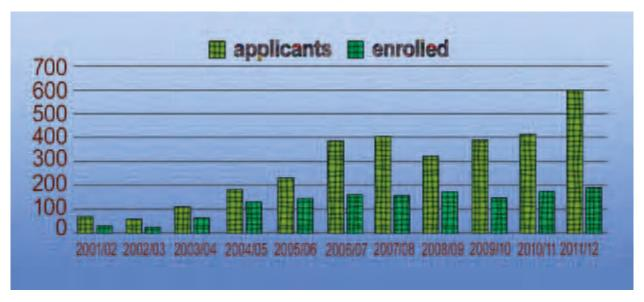
Development in the total number of international paying students in the past 10 years



Comparison of numbers of applicants for admission to the studies of medicine and numbers of students enrolled for the  $\mathbf{1}^{\text{st}}$  year in the past 10 years



Comparison of numbers of applicants for admission to the studies of medicine and numbers of international paying students admitted and enrolled for the 1<sup>st</sup> year in the past 10 years



connected with priorities in the sphere of scientific research activities and engagement of students in these. In its new concept, which is considered for the period of 2013-2016, the Faculty aims at creating integral complex programmes in selected fields of priority, at all major levels and with maximum stress on quality and interconnection with research. The new Bachelor degree study programme of Midwifery is in the process of finishing, in collaboration with the nursing college in Prague 4.

In 2012, we carried on promoting the interconnection of education and scientific research in non-medical fields. In case of fields of occupational therapy and physiotherapy, the process of preparation of the follow-up Master degree programmes of 2011 was reflected in finishing the proposal and starting the accreditation procedures for these programmes. At the same time, work on fine-tuning the concept of the follow-up Master degree programmes of Nutritional therapy and Nursing started. (While the current programme in Nursing is focused on Intensive care, new programmes of Psychiatric nursing and Gerontology are being considered.) For the fields of General nursing and Addictology, the procedures to prolong the accreditations have started. Then, for the first time in the Faculty's history, a non-medical field, namely Addictology, obtained accreditation for an autonomous postgraduate doctoral programme (Ph.D.), which is another proof of the said shift in the concept of the study, marked with emphasis on higher levels of education and bonds with research in the whole segment of these fields at the Faculty.

## Third-age University at the First Faculty of Medicine – organization and course of tuition

In 2012, tuition for the  $2^{nd}$  year of studies (summer semester) of the third-age university went on, which was for the  $25^{th}$  time, and

for the  $26^{th}$  time tuition for the  $1^{st}$  year of studies (winter semester) started. The course is arranged in two years (4 semesters) with a stable programme of lectures: Human biology 1 and 2 ( $1^{st}$  year), and Biological principles of care of health 1 and 2 ( $2^{nd}$  year). Concurrently, education took place in the so-called Club of Thirdage University Alumni, weekly attended by mature students who had passed the basic two-year course and were offered another series of lectures by the Faculty.

At the Third-age University education is not the goal but rather means of mental activation of an elderly human, providing an alternative life programme for the age of retirement. The basic two-year course is based on medical theory, appended with some facts that are new or add variety, guidelines for prevention and also history of medicine. The Faculty is represented in the national Third-age University Association of the Czech Republic, which in turn is member of the international Third-age University Association.

Tuition for the third-age university at the First Faculty of Medicine took two hours per week for either year of studies according to the programme published in the Faculty's *List of Lectures* book. For the Club of Alumni, a cycle of lectures was organized in the summer semester in co-operation with the Department of Orthopaedics and the Motol Teaching Hospital on the topic *Contemporary orthopaedics and current scope of treatment of orthopaedic disorders*, and in the winter semester the cycle of lectures *Diseases of bones and joints* by the Department of Rheumatology and the Institute of Rheumatology. The teachers for all three groups were mainly Heads of the respective units or most experienced staff members of these departments and institutes. The lectures met a great response from the students. The number of students in either year of studies was about sixty, which is the limit given by the size of the lecture room at the



Prof. MUDr. Tomáš Hanuš, DrSc. Vice-Dean for Clinical Education and Postgraduate Studies

Institute of Nuclear Medicine. Lectures for the Club of Alumni were given in the lecture hall of the Department of Psychiatry and was regularly attended by about 110 students. Both said clinical departments have been very helpful and did their best for the third-age university, which deserves special thanks.

The ceremony to close the  $2^{nd}$  year of studies and award the certificates of the third-age university courses took place at the Karolinum on  $7^{th}$  June 2012, at the presence of the course supervisors, professors and many other teachers of the Faculty.

#### **Tuition of international students**

In 2012, the upward trend in the number of candidates for studies in English language continued. The growing interest in this kind of study as well as the increasing number of students enrolled is documented in the charts and diagrams below. Tuition in English is also important for the programmes of international exchange. This has lately been reflected in the increased number of students coming from abroad within Erasmus and Socrates programmes. The reason is that tuition in English enables them to take a part of their studies at our Faculty, which - in turn - contributes to the prestige of the First Faculty of Medicine abroad and also increases the number of students in Czech classes who can travel abroad within the programmes of international exchange and experience some part of their studies at a foreign university. On the other hand, however pleasing the number of applicants for an exchange stay at the Faculty is, it has already achieved such a level that it requires some regulation in case it exceeds our teaching capacities, particularly at clinical units.

The proportion of our full-time students coming from particular continents is visualised in the enclosed chart. An overwhelming majority are students from European countries, whose number has dramatically increased thanks to the Faculty's standing efforts aimed at drawing attention to the Faculty in EU countries,

including our presentations at international events organized to highlight the possibilities of university-level education in Europe, but also – no doubt – with the admission of the Czech Republic to EU in 2004. Another crucial change in the composition of the English-taught parallel class, however, is the continuous increase in students from North America, Africa, and above all from Asia, particularly from Malaysia.

The main issue connected with the self-paying international students that the Faculty has been concerned with in the past years is particularly the problem of quality, both of the educational process itself and of the students, who – in future – will give the picture of the quality of the education at the Faculty. This, again, is naturally connected with the above mentioned higher number of those interested in the studies at the Faculty and the better choice from the prospective students.

In 2012, the First Faculty of Medicine continued the long-established tradition of visits organized for potential students and their parents, within the Open Days of English-taught study programmes. Another tradition we continued was the extra Open Day in spring for those students who take part in the preparatory course for our Faculty's entrance interviews, which was held in Great Britain.

Like in the Czech-taught classes, education in the five-year programme of dentistry has also been provided in English for seven years, which replaced the former six-year programme of stomatology. This change is of much importance from the point of view of international students, mainly because of recognition of our diplomas in the field of dentistry, and – logically – boosts the interest in this programme of studies among international students.

Another important step was the establishment of an own organization of international self-paying students in 2001, which is in close contact with both Czech students' activities and the Faculty management. In 2012 this organization further developed its acti-



Prof. MUDr. Otomar Kittnar, CSc., MBA Vice-Dean for International Students and Social Affairs

Alumni of the First Faculty of Medicine

Study programme	2005/2006	2006/2007	2007/2008	2008/2009	2009/2010	2010/2011	2011/2012
General medicine	205	242	306	297	264	288	263
Stomatology / Dentistry	31	41	22	99	58	48	31
Nursing	47	46	55	52	20	15	38
Occupational therapy	16	20	22	20	13	15	14
Physiotherapy	16	40	27	32	25	23	20
Addictology	-	-	13	25	16	35	34
Medical technology	14	15	17	11	10	7	8
Nutritional therapy	-	-	-	-	-	11	16
Medical technology and informatics	6	12	13	13	16	30	8
Intensive care	-	-	-	34	28	25	5
Addictology	-	-	-	-	-	-	10
Health teaching for secondary schools	26	48	8	1	-	-	-
English parallel class – General medicine	16	20	17	27	44	39	51
English parallel class — Dentistry / Stomatology	-	1	-	7	16	9	12
Total	377	485	500	618	510	545	510

Survey of courses and seminars of Life-long Education at the First Faculty of Medicine in 2012

	Courses & seminars for doctors	Courses for non-medical professions	Courses in co-operation with pharmaceutical companies	Total
number of events	36	3	84	123
number of participants	1,566	44	5,738	7,368

vities, including the publication of its proceedings at the website of the Faculty, and widened its scope in terms of social problems of international students. This organization has got a room to use as an office and meeting venue. Further, the students' organization prepared several own events, including the International Medical Students' Ball in spring. Also co-operation between the students' organization and the Department of Students' Affairs expanded, which considerably enhances the quality of our presentations abroad and facilitates the start of studies for the fresh first-year students, when more experienced colleagues come to their assistance and help them to get oriented at the Faculty in the first days of the term. Moreover, they set up a consulting board for the first year students to assist them throughout the academic year in orientation to the system of studies as well as to cultural differences between their home countries and the Czech Republic. The board issued a special brochure for the fresh students as a permanent aid in these problems.

#### **Electronic support of tuition**

In 2012, the development of electronic support of tuition continued. A number of new electronic study materials were published at the educational portal of the First Faculty of Medicine (http://portal.lf1.cuni.cz). The bulk of these documents is available to anyone interested at any medical school in the Czech Republic or the Slovak Republic. Also in the Adobe Connect system (http://el.lf1.cuni.cz), which in mainly intended for storage of lectures and commented presentations, scores of new materials occurred.

A relatively new tool, devised thanks to our Faculty, is the storage of medical videos www.medicalmedia.eu, which enables to store even clinically sensitive documents and make them safely available to students. At present, nearly 300 files are stored at this server.

One of the most employed tools for electronic support of tuition is still the WikiSkripta (http://www.wikiskripta.eu), or in the English version WikiLectures (http://www.wikilectures.eu), which is run by the First Faculty of Medicine of Charles University. The WikiSkripta / WikiLectures is the most visited web for undergra-

duate medical education in the Czech Republic and the Slovak Republic at the time. It is an open storage site of study materials, whose operation is secured by a large group of medical students.

Much attention is paid to creation of new tools for promotion and facilitation of testing. In 2012, work on localization of the Rogo testing system in Czech language began.

Development of tools for electronic support of tuition at the First Faculty of Medicine is co-ordinated with other medical faculties as well. The First Faculty of Medicine is one of the charter members of the MEFANET association (http://www.mefanet.cz), whose aim is to join forces in this sphere, accelerate the development and enhance the quality of the final products.

### Specialty training and life-long education of health care professionals

Specialty training and life-long education of health care professionals at the First Faculty of Medicine of Charles University is the domain of the Department of Specialty Training and Life-long Education. Apart from the traditional courses of life-long education of physicians, its scope now also comprises life-long education of dentists and non-medical health care professionals (mainly addictologists at the time), and recently – above all – specialty training of doctors and dentists.

#### Specialty training of doctors and dentists

2012 was the first year, when seven medical faculties started the full extent of postgraduate specialty training in 39 basic specialties for physicians and 3 specialties for dentists, pursuant to the public agreement between the universities and the Ministry of Health of the Czech Republic of 27th September 2011.

The First Faculty of Medicine was the co-ordinator for all seven faculties this year and provided communication with the Ministry as well as communication between particular faculties, co-ordinating experts and specialist supervisors. Until 30<sup>th</sup> September 2012, the chairman of the Co-ordinating council and the representative of the First Faculty of Medicine was Prof. Aleš Linhart.

After the said date, Prof. Jan Škrha has been the representative of the First Faculty of Medicine, who is in charge of postgraduate specialty training at the Faculty. Then, specialist supervisors are responsible for specialty training in particular specialties, and the staff of the Department of Specialty Training and Life-long Education perform all the clerical and organizing tasks.

The activities connected with specialty training involve, above all, enrolment for a particular specialty, recognition of training placements done in other specialties, issuing the certificates, and particularly organization and co-ordination of attestation exams and compulsory pre-attestation courses.

Registration of doctors and dentists in specialty training through the web application of the Ministry of Health comprises both doctors who have just graduated and entered specialty training and those who had been in specialty training and now had to register at the First Faculty of Medicine. By 15<sup>th</sup> December 2012, the First Faculty of Medicine kept specialty training files of 702 doctors and dentists. The staff of the Department of Specialty Training and Life-long Education also get the evaluation of practical/clinical experience done in order to be able to issue certificates after completion of the common core (45 certificates issued by now) or to recognize training placements done in other specialties.

Compulsory courses, for which certification has already been obtained by the First Faculty of Medicine, mean 59 special training courses in 28 specialties (one of them still in the process of accreditation application).

Out of the total of 90 courses, prepared by all medical faculties in a "rotation scheme", 32 took place at the First Faculty of Medicine, with 494 trainee doctors and dentists. Organization of compulsory courses, or perhaps their effectiveness, may be a problem in "minor" specialties and in some specialties where the offer of virtually identical activities is really wide. Nevertheless, we managed to keep the budget – by and large – well balanced.

This year, attestation exams took place at medical faculties for the first time, which was also based on an agreement between the schools. The First Faculty of Medicine provided attestation exams in 23 specialties, and 265 doctors and dentists took the oral and practical exam, which is one third of the total number of doctors "attested" at all medical faculties.

Assoc. Prof. MUDr. Martin Vokurka, CSc. Vice-Dean for Theoretical and Pre-Clinical Education

Prof. MUDr. Jana Dušková, DrSc. Vice-Dean for Dentistry

Prof. PhDr. Michal Miovský, PhD. Vice-Dean for Non-Medical Study Programmes

## Life-long education of doctors, dentists and other health care professionals

In 2012, the Department organized and prepared 36 courses of life-long education, attended by 1,566 physicians and including clinical seminars at institutes and clinical departments of the First Faculty of Medicine, three courses of life-long education for 44 non-medical professionals, and another 84 educational events for 5,758 physicians of various profiles in co-operation with pharmaceutical companies. Altogether, 123 courses and seminars for 7,368 participants were arranged by the Department of Specialty Training and Life-long Education. Pursuant to Professional Regulation 16 of the Czech Medical Chamber, those participants who are doctors will be given the respective number of credits for the said courses at the First Faculty of Medicine, which became a member of the Association of Life-long Education of the Czech Medical Chamber in 2012.

The Department of Specialty Training and Life-long Education provides up-to-date information about specialty training and life-long education of doctors and dentists at the website of the First Faculty of Medicine (http://www.lf1.cuni.cz/specializacni-vzdelavani) as well as through consultation in electronic form, on the phone or face-to-face. To facilitate the access for applicants and the administration of compulsory courses, a common portal of the First Faculty of Medicine and the General Teaching Hospital (www.acvz.cz) was launched.

The Department of Specialty Training and Life-long Education arranges for printing and distribution of logbooks for specialty training at all medical faculties. It also prepares the documents for accreditation of educational programmes and courses in the province of the Ministry of Health or Ministry of Education, Youth and Sport, and it administers the credits from professional associations that are given to doctors, dentists and other health care professionals for participation in the courses of life-long education. Recently, the accreditation has been extended to specialty training of non-medical professions in the fields of Clinical biochemistry and Microbiology. A completely new course is the accredited qualifying course in Addictology, whose participants are registered by the Department of Specialty Training and Life-long Education as well.

Prof. MUDr. Tomáš Hanuš, DrSc. Vice-Dean for Clinical Education and Postgraduate Studies

Prof. MUDr. Otomar Kittnar, CSc., MBA Vice-Dean for International Students and Social Affairs

MUDr. Martin Vejražka, Ph.D. member of the Dean's Board, in charge of e-learning

#### GRADUATES OF CHARLES UNIVERSITY – THE FIRST FACULTY **OF MEDICINE IN PRAGUE IN 2012**

#### Graduation ceremony on 19th April 2012 at 10.30 a.m.

In the Master degree programme of General medicine, the following completed their studies:

Bodnárová Antónia, Humenné, Slovakia

Čepelíková Eva, Mladá Boleslav

Dujka Libor, Vsetín

Fekete Juraj, Myjava, Slovakia

Frelich Michal, Ostrava

Heřtová Lea, Louny

Hlaváček Jiří, Ústí nad Labem

Hokschová Žaneta, Prague

Ilczyszyn Daniel, Prague

Kohut Petr, Louny

Mačinga Peter, Košice, Slovakia

Mášová Anna, Prague

Navrátilová Adela, Ružomberok, Slovakia

Oh Yun Min, Soul, Korea

Papík Jan, Prague

Pituchová Ivana, Košice, Slovakia

Poláčková Jana, Frýdlant

Převrátilová Edita, Tábor

Richtar Pavel, Opava

Bc. Rohovcová Zdenka, Písek

Sitárová Barbora, Bojnice, Slovakia

Skácelová Nikola, Boskovice

MUDr. Skalický Jiří, Hradec Králové

Slavík Tomáš, Louny

Svátová Kateřina, Prague

Szabó Arpád, Prague

Trojanová Olga, Kolín

Turková Monika, Tábor

Tylš Filip, Prague

In the Master degree programme of Dentistry, the following completed their studies:

Malcharová Silvie, Starý Bohumín

#### Graduation ceremony on 26th July 2012 at 9. 00 a.m.

In the follow-up Master degree programme of Specialization in health care, field Intensive care, the following completed their studies:

Bc. Atanasova Albena, Sofia, Bulgaria

Bc. Lukešová Ludmila, Prague

Bc. Matúšová Veronika, Ilava, Slovakia

Bc. Morávková Tereza, Prague

Bc. Vašková Marcela, Zábřeh

In the follow-up Master degree programme of Specialization in health care, branch Medical technology and informatics, the following completed their studies:

Bc. Burešová Lenka, Teplice

Bc. Fišer Ivan, Prachatice

Bc. Koblasa Vladimír, Prague

Bc. Martikán Petr, Kladno

Bc. Menclová Lucie, Plzeň

Bc. Moravcová Monika, Pelhřimov

Bc. Procházka Miroslav, Hořice v Podkrkonoší

Bc. Vodhánilová Edita, České Budějovice

In the follow-up Master degree programme of Specialization in health care, branch Addictology, the following completed their

Bc. Burešová Zdeňka, Brno

Bc. Drápalová Eva, Prague

Bc. Jurystová Lucie, Prague

Bc. Lávičková Jana, Český Krumlov

Bc. Pavlovská Amalie, České Budějovice

Bc. Rotreklová Anna, Opava

Bc. Zatřepálek Jiří, Kutná Hora

#### Graduation ceremony on 26th July 2012 at 10.30 a.m.

In the Master degree programme of Dentistry, the following completed their studies with honours:

Borunská Hana, Opava

Chaloupka Adam, Dačice

Konupková Markéta, Tábor

Nevrklová Zdeňka, Český Krumlov

Further, in the Master degree programme of Dentistry, the following completed their studies:

Dianiška Michal, Most

Egamova Nilufar, Tashkent, Uzbekistan

Famfulíková Eva. Uherské Hradiště

Folovská Tereza, Bruntál

Habl Marek, Prague

Horkelová Kristýna, Český Těšín

Hubalovská Nikola, Havířov

Izajová Michaela, Rakovník

Kociánová Radka, Dvůr Králové nad Labem

Kočková Markéta, Kladno Koťátko Adam, Prague

Michálková Monika, Nové Město na Moravě

Musilová Lenka, Brno

Ondrůjová Hana, Prague

Schneiderová Kateřina, Binningen, Switzerland

Smotlachová Adéla, Plzeň

Srbová Markéta, Kladno

Swiatková Soňa, Karviná

Šebestová Kateřina, Tábor

Šmejkalová Jana, Prague

Štajglová Lada, Dvůr Králové Nad Labem

Urbanová Veronika, Plzeň

Vácha Ondřej, Hradci Králové

Valentová Dana, Prague

Zemanová Miroslava, Kyjov

Žáčková Klára, Prague

#### Graduation ceremony on 26th July 2012 at 12.00 (noon)

In the Master degree programme of General medicine, the following completed their studies:

Bambasová Tereza, Prague

Bušková Kamila, Podbořany

Dohnálek Petr Adam, Bílovec

Fousková Radka, Prague

Halušková Lenka, Košice, Slovakia

Havlík Zdeněk, Jablonec nad Nisou

Hrabinová Jana, Chlumec nad Cidlinou

Jurčinová Daniela, Ružomberok, Slovakia Karlíková Alžbeta, Myjava, Slovakia Kettnerová Martina, Chlumec nad Cidlinou

Knotková Klára, Česká Lípa

Kočí Petra, Prague

Koláčková Zuzana, Poprad, Slovakia

Krajinová Petra, Jaroměř Králová Veronika, Prague

Kučerák Jozef, Bratislava, Slovakia Laiblová Johana, Strakonice

Malčická Martina, Žiar nad Hronom, Slovakia

Meluzín Jan, Prague Michorová Nela, Kladno

Pinteš Radoslav, Zlaté Moravce, Slovakia

Polenská Martina, Chrudim

Poročáková Katarína, Nové Zámky, Slovakia

Rónaiová Adela, Trenčín, Slovakia

Ryšánek Pavel, Prague Samková Lucie, Most Synková Jeannette, Prague

Ing. Šupová Katarína, Topoľčany, Slovakia

Thomasová Lucie, Havířov Uhlík Jindřich, Karlovy Vary

Vencálková Dagmar, Nové Město na Moravě

#### Graduation ceremony on 26th July 2012 at 1.30 p.m.

In the Master degree programme of General medicine, the following completed their studies:

Březinová Vanesa, Prachatice Buděšínská Petra, Havlíčkův Brod Mgr. Burger Tomáš, Prague Czókolyová Eva, Trnava, Slovakia

Čermáková Zita, Slaný Holub Martin, Kladno Horázná Jana, Hořovice

Hubináková Romana, Partizánske, Slovakia

Hullová Pavlína, Liberec

Chrástová Michaela, Nové Město na Moravě

Ilušáková Lenka, Trenčín, Slovakia

Kaasová Markéta, Tábor Knyblová Hana, Havířov Kolářová Kristýna, Beroun Kučerka Ondřej, Nový Jičín Lamparterová Lucie, Brno Machoňová Iva, Tábor Maršáková Anna, Vimperk Mikulecká Lenka, Ústí nad Orlicí

Nováčková Michaela, Brno Pipková Marcela, Prague Píšťková Jana, Nitra, Slovakia Rozsypalová Alena, Most Sládková Eva, Brno Vlasák Jakub, Prague

Vocetková Karolína, Prague Vonášková Kateřina, Hodonín

#### Graduation ceremony on 27th July 2012 at 9.00 a.m.

In the Master degree programme of General medicine, the following completed their studies with honours:

Sedlák František, Prague

Further, in the Master degree programme of General medicine, the following completed their studies:

Černá Šárka, Prague Fürstová Lucie, Příbram Grobelná Hana, Ostrava Járová Nikola, České Budějovice

Jarušková Monika, Prague

Jonáš Jakub, Varnsdorf Kajzar Petr, Vítkov

Klouda Jan, České Budějovice

Kolláthová Lívia, Nové Zámky, Slovakia

Kouřilová Gabriela, Prague Kristan Jitka, Pelhřimov

Kviatkovská Katarína, Martin, Slovakia Lencsésová Zuzana, Zvolen, Slovakia Lojanová Katarína, Humenné, Slovakia Machalková Barbora, Kroměříž

Mařanová Jana, Prague

Mattová Jana, Vranov nad Topľou, Slovakia

Mazurová Stella, Prague
Mertlová Markéta, Prague
Mizerová Martina, Čadca, Slovakia
Patacká Beáta, Michalovce, Slovakia
Petrušková Zuzana, Levoča, Slovakia
Plačková Simona, Poprad, Slovakia
Prídavková Vanda, Bojnice, Slovakia
Procházková Petra, Varnsdorf
Přenosilová Jana, Kutná Hora
Romerová Michaela, Čeladná

Škripeková Barbora, Čadca, Slovakia

Špinarová Pavla, Prague Vankátová Lenka, Louny Votavová Monika, Prague

Šafránková Lucie, Most

Weissová Danica, Trebišov, Slovakia

Zdeňková Anna, Hořovice

#### Graduation ceremony on 27th July 2012 at 10.30 a.m.

In the Master degree programme of General medicine, the following completed their studies with honours:

Hudcovský Jozef, Žilina, Slovakia

Further, in the Master degree programme of General medicine, the following completed their studies:

Beňačka Marek, Košice, Slovakia Doubravová Eva, Hodonín Essel Afia Agyem, Bonn, Germany

Frühauf Jiří, Prague Holas Martin, Prague Hölclová Veronika, Prachatice Chovancová Michaela, Zvolen, Slovakia Jakubík Július, Štúrovo, Slovakia

Janíčková Katarína, Považská Bystrica, Slovakia

Kadlecová Veronika, Varnsdorf

Kieselová Katarína, Topoľčany, Slovakia Kindernayová Katarína, Žiar nad Hronom, Slovakia

Kohoutková Dagmar, Prague Královcová Milada, Domažlice

Lelovská Radka, Nové Zámky, Slovakia

Majtan Michal, Valtice

Michalovič Peter, Poprad, Slovakia

Mikšík Zdeněk, Zlín

Mišagová Michaela, Levoča, Slovakia

Nogová Petra, Třinec Ondrová Lucie, Planá

Papp Attila, Komárno, Slovakia Plášková Lucie, Valašské Meziříčí

Pospíšilová Iva, Hodonín

Posypanková Jana, Sobrance, Slovakia Pýchová Kateřina, Roudnice nad Labem

Rosinová Michala, Liberec

Růžička Štěpán, Prague Sedláková Lenka, Duchcov Šestáková Zuzana, Michalovce, Slovakia Šimják Patrik, Nitra, Slovakia Štulcová Daniela, Prague Švejkovská Kristýna, Prague Vočková Petra, Šternberk Zálešáková Kristýna, Přerov

#### Graduation ceremony on 27 July 2012 at 12.00 (noon) - English parallel class

In the Master degree programme of General medicine, the following completed their studies with honours:

Nazlan Yana, Kuala Lumpur, Malaysia

In the Master degree programme of General medicine, the following completed their studies:

Abdul Rasid Mohd Khairul Baharin Bin, Kuala Lumpur, Malaysia

Abdullah Mutia Syamsina Binti, Kelantan, Malaysia

Abu-Baker Abul-Hasan, Hampstead, London, Great Britain

Albuquerque Nuno Miguel Patraquim Martins de, Lisbon, Portugal

Bosaakane Motlamedi, Molepolole, Botswana

Braga dos Santos Maria Ines, Lisbon, Portugal

Chaudry Ashan Aslam, Nuneaton, Warwickshire, Great Britain

Clemente Marisa Ferreira, Nazaré, Portugal

D'Cruz Yvonne, Dublin, Ireland

Ding Ezra Kai Sing, Batu Pahat, Johor, Malaysia

Hiller Caroline, Osnabrück, Germany

July Mahwa, Serowe, Botswana

Khairudin Muhammad Arif Bin, Selangor, Malaysia

Kobrle Alexandra, Göttingen, Germany

Kotecha Sita Bhupendra, Blackburn, Lancashire, Great Britain

Kouns Nathaniel Alfredo, Tallahassee, Florida, USA

Mat Hasan Noor Hazilla Waty Binti, Kota Bharu, Malaysia

Meyers Melaura Beth, Geneva, Illinois, USA

Mirza Junade, Nuneaton, Coventry, Great Britain

O'Brien Iseult Mary, Dublin, Ireland

Patel Kishan Bharat, Sheffield, South Yorkshire, Great Britain

Patel Osman, Keighley, Great Britain

Poole Emmily Jane, Sandwell, Great Britain

Quinn V John Michael, Walnut Creek, California, USA

Rajendran Thilaga, Kuala Lumpur, Malaysia

Ravi-Shankar Sangeeta, Crawley, Great Britain

Sahari Ismail Bin, Selangor, Malaysia

Salim Noor Shazana Binti, Terengganu, Malaysia Shankar Varun, Luton, Bedfordshire, Great Britain

Suparman Nurul Syazana Binti, Johor, Malaysia

Trevithick Megan Anne, Houston, Texas, USA

Zacharia Tharun Abraham, Kerala, India

#### Graduation ceremony on 27th July 2012 at 1.30 p.m. -**English parallel class**

In the Master degree programme of Dentistry, the following completed their studies:

Bamrah Harpal Singh, London, Great Britain

Kapagiannidis Ioannis, Thessaloniki, Greece

Kazerooni Seyed Reza, Tehran, Iran

Losho Tumiso Thabo, Moshupa, Botswana

Lyris Vasileios, Athens, Greece

Mereyabone Hendrick, Gaborone, Botswana

Olympios Vasilis, Limassol, Cyprus

Pierce Oliver Edward, Sheffield, Yorkshire, Great Britain

Pitros Panagiotis, Paphos, Cyprus

Sveen Ola Often, Trondheim, Norway

Trigkas Konstantinos, Athens, Greece

Tzavaras Meletios, Athens, Greece

In the Master degree programme of General medicine, the following completed their studies:

Al-Yassin Tamara Hanan, Aleppo, Syria

Irri Renu Anita, Abergavenny, Wales, Great Britain

Pranay Pritesh, Dhanbad, India

Shahabuddin Erum, Coventry, Warwickshire, Great Britain

Thurairatnam Smitha, Kingston-upon-Thames, Great Britain

#### Graduation ceremony on 30th July 2012 at 10.30 a.m.

In the Master degree programme of General medicine, the following completed their studies with honours:

Květová Eliška, Kladno

Further, in the Master degree programme of General medicine, the following completed their studies:

Bartoňová Lucie, Liberec

Berková Vlasta, Český Brod

Burda Lukáš, Nový Jičín

Cahová Helena, Jihlava

Cikrai Rastislav, Revúca, Slovakia

Čechová Veronika, Prague

Eichlerová Tereza, Mladá Boleslav

Foitová Barbora, Prague

Gulová Alice, Prague

Holoubková Petra, Kadaň

Hulková Mária, Bratislava, Slovakia

Ishchenko Anastasia, Vinnica, Ukraine

Jílková Markéta, Karlovy Vary

Jírava Tomáš, Roudnice nad Labem

Kernerová Monika, Písek

Kinštová Radka, Louny

Kolářová Petra, Prague

Kolocová Monika, Prague

Kopřivová Petra, Písek

Kovanda Tomáš, Havlíčkův Brod

Krechlerová Lucie, Prague

Kuklová Alena, Tábor

Mašková Monika, Prague

Mattová Jana, Vranov nad Topľou, Slovakia

Měsíčková Kristýna, Uherské Hradiště

Michalčíková Lenka, Kyjov

Patík Tomáš, Písek

Ravlyková Kristýna, Ústí nad Orlicí

Síbek Miloš, Prague

Skopalová Marie, Litoměřice

Šelepová Michaela, Jablonec nad Nisou

Šiklová Hana, Prague

Šilarová Hana, Turnov

Šprochová Anna, Bardejov, Slovakia

Vašíček Jan, Tábor

#### Graduation ceremony on 30th July 2012 at 12.00 (noon)

In the Master degree programme of General medicine, the following completed their studies with honours:

Mojžíšová Jana, Čáslav

Podolská Tereza, Děčín

Further, in the Master degree programme of General medicine, the following completed their studies:

Bajer Lukáš, Warsaw, Poland

Borešová Petra, Prague

Borkun Elisabetha, Minsk, Belarus

Dykastová Barbora, Vysoké Mýto

Gregorová Veronika, Brno Hájková Martina, Ostrava

Hanyšová Jana, Ústí nad Labem

Hesterini Kateřina, Kadaň Hladký Vít, Brandýs nad Labem Honová Kristina, Prague

Janková Veronika, Nové Zámky, Slovakia

Jecková Ivana, Košice, Slovakia Jechová Alžběta, Prague

Jurigová Eliška, Jihlava

Kassu Haileloul Assefa, Addis Abeba, Ethiopia

Kočí Ján, Piešťany, Slovakia Kománek Tomáš, Kviov

Lafková Miroslava, Brandýs nad Labem Leová Ngoc Lan, Hanoi, Vietnam

Markupová Andrea, Kladno Parllaku Alba, Tirana, Albania Peterková Hana, České Budějovice

Peterová Kamila, Prague Polák Jiří, Kladno

Polyak Ekaterina, Moskva, Russian Federation

Přechová Barbora, Pelhřimov Roshko Natalija, Popilinia, Ukraine Řezáčová Monika, Hranice Santarová Markéta, Prague Skanderová Daniela, Ostrava Sobotková Adéla, Hradec Králové

Stará Michaela, Prague Viktorin Jan, Prague

Vízková Karolína, Hradec Králové

#### Graduation ceremony on 22<sup>nd</sup> November 2012 at 9.00 a.m.

In the Master degree programme of General medicine, the following completed their studies:

Hutňanová Klára, Kladno

Knoteková Sylvia, Kežmarok, Slovakia Komorová Lucia, Veľký Krtíš, Slovakia

Lucáková Zuzana, Havířov Luňák Jan, Opočno Matějka Jindřich, Kolín Mgr. Mucková Marta, Prague Nový Přemysl, Prague

Olišarová Tatiana, Nové Město na Moravě Oremus Vladimír, Bratislava, Slovakia

Ostárková Daniela, Ostrava Pagáč Michal, Košice, Slovakia Patakiová Rita, Prague Phan Lan Chi, Hanoi, Vietnam Podrapský Petr, Litoměřice Ralbovská Alžběta, Český Těšín Stehlíková Jana, Znojmo

Bc. Stránecký Michal, Havlíčkův Brod

Svobodová Alžběta, Prague Šiftová Kateřina, Písek Teplá Alexandra, Kladno Topalo Robert, Ohrid, Macedonia Urbanová Iveta, Nitra, Slovakia Volný Lukáš, Prague

#### Graduation ceremony on 22<sup>nd</sup> November 2012 at 10.30 a.m.

In the Master degree programme of General medicine, the following completed their studies:

Arabadzi Nikoletta, Soluň, Greece Barteková Zuzana, Galanta, Slovakia

Dřímalová Jana, Hranice

Fodor Ildikó, Banská Bystrica, Slovakia

Frajt Marek, Kroměříž

Frátriková Marika, Hradec Králové

Házyová Michaela, Revúca, Slovakia Ing. Hodík Martin, Roudnice nad Labem

Hrňa Štěpán, Vyškov Hřebíková Tereza, Benešov Kiss Imrich, Košice, Slovakia Kopecká Viktorie, Berdičev, Ukraine Koudelková Petra, Pelhřimov Kousalíková Petra, Třebíč

Ninčáková Katarína, Humenné, Slovakia Obecajčíková Mária, Trnava, Slovakia

Pondělíček Radko, Prague Provazník Zdeněk, Prague Psotný Damián, Bardejov, Slovakia Pušová Veronika, Karviná

Náhlíková Barbora, Prostějov

Rosmusová Jana, Prague Skirčák Martin, Komárno, Slovakia Staňková Petra, Strakonice Šurabová Andrea, Ilava, Slovakia Valíčková Marcela, Žilina, Slovakia Várady Juraj, Michalovce, Slovakia Velkoborský Jakub, Benešov

Wojtovičová Ľubica, Prešov, Slovakia

#### Graduation ceremony on 22<sup>nd</sup> November 2012 at 12.00 (noon)

In the Master degree programme of General medicine, the following completed their studies:

Alt Jan, Nové Město na Moravě

Ambruš Martin, Prague Bělůnková Zuzana, Hodonín Beneš Michal, Prague Bruthansová Daniela, Prague

Daoud Ihab Nazmi Yousef, Riyad, Jordan

Hanousek Radim, Karlovy Vary Herdová Barbora, Děčín Hromádková Veronika, Prague Chrobok Jiří, Olomouc

Klembarová Marianna, Prešov, Slovakia

Kollár Marek, Levoča, Slovakia Kuchař Oliver, Rýmařov Kutáč Dominik, Čeladná

Majerník Matúš, Bardejov, Slovakia

Matušová Petra, Hořice Petrík Martin, Prešov, Slovakia Přibylová Marie, Česká Lípa Qdah Magdi, Haifa, Israel Štefan Jan, Prague Ulrichová Dana, Klatovy Vaszily Rita, Košice, Slovakia Zalabai Éva, Nové Zámky, Slovakia

Further, in the Master degree programme of General medicine, the following completed their studies:

Afre Dominguez Erika Ileana, Quetzaltenango, Guatemala

Durganaudu Priyatharisini, Kedah, Malaysia Goh Janice Tze Mei, Penang, Malaysia

Ismail Nur Adilah Binti, Pulau Pinang, Malaysia Kamarudin Nur Asyigin Binti, Pulau Pinang, Malaysia Kemelo Kgalalelo Mighty, Gaborone, Botswana

Lai Yew Mai, Melaka, Malaysia

Mat Noor Siti Nur Mahirah Binti, Johor Bahru, Malaysia Nascimento Cristiana Barros Monteiro do, Caldas da Rainha, Portugal Rametse Ephraim Keoagile Kaone Makgotla, Gaborone, Botswana

Thacker Paras, London, Great Britain

#### Graduation ceremony on 12th April 2012 at 9.00 a.m.

In the Bachelor degree programme of Specialization in health care, branch Addictology, the following completed their studies:

Mgr. Dušková Jitka, Havlíčkův Brod Dvořáková Miroslava, Český Krumlov Majerová Jiřina, Strakonice Šibalová Bohuslava, Bílovec Živný Václav, Litoměřice

In the Bachelor degree programme of Specialization in health care, branch Occupational therapy, the following completed their studies: Babincová Hana. Žatec

In the Bachelor degree programme of Specialization in health care, branch Physiotherapy, the following completed their studies:

Bc. Krauseová Michaela, Kladno Nássir Eddin Kamil, Český Brod Vogelová Martina, Mělník

In the Bachelor degree programme of Specialization in health care, branch Nutritional therapy, the following completed their studies: Stellarová Apolena, Opava

In the Bachelor degree programme of Nursing, branch General nursing, the following completed their studies with honours: Chvojková Kateřina, Prague

In the Bachelor degree programme of Nursing, branch General nursing, the following completed their studies:

Baláčková Veronika, Prague Belaníková Lenka, Olomouc Benešová Pavla, Litoměřice

Fabianová Monika, Bardejov, Slovakia

Fialová Monika, Nymburk Hájková Lenka, Mladá Boleslav Hodásová Zuzana, Teplice Horová Kateřina, Litoměřice

Hrubá Jana, Rakovník

Jarešová Petra, Frýdlant

Kloubcová Lenka, Nymburk

Machová Anna, Písek

Márföldiová Renáta, Nové Zámky, Slovakia

Matysová Marcela, Prague
Ondráčková Lucie, Prague
Polišenská Michaela, Prague
Psotová Lucie, Havlíčkův Brod
Rákosová Andrea, Prague
Slouková Michaela, Přílepy
Špačková Barbora, Prague
Štraubová Kateřina, Kladno
Vrbenská Soňa, Prague

Vrtišková Mariana, Čadca, Slovakia

#### Graduation ceremony on 19th July 2012 at 9. 00 a.m.

In the Bachelor degree programme of Specialization in health care, branch Nutritional therapy, the following completed their studies:

Braunová Zuzana, Nové Město na Moravě

Holcová Ludmila, Dačice Hralová Michaela, Česká Lípa Janoušková Eva, Mladá Boleslav Kabrhelová Adéla, Roudnice nad Labem

Kalinová Dagmar, Prague Kubartová Monika, Prague Paterová Zuzana, Prague Pavlová Veronika, Strakonice Prokešová Petra, Jeseník Ing. Veselá Kristýna, Ph.D., Prague Zemčáková Simona, Poprad, Slovakia Žáková Kateřina, Slaný

In the Bachelor degree programme of Specialization in health care, branch Medical technology, the following completed their studies:

Havelková Kristýna, Prague

Herčík Jan, Kolín

Mrňák David, Prague

Nikitinský David, Hranice

Randa Jiří, Pelhřimov

Tomeček David, Prague

Vaňkát Michal, Prague

Vávra Michal, Prague

#### Graduation ceremony on 19th July 2012 at 10.30 a.m.

In the Bachelor degree programme of Specialization in health care, branch Addictology, the following completed their studies:

Postránecká Zuzana, Prague Duroňová Šárka, Kyjov

Dvořáková Jana, Hořovice

In the Bachelor degree programme of Nursing, branch General nursing, the following completed their studies:

Brejchová Eliška, Benešov

Chocholová Lucie, Prague

Ebertová Barbora, Mladá Boleslav

Havlínová Petra, Česká Lípa

Ikramova Sitora, Samarkand, Uzbekistan

Míčková Eliška, Prague

Mýtinová Valeria, Bardejov, Slovakia

Nováková Ilona, Mělník Strnisková Aneta, Rakovník Šestáková Anežka, Náchod Šotolová Lucie. Prague

Švarcová Radka, Brandýs nad Labem

Švecová Šárka, Mělník

#### Graduation ceremony on 15th November 2012 at 9.00 a.m.

In the Bachelor degree programme of Nursing, branch General nursing, the following completed their studies with honours:

Rubášová Eva, Sušice

In the Bachelor degree programme of Specialization in health care, branch Addictology, the following completed their studies:

Bažant Matěj, Prague

Bošková Milena, Michalovce, Slovakia

Chudá Romana, Jilemnice Fomenková Anna, Prague Haňková Lucie, Prague Hetzerová Lucie, Sokolov

Jandová Daniela, Jihlava Jeřábková Zuzana, Karviná

Kačírková Romana Eleanor, Mělník

Kovářová Petra, Znojmo Kramářová Simona, Prague Kubátová Michaela, Benešov Kukaňová Renáta, Plzeň

Malá Pavla, Jičín

Masaryková Adéla, Brandýs nad Labem

Matoušková Zdeňka, Kaplice Pazderková Kristýna, Prague Procházková Zuzana, Prague

Remová Ivona, Zlín

Romaněnková Eliška, Uničov Solfronková Radka, Stod

Střelcová Pavlína, Písek Šubrtová Eliška, Česká Lípa Venzara Pavel, Nymburk Votava Tomáš, Cheb Vycpálková Veronika, Prague

In the Bachelor degree programme of Specialization in health care, branch Nutritional therapy, the following completed their studies: Schimperková Barbora, Prague Vodičková Věra, Prague

In the Bachelor degree programme of Nursing, branch General nursing, the following completed their studies:

Demčáková Silvia, Humenné, Slovakia

#### Graduation ceremony on 15th November 2012 at 10.30 a.m.

In the Bachelor degree programme of Specialization in health care, branch Occupational therapy, the following completed their studies:

Baťková Ivana, Chomutov Hájková Pavlína, Nymburk Krulová Anna, Poprad, Slovakia Mašindová Jana, Frýdlant Procházková Lenka, Louny Příhodová Petra, Hořovice Rybová Barbora, Český Krumlov Sádlová Tereza, Uherské Hradiště Spurná Lucie, Prague Šeráková Lenka, Benešov Šulcová Alice, Brandýs nad Labem Zaňková Veronika, Chrudim Závodní Kateřina, Vysoké Mýto

In the Bachelor degree programme of Specialization in health care, branch Physiotherapy, the following completed their studies:

Altová Eva, Nové Město na Moravě Beránková Michaela, Prague Bitman Martin, Prague Doležalová Eva, Jindřichův Hradec Francová Anna, Kolín Hanušová Renata, Prague Hollá Zuzana, Vranov nad Topľou, Slovakia Hovorková Jana, Havlíčkův Brod Hrtús Martin, Čadca, Slovakia Kolářová Edita, Prague Kříž Petr, Pelhřimov Matějíčková Helena, Přerov Pinkavová Monika, Prague Rotová Kristýna, Liberec Stejskalová Hana, Šumperk Ševečková Tereza, Hodonín

Zajíčková Jana, Česká Lípa



The celebration of the 130<sup>th</sup> anniversary of the 1<sup>st</sup> Surgical Department was also attended by its emeritus Head, Prof. Vladimír Baláš. (Left Prof. Zdeněk Krška, middle Prof. Vladimír Baláš)

#### **EVALUATION OF TUITION BY STUDENTS**

Evaluation of tuition by the students was marked by some substantial changes in the academic year 2005–2006, as it was done electronically for the first time. In the following years this was repeated under the same conditions, and at the same time the previous year's results were analyzed. Since the academic year 2007–2008 the evaluation has been performed through the form of electronic data collection and processing within the student information system (SIS). In the academic year 2011–2012 the data collection was commenced in October 2011 and finished in October 2012. The Dean's Board dealt with the evaluation several times, and the final report was discussed in the Academic Senate of the Faculty as well.

The questionnaire in electronic form, incorporated in the Student Information System (SIS), which facilitated the students' access to the forms for evaluation of particular subjects and institutions, has been left virtually unchanged on purpose, so that results of the evaluation can be compared with the year before. One major change was giving the chance to evaluate the Department of Students' Affairs and the Faculty library with its resource room. The academic community is informed of the results of the evaluation on the Faculty's web pages as well as through direct information for all Faculty units (whose Heads have received a complete survey of evaluation of their institution and staff) and relevant bodies of the Faculty. The main advantage of this system is undoubtedly the unified pattern of the forms, and therefore the possibility of comparison between particular units (some questions being naturally specific for theoretical and clinical fields).

Besides this evaluation, some "local" questionnaires survive, prepared and distributed to students by particular Faculty units either during the study or after the completion of the respective subject. Their advantage is the fact that they can be "tailored" to the specific needs of tuition at the given institution. And, last but not least, chat pages have arisen on the websites of some Faculty institutions and quickly gained popularity. Their main advantage is, above all, their swiftness, flexibility and interactivity. This way the management of particular units can deal with the students' opinion virtually immediately and solve any possible problems in a very short time. This is probably the way that may prove most effective in the coming years: as the experience has shown, it enables not only the students' immediate response to the problem but also their discussion of the problem. Then the variety of attitudes among the students can be seen much better and - above all - much quicker, which will facilitate a better and quicker solution of problems on the teachers' part, considering the students' majority opinion rather than just an individual's view.

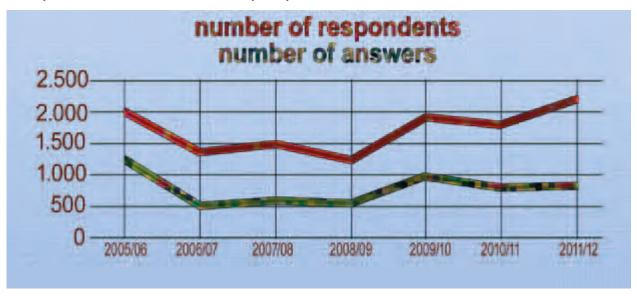
#### General evaluation of the 2010-2011 survey

The number of students taking part in the evaluation has stabilized in the past few years, while the number of verbal comments arose up to 2,100 and total rating of the Faculty and most of its particular units increased again, like in the last year. Both these facts are pleasing: they mean that the students' interest in the evaluation as well as their confidence in its importance do not decrease.

Also the verbal comments show some positive trend; typical examples are the Surgical Department of the First Faculty of Medicine and Bulovka Hospital (complaints of teachers' attitude to students), the Institute of Pathology (complaints of the lack of quality study texts) or the Institute of Medical Biochemistry (complaints of the poor technological support, quality and equipment of the classrooms), or general complaints of the poor standard of cloakrooms and poor access to them. Perhaps one persisting problem is the fact that the number of evaluating students from the higher years of study is lower, and thereby the statistical relevance of the scores for clinical subjects and clinician teachers is reduced. One of the reasons is distribution of the students among clinical institutions in smaller groups, where the number of students who meet a particular teacher is smaller than in the first two or three years of study.

The **response from the units** and particular staff members was both in writing and on the phone, as every year the Heads of the units are informed in writing about the evaluation and encouraged to respond and resolve the complaints. Their statements contain possible explanations of the negative outcome of the evaluation, as seen by the unit or teacher, often with substantiated criticism concerning statistical irrelevance and element of subjectivity in the evaluation, and sometimes expressing criticism towards the students. However, it is important that these responses also involve some proposals of future solutions to eliminate some reasons for negative evaluation. This year, however, the Dean is going to see representatives of those units that received poor evaluation in order to check on some students' comments that have not been explained adequately in the units' responses.

Prof. MUDr. Otomar Kittnar, CSc. Vice-Dean for International Students and Social Affairs Development in the total number of students participation in evaluation



#### Development in the Faculty's rating in the last seven years



#### POSTGRADUATE DOCTORAL STUDIES IN BIOMEDICINE

Doctoral study programmes in biomedical sciences (hereafter "PhD. programmes") were founded pursuant to the agreement of the three medical faculties in Prague and the Faculty of Natural Science of Charles University in 1992. The aims were:

- through the establishment of joint Field Boards, to stop simultaneous creation of boards of the same profile at all the above faculties and thereby prevent fragmentation of the educational process;
- considering the existence of a great concentration of institutions of biomedical research beyond Charles University (particularly the institutes of the Academy of Sciences and research institutes of the Ministry of Health), to enable these institutions to become centres of education for PhD. programmes as well:
- to convince representatives of clinical institutions of the necessity of experimental laboratory training in theoretical and preclinical fields;
- to promote quality in PhD. programmes through establishing the necessary criteria for defence of doctoral theses.

PhD. programmes are implemented in accordance with the Act of Schools of Higher Education and internal regulations of Charles University and their faculties and based on the general agreement of co-operation in implementation of study programmes of 23<sup>rd</sup> April 1997 and agreement of consortium between Charles University and the Academy of Sciences of the Czech Republic of 26<sup>th</sup> June 1997.

## DOCTORAL STUDY PROGRAMMES AND THE CHAIRPERSONS OF THE RESPECTIVE FIELD BOARDS IN 2012

- Molecular and Cellular Biology, Genetics and Virology Prof. RNDr. Stanislav Zadražil, DrSc., Faculty of Natural Science, Prague
- Cell Biology and Pathology

Prof. RNDr. Ivan Raška, DrSc., First Faculty of Medicine, Prague

- Biomedical Informatics
  - Prof. RNDr. Jana Zvárová, DrSc., First Faculty of Medicine, Prague
- Developmental and Cell Biology
  - Doc. RNDr. Jan Černý, Ph.D., Faculty of Natural Science, Prague
- · Biochemistry and Pathobiochemistry
- Prof. MUDr. Jiří Kraml, DrSc., First Faculty of Medicine, Prague
- Human Physiology and Pathophysiology
- Prof. MUDr. Jaroslav Pokorný, DrSc., First Faculty of Medicine, Prague
- Immunology
  - Doc. RNDr. Vladimír Holáň, DrSc., Faculty of Natural Science, Prague
- Microbiology
  - Doc. RNDr. Ivo Konopásek, CSc., Faculty of Natural Science, Prague
- Neurosciences
- Prof. MUDr. Karel Šonka, DrSc., First Faculty of Medicine, Prague
- Pharmacology and Toxicology Prof. MUDr. Sixtus Hynie, DrSc., First Faculty of Medicine, Prague
- Medical Biophysics

Prof. MUDr. RNDr. Jiří Beneš, DrSc., First Faculty of Medicine, Prague

Parasitology

Prof. RNDr. Jaroslav Kulda, CSc., Faculty of Natural Science, Prague

Experimental Surgery

Prof. MUDr. Jaroslav Živný, DrSc., First Faculty of Medicine, Prague

• Preventive Medicine

Doc. MUDr. Alexander M. Čelko, CSc., Third Faculty of Medicine, Prague

Gerontology

Prof. MUDr. Eva Topinková, CSc., First Faculty of Medicine, Prague

Psychology

Prof. MUDr. Jiří Raboch, DrSc., First Faculty of Medicine, Prague

Bioethics

Doc. MUDr. PhDr. Jan Payne, Ph.D., First Faculty of Medicine, Prague

- History of Medicine
  - Prof. PhDr. Milada Říhová, CSc., First Faculty of Medicine, Prague
- Imaging Techniques in Medicine
  - Prof. MUDr. Jan Daneš, DrSc., First Faculty of Medicine, Prague
- Specialization in health care Addictology
   Prof. PhDr. Michal Miovský, Ph.D., First Faculty of Medicine,
   Prague
- Biomechanics

Doc. PaeDr. Karel Jelen, CSc., Faculty of Physical Culture and Sport, Prague

The content matter and organization of studies in particular study programmes are provided by joint field boards; these are guarantors of quality of particular study programmes in doctoral studies. Their members are appointed by the Rector at the suggestion of deans of the faculties and the other participating institutions. The chairperson and vice-chairs are elected by the board from among its members. PhD. programmes are directed by the Co-ordinating Council. Members of the Co-ordinating Council of PhD. programmes are appointed and deposed jointly by the Rector and the President of the Academy of Sciences of the Czech Republic to the proposals by deans of particular faculties of Charles University and managers of other institutions involved. The other members of the Co-ordinating Council are the chairs of the Field Boards. The chairperson and vice-chairs are elected by the Council from among its members.

The chairperson summons and directs the proceedings of the board and represents it in negotiations with the representative bodies of the particular faculty as well as in sessions of the Coordinating Council of PhD. programmes. The scope of competencies of the field board ensues from the valid version of the Act on Schools of Higher Education.

In December 2011, a very detailed in-depth evaluation of the doctoral study programmes was performed at the First Faculty of Medicine, as required by the Questionnaire of the Accreditation Board of the Ministry of Education, Youth and Sports. This evaluation was done by a task working team, established by the Accreditation Board of the Ministry of Education, Youth and Sports. This team stated that the PhD. programmes at the First Faculty of

Medicine are implemented in accordance with the given accreditations and it arrived to the following conclusions:

- Quality education has been provided for 19 years, and its standard has not been doubted by anyone.
- The field boards of the PhD. programmes accepted the proposals for a common standard in quality of the published papers, with the topic dealt with in the dissertation thesis at the level of two publications in journals with the impact factor, if the student is the first author of one of them and the total IF of the journal is higher than 1.
- In the way of tuition and evaluation of the quality of the PhD. alumni, standards compatible with postgraduate biomedical studies in advanced European countries have been achieved.
- Even a great number of students studying at a time are managed successfully and with the high standard maintained, through the engagement of experts also beyond the Faculty, particularly from the institutes of the Academy of Sciences and research institutes of the Ministry of Health.
- The quality of the dissertation theses defended at the Faculty is testified by their acknowledgement in the professional and scientific community through prestigeous prizes for the best alumni of the PhD. programmes.
- The students in the PhD. programmes alone give a very positive response on the environment created by the Faculty in implementation of the programmes.

The following part includes the survey of programmes of postgraduate doctoral studies; the list of chairpersons of particular Field Boards at the First Faculty of Medicine in 2012; the survey of accredited doctoral study programmes taught in Czech and English, including the time of validity of accreditation. The Annual Report also includes the survey of numbers of students at the Faculty units by 30th November 2012; the survey of doctoral exams and doctoral theses defended in 2012; the survey of alumni of doctoral studies at particular Faculty units by 31st December 2012; the survey of students admitted and theses defended in doctoral studies at the First Faculty of Medicine in the past 5 years (2008–2012); and a chart to visualize the conditions for admission to doctoral study programmes.

## DOCTORAL STUDY PROGRAMMES ACCREDITED IN CZECH AND VALIDITY OF THE ACCREDITATION

Biochemistry and Pathobiochemistry	01 Mar 2017
Cell Biology and Pathology	01 Mar 2017
Biomedical Informatics	31 Dec 2020
History of Medicine	31 Mar 2016
Experimental Surgery	31 Dec 2020

Pharmacology and Toxicology	31 Dec 2020
Human Physiology and Pathophysiology	31 Dec 2020
Gerontology	31 Dec 2020
Immunology	31 Dec 2020
Medical Biophysics	01 Mar 2017
Bioethics	31 Dec 2016
Microbiology	30 Apr 2016
Molecular and Cellular Biology, Genetics	
and Virology	31 Dec 2020
Neurosciences	31 Dec 2020
Parasitology	30 Apr 2016
Preventive Medicine	31 Dec 2020
Psychology	31 Dec 2020
Developmental and Cellular Biology	01 Mar 2017
Imaging Techniques in Medicine	01 Aug 2015
Specialization in health care – Addictology	31 July 2016
Biomechanics	31 Dec 2013

## DOCTORAL STUDY PROGRAMMES ACCREDITED IN ENGLISH AND VALIDITY OF THE ACCREDITATION

Biochemistry and Pathobiochemistry Biomedical Informatics Cell Biology and Pathology Developmental and Cell Biology History of Medicine Experimental Surgery	01 Mar 2017 31 Dec 2020 30 Apr 2016 01 Mar 2017 31 Mar 2016 31 Dec 2020
Gerontology	31 Dec 2020
Human Physiology and Pathophysiology	01 Mar 2017
Immunology	31 Dec 2020
Medical Biophysics	01 Mar 2017
Microbiology	30 Apr 2016
Molecular and Cellular Biology, Genetics	
and Virology	30 Apr 2017
Neurosciences	31 Dec 2020
Parasitology	30 Apr 2016
Pharmacology and Toxicology	01 Mar 2017
Preventive Medicine	31 Dec 2020
Psychology	31 Dec 2020
Imaging Methods in Medicine	31 Dec 2016
Bioethics	31 Dec 2016
Specialization in health care – Addictology	31 July 2016
Biomechanics	31 Dec 2013

Prof. RNDr. Libuše Kolářová, CSc. Vice-Dean for Grant Projects and Development of the Faculty and Postgraduate Doctoral Studies Survey of the number of students in the doctoral study programmes at particular Faculty institutions (figures by 30th November 2012)

Survey of the number of students in the doctoral study programmes at particular Faculty institution			
Name of the institution	Full-time	Combined	Total
Institute of Anatomy	5	3	8
Institute of Biochemistry & Experimental Oncology	6	4	10
Institute of Physiology	6	13	19
Institute of Biology and Medical Genetics	3	5	8
Institute of Biophysics and Informatics	6	4	10
Institute of Pathological Physiology	13	26	39
Institute of Pharmacology	7	6	13
Institute of Hygiene and Epidemiology	2	13	15
Institute for History of Medicine and Foreign Languages	2	13	15
Institute for Humanitarian Studies in Medicine	4	8	12
Institute of Pathology	0	1	1
Institute of Nuclear Medicine	1	3	4
Institute of Immunology and Microbiology	9	7	16
Institute of Forensic Medicine and Toxicology	2	2	4
Institute of Sports Medicine	0	2	2
Institute of Sexology	2	15	17
Institute of Inherited Metabolic Disorders	10	10	20
Institute of Histology and Embryology	1	0	1
Institute of Cell Biology	5	2	7
Institute of Medical Biochemistry & Laboratory Medicine	9	31	40
Department of Radiodiagnostics at Bulovka TH	0	3	3
Department of Orthopaedics at Bulovka TH	0	4	4
Surgical Department at Bulovka TH	0	5	5
Department of Plastic Surgery	0	3	3
Department of Gynaecology and Obstetrics at Bulovka TH	3	3	6
1 <sup>st</sup> Medical Department	1	7	8
Department of Nephrology	4	12	16
2 <sup>nd</sup> Medical Department	6	26	32
3 <sup>rd</sup> Medical Department	18	14	32
4 <sup>th</sup> Medical Department	2	11	13
Department of Occupational Medicine	0	3	3
Department of Pneumology at Thomayer Hospital	2	0	2
Department of Dermatology and Venereology	0	1	1
Department of Geriatrics	1	2	3
Department of Neurology	17	25	42
Department of Psychiatry	29	44	73
Department of Radiodiagnostics	0	2	2
Department of Oncology	4	7	11
Department of Rehabilitation Medicine	0	7	7
Department of Rheumatology	4	6	10
Department of Paediatrics & Adolescent Medicine	12	14	26
1st Surgical Department	0	5	5
3 <sup>rd</sup> Surgical Department	1	7	8
2 <sup>nd</sup> Surgical Department	0	10	10
Department of Anaesthesiology and Resuscitation		16	16
Department of Arraestresiology and Resuscitation		5	10
Department of Urology	5	6	6
Department of biology  Department of ENT	4	5	9
	1	2	3
Department of Orbitalmalogy			
Department of Ophthalmology	2	6	8

Institute of Clinical and Experimental Stomatology	4	6	10
Department of Oral, Mandibular and Facial Surgery		10	17
Department of Gynaecology and Obstetrics	6	19	25
Dept. of Infectious & Tropical Diseases at Bulovka TH	1	6	7
Department of Neurosurgery at Central Military Hospital	3	3	6
Institute of Clinical and Experimental Haematology	2	11	13
Institute of General Medicine		2	2
Department of Ophthalmology at Central Military Hospital		2	2
Department of Addictology		1	4
Institute of Radiation Oncology		2	2
Surgical Department at Thomayer Hospital		1	1
Medical Department at Central Military Hospital	0	4	4
Organizational units of First Faculty of Medicine – total	235	496	731

#### Doctoral State Examinations passed in 2012

Surname and first name	Degree	Field	Date of exa- mination
Argalácsová Soňa	MUDr.	Human Physiology and Pathophysiology	05 Dec 2012
Bakhouche Hana	PharmDr. Mgr.	Medical Biophysics	06 June 2012
Bartůšková Ludmila	MUDr. Mgr.	Molecular and Cellular Biology, Genetics and Virology	22 May 2012
Bezdíček Ondřej	Mgr.	Biochemistry and Pathobiochemistry	02 Jan 2012
Břešťák Miroslav	MUDr.	Experimental Surgery	04 Apr 2012
Čuřík Nikola	Mgr.	Preventive Medicine	16 Feb 2012
Drábek Tomáš	MUDr.	Biomedical Informatics	04 June 2012
Dubský Michal	MUDr.	Experimental Surgery	12 Jan 2012
Farár Vladimír	PharmDr.	Human Physiology and Pathophysiology	12 Apr 2012
Fík Zdeněk	MUDr.	Human Physiology and Pathophysiology	07 Nov 2012
Forgáčová Katarína	Mgr.	Biochemistry and Pathobiochemistry	15 Mar 2012
Hanzelka Tomáš	MUDr.	Biochemistry and Pathobiochemistry	18 Sep 2012
Hartmannová Hana	Mgr.	Biochemistry and Pathobiochemistry	04 Dec 2012
Holubová Martina	Mgr.	Human Physiology and Pathophysiology	12 Sep 2012
Hoskovec David	MUDr.	Molecular and Cellular Biology, Genetics and Virology	03 Oct 2012
Hronová Karolína	MUDr.	Human Physiology and Pathophysiology	10 Dec 2012
Hynek Martin	MUDr.	Biomedical Informatics	05 June 2012
Kašparová Dita	MUDr.	Preventive Medicine	12 Dec 2012
Kosák Mikuláš	MUDr.	Pharmacology and toxicology	14 Apr 2012
Kotulák Tomáš	MUDr.	Molecular and Cellular Biology, Genetics and Virology	20 Sep 2012
Kovářová Nikola	Mgr. Bc.	Medical Biophysics	12 Apr 2012
Král Aleš	MUDr.	Psychology	24 Jan 2012
Kratochvílová Hana	Mgr.	Biochemistry and Pathobiochemistry	10 Oct 2012
Król Petra	MUDr.	Neurosciences	15 Mar 2012
Krupková Michaela	Mgr.	Molecular and Cellular Biology, Genetics and Virology	04 Dec 2012
Kryštůfková Eva	MUDr.	Human Physiology and Pathophysiology	17 May 2012
Kulhánek Tomáš	Mgr.	Preventive Medicine	05 June 2012
Kytnarová Jitka	MUDr.	Human Physiology and Pathophysiology	23 May 2012
Lekic Nataša	PharmDr.	Biochemistry and Pathobiochemistry	06 June 2012
Lorková Lucie	Ing.	Cell Biology and Pathology	05 Sep 2012
Pavlíková Gabriela	MUDr.	Experimental Surgery	18 Sep 2012
Pěč Ondřej	MUDr.	Biochemistry and Pathobiochemistry	17 July 2012
Petr Tomáš	Mgr.	Experimental Surgery	11 Apr 2012
Petrásek Tomáš	Mgr.	Pharmacology and toxicology	02 Jan 2012
Prakash Shankaran		Human Physiology and Pathophysiology	05 Sep 2012

Pytlík Robert	MUDr.	Developmental and Cell Biology	25 June 2012
Quinn V John Michael	MUDr.	Biochemistry and Pathobiochemistry	10 Dec 2012
Rácz Beáta	MUDr.	Biochemistry and Pathobiochemistry	16 Feb 2012
Rajčanová Michaela	Mgr.	Human Physiology and Pathophysiology	10 Oct 2012
Raška Otakar	MUDr.	Human Physiology and Pathophysiology	31 May 2012
Ryska Ondřej	MUDr.	Biochemistry and Pathobiochemistry	30 May 2012
Sameh Hussein Farrag Mohamed	MUDr.	Molecular and Cellular Biology, Genetics and Virology	24 Jan 2012
Skalský Ivo	MUDr.	Experimental Surgery	04 Apr 2012
Světlík Svatopluk	Ing.	Human Physiology and Pathophysiology	24 Oct 2012
Šafránková Hana	MUDr.	Biochemistry and Pathobiochemistry	27 Sep 2012
Šaňková Barbora	Mgr.	Biochemistry and Pathobiochemistry	04 Oct 2012
Šillerová Tereza	Mgr.	Human Physiology and Pathophysiology	24 Oct 2012
Škrha Jan	MUDr.	Molecular and Cellular Biology, Genetics and Virology	05 Dec 2012
Tomčík Michal	MUDr.	Biomedical Informatics	17 May 2012
Toušková Věra	MUDr.	Biomedical Informatics	28 June 2012
Trylčová Jana	RNDr.	Psychology	12 Apr 2012
Ušiaková Zuzana	MUDr.	Human Physiology and Pathophysiology	17 Oct 2012
Valach Jaroslav	MUDr.	Medical Biophysics	23 May 2012
Vargová Karina	Mgr.	Molecular and Cellular Biology, Genetics and Virology	14 June 2012
Vondráčková Alžběta	Mgr.	Biochemistry and Pathobiochemistry	10 Oct 2012
Vošahlíková Miroslava	Ing.	Experimental Surgery	12 Sep 2012
Wohlfahrt Petr	MUDr.	Preventive Medicine	12 Apr 2012
Zidkova Anastassiya	Mgr. Bc.	Biomedical Informatics	05 Sep 2012
Zvára Karel	Ing.	Experimental Surgery	31 July 2012
Zvolský Miroslav	MUDr.	Human Physiology and Pathophysiology	31 July 2012
Žmolíková Jana	Mgr.	Human Physiology and Pathophysiology	22 May 2012



Biological Material Bank at the Institute of Pathology of the First Faculty of Medicine

Dissertation theses defended in the doctoral study programmes in 2012

Dissertation theses de	rended in th	e doctoral study programm	ies in 2012			
Surname and first name	Degree	PhD. study programme	Date of defence	Title of the thesis		
Balážiová Eva	MUDr.	Biochemistry and Pathobiochemistry	05 Dec 2012	Definition of expression pattern of "DASH system" in transformed glial cells, co-expression of protein of activated fibroblasts and dipeptidylpeptidase-IV.		
Burianová Lucie	MUDr.	Human Physiology and Pathophysiology	14 June 2012	Study of clinical influence of various forms of cardiac resynchronization therapy in patients with chronic cardiac failure		
Buzková Helena	PharmDr.	Pharmacology and toxicology	24 Oct 2012	Incidence of selected genetic polymorphisms of cytochrome P450 in Czech population and influence of genotype CYP2C9 on hypolipidaemic action of fluvastatin		
Černý Dalibor	PharmDr.	Pharmacology and toxicology	24 Oct 2012	Study of intracellular signal molecules of carbon monoxide and nitrogen monoxide in hepatocytes in connection with hepatoto-xic and hepatoprotective effects of selected substances		
Čuřík Nikola	Mgr.	Human Physiology and Pathophysiology	28 June 2012	Transcription factor PU.1 as the goal of differentiation therapy myelodysplastic syndrome with 5-azacytidine		
Dudová Iva	MUDr.	Psychology	22 May 2012	Connection of olfactory functions and psychopathology in patients with an autistic spectre disorder		
Ďuricová Dana	MUDr.	Human Physiology and Pathophysiology	14 June 2012	Clinical and genetic predictors of dependence on therapeutic drugs in idiopathic intestinal inflammations		
Ďurovcová Viktória	MUDr.	Human Physiology and Pathophysiology	15 Nov 2012	Physiological and pathophysiological aspects of some selected endocrine disorders: Connection with metabolism of adipose tissue and insulin resistence		
Flemr Matyáš	Ing.	Developmental and Cell Biology	03 May 2012	Messenger RNA stability and microRNA activity in mouse oocytes		
Florianová Martina	Mgr.	Molecular and Cellular Biology, Genetics and Virology	05 Sep 2012	Molecular genetic analysis of causes of selected heritable forms of colorectal polyposis		
Glier Hana	Mgr.	Molecular and Cellular Biology, Genetics and Virology	17 Oct 2012	Expression and function of cellular prion protein in blood cells		
Hippmann Radek	MUDr.	Biomedical Informatics	24 Jan 2012	Voice-operated electronic dental cross		
Hnízda Aleš	Ing.	Biochemistry and Pathobiochemistry	13 June 2012	Molecular mechanisms in homocystinuria: spatial arrangement of human cystathionine B-synthase		
Hollá Kateřina	Mgr.	Psychology	17 July 2012	Sexual dysfunctions in Czech women		
Horová Eva	MUDr.	Human Physiology and Pathophysiology	06 Dec 2012	Microvascular reactivity and function of endothelium on diabetes mellitus and other endocrine disorders		
Hrbáč Tomáš	MUDr.	Neurosciences	03 Sep 2012	Carotic stump syndrome		
Hrdý Jiří	RNDr.	Immunology	20 Sep 2012	Immunologic Characteristics of Cord Blood in Children with Increased Risk of Allergy Development Preventive Use of Probiotics		
Hroudová Jana	Mgr.	Neurosciences	24 Sep 2012	Effects of antidepressants and depressive disorders on mitochondrial functions		
Jansa Pavel	MUDr.	Human Physiology and Pathophysiology	15 Mar 2012	Some aspects of pathophysiology of pulmonary arterial hypertension and its incidence in the Czech Republic		
Jiráková Klára	Mgr.	Parasitology	07 June 2012	Cell cycle and differentiation in Giardia Intestinalis		
Kalvínská Eva	MUDr.	Bioethics	26 June 2012	Existential analytic concept of sense of life and its importance for care of terminally ill and dying patients in health care facilities		
Kalvoda Jan	MUDr.	Experimental Surgery	12 Sep 2012	Vitreoretinal boundary in relation to surgical treatment of macular conditions		
Kotková Petra	PhDr.	Psychology	22 May 2012	Sexual functions of women with Parkinson's disease		
Kovárník Tomáš	MUDr.	Human Physiology and Pathophysiology	12 Jan 2012	Regression of coronary atherosclerosis in hypolipidaemic therapy		
Kramář Filip	MUDr.	Molecular and Cellular Biology, Genetics and Virology	05 Sep 2012	Instability of the genome in brain tumour cells: Correlation of clinical, morphological and molecular-cytogenetic data		
Kříž Pavel	MUDr.	Biomedical Informatics	24 Jan 2012	System to facilitate decision-making in dental implantology – quality of life in patients with implants		
Machovcová Alena	MUDr.	Preventive Medicine	20 Sep 2012	Prevalence of contact hypersensitivity in children in the Czech Republic		
Mohelníková Duchoňová Beatrice	MUDr.	Preventive Medicine	23 May 2012	Monitoring of genetic factors influencing the risk of occurrence and development of colorectal and pancreatic carcinomas		

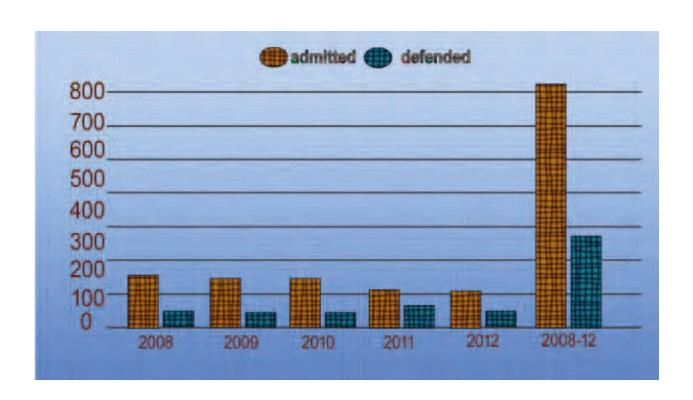
Muravská Alexandra	RNDr.	Biochemistry and Pathobiochemistry	11 Apr 2012	Proteins in pregnancy: Molecular biological and biochemical analysis
Nawková Lucie	MUDr.	Psychology	19 June 2012	The picture of mental illness in the print media in three Central European countries
Nieblerová Jiřina	MUDr.	Experimental Surgery	12 Sep 2012	Evaluation of stability of osteosynthesis following sagittal osteotomy of a ramus of the mandible
Oganessian Edgar	MUDr.	Preventive Medicine	20 Sep 2012	Alimentary intake of fluoride in preschool children as part of prevention of dental caries
Ondrušová Jiřina	MUDr.	Gerontology	22 Mar 2012	Feeling of purpose in elderly age
Pavlíčková Jana	MUDr.	Neurosciences	17 Sep 2012	Genetic and clinical aspects of the restless legs syndrome
Prusíková Martina	MUDr.	Preventive Medicine	04 July 2012	Familial hyperlipoproteinaemia and other risk factors in cardio- vascular conditions in men with erectile dysfunction
Raška Otakar	MUDr.	Cell Biology and Pathology	27 Sep 2012	Orphan Nuclear Receptor TLX (NR2E1) in Regulation of Cell Reproduction and Differentiation
Rašková Mária	MUDr.	Human Physiology and Pathophysiology	18 Oct 2012	Circadian rhythm of parathormone and bone re-modelling: implications for treatment of osteoporosis with teriparatide (parathormone [1-34])
Říha Hynek	MUDr.	Human Physiology and Pathophysiology	27 Sep 2012	Influence of inhalation and intravenous anaesthetics on resistance of cardiac muscle to lack of oxygen
Segeťová Markéta	MUDr. Human Physiology and Pathophysiology		16 Feb 2012	Therapeutic strategy for ventricular tachycardia following myocardial infarction and in other structural cardiac conditions: Arrhythmic storm.
Serranová Tereza	Serranová Tereza MUDr. <i>Neurosciences</i>		17 Sep 2012	The effects of deep brain stimulation of the subthalamic nucleus on emotional and motivational processing in Parkinson's disease patients
Szabo Pavol	Mgr.	Cell Biology and Pathology	31 May 2012	Glycobiology of head and neck tumours
Šanda Pavel	Mgr.	Biomedical Informatics	18 Oct 2012	Information processes in neurons
Ševčík Jan	Mgr.	Biochemistry and Pathobiochemistry	24 Oct 2012	The functional in vitro analysis of the BRCA1alternative splicing variants
Šmigová Jana	Mgr.	Cell Biology and Pathology	20 Sep 2012	The relationship between higher order chromatin structure and gene silencing
Šnejdrlová Michaela	MUDr.	Gerontology	10 Oct 2012	Relation of apolipoprotein E polymorphim to functional fitness of the elderly
Štuka Čestmír	RNDr.	Biomedical Informatics	31 July 2012	Success in study from the aspect of modern methods of data analysis
Švarcová Jana	Mgr.	Biochemistry and Pathobiochemistry	18 Sep 2012	Anti-cytoskeletal antibodies in patients with multiple sclerosis and other neurologic conditions
Uher Tomáš	MUDr.	Psychology	22 May 2012	Psychoneuroimmunology of alexithymia
Varga Martin	MUDr.	Experimental Surgery	10 Oct 2012	Allogeneic graft in reconstruction vascular surgery: Use of immunosupression in experiment.
Vítková Magda	MUDr.	Human Physiology and Pathophysiology	06 Dec 2012	Thrombophilia in pregnancy
Vojtěch Zdeněk	MUDr.	Neurosciences	05 Nov 2012	Alternative ways of surgical treatment for mesiotemporal epi- lepsy
Vojtová Lucie	Ing.	Biochemistry and Pathobiochemistry	14 Feb 2012	Study of changes in patients with nephritic syndrome and Anderson-Fabry disease
Zacharovová Klára	Mgr.	Cell Biology and Pathology	27 Sep 2012	Diagnostic contribution to intervention models of type 1 diabetes mellitus treatment
Žáčková Tamara	MUDr.	Human Physiology and Pathophysiology	28 June 2012	Use and importance of 3D ultrasound scanning in assisted reproduction

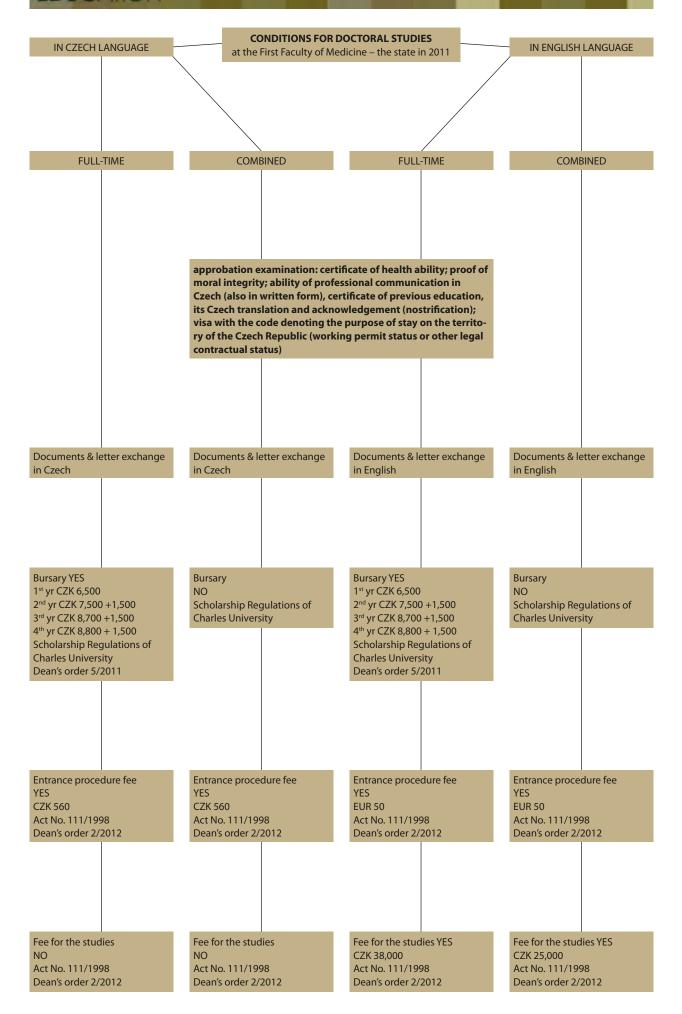
Survey of the number of students completing doctoral programmes at particular units of the First Faculty of medicine by 31st December 2012

The training Faculty institution	Number of alumni			
1st Medical Department	1			
Department of Infectious and Tropical Diseases at Bulovka Teaching Hospital	1			
3 <sup>rd</sup> Medical Department	6			
2 <sup>nd</sup> Medical Department	2			
Department of Neurology	3			
Department of Psychiatry	3			
Institute of Pathological Physiology	1			
Department of Occupational Medicine	1			
Institute of Pharmacology	2			
Institute of Pathology	1			
Institute of Anatomy	1			
Institute of Biology and Medical Genetics	1			
Institute of Cell Biology and Pathology	1			
Institute of Clinical and Experimental Stomatology	1			
Department of Oral, Mandibular and Facial Surgery	1			
Institute of Biochemistry and Experimental Oncology	2			
Institute for Humanitarian Studies in Medicine	1			
Institute of Immunology and Microbiology	2			
Department of Neurosurgery at Central Military Hospital	1			
Institute of Sexology	2			
Institute of Inherited Metabolic Disorders	2			
Institute of Clinical Biochemistry & Laboratory Medicine	5			
TOTAL	41			

Number of students admitted and dissertation theses defended in the doctoral study programme at the First Faculty of medicine in the past five years (2008–2012)

Year	2008	2009	2010	2011	2012	2008-2012	
Admitted	174	172	172	141	134	793	
Defended	56	64	57	76	54	307	








The special guest to the Chair for Faust was Prof. Jan Borovanský, a prominent representative of the fields of biochemistry and pathobiochemistry



The traditional festival in students' life, Student Fair, organized by the Students' Union of Charles University, took place at the Albertov campus area to start off a new academic year

# SCIENCE AND RESEARCH



#### SCIENCE AND RESEARCH, GRANT AGENDA

The scientific efficiency of the First Faculty of Medicine of Charles University is the base of its prominent position among research institutions in the Czech Republic. The First Faculty of Medicine is the largest medical and educational complex, and scientific research in the sphere of biomedicine is one of its basic objectives. Since 2007, when this evaluation started, the First Faculty of Medicine has kept the first position among medical faculties in the country and permanently maintained its standing within the top ten most efficient institutions of all (in terms of RIV points scoring), regardless of the changes in methodology of evaluation of results of scientific work. Furthermore, the success of the Faculty's scientific activities is enhanced by co-operation with joint

institutions, in particular with those of the General Teaching Hospital in Prague, as this hospital has permanently kept the top standing in science among teaching hospitals and other institutions in the province of the Ministry of Health. Therefore, in terms of efficiency in science, the First Faculty of Medicine surpasses even the production of the institutions of the Academy of Sciences of the Czech Republic that focus on physiological, medical od molecular genetic disciplines, and often in multiples.

At the First Faculty of Medicine, science and research is considered as one of the factors that are sine qua non for educational competence of the school as well as for the atmosphere of critical and creative thinking. Moreover, scientific work in theoretical and

applied branches is of critical importance for the quality and standards of health care; it is science that makes the difference between ordinary health care facilities from top quality clinical facilities that represent excellence in the respective fields. Also the number of patents applied for at the national as well as international level by teams from our Faculty has been increasing.

Institute of Biochemistry and Experimental Oncology of the First Faculty of Medicine was, as part of the Joint Laboratory for Biology of Cancer Cells together with the Institute of Physiology of the Academy of Sciences of the Czech Republic, selected for an international audit of the system of research, development and innovation in the Czech Republic (for the period of 1993-2009). This was about an individual national project called "International audit of the VaVal system in the Czech Republic and implementation of its results in strategic documents" which was performed by the Ministry of Education, Youth and Sport under the operation programme Education for Competitiveness. The work on the project was completed in 2012. The audit was done by an international consortium led by Technopolis Group. Experts from our Faculty (Prof. Aleksi Šedo) were part of the team of independent experts to judge the final report.

In 2012, there was a crucial change in institutional funding of scientific and reserch activities at the First Faculty of Medicine. Financing proportional to research concepts was stopped; in the year in question, the only research concept continued was that of Prof. E. Růžička of the Department of Neurology, and the subsidy was 5.6 million Czech crowns. Institutional funding of scientific activities was implemented through the research projects PRVOUK (abbreviation



Prof. RNDr. Libuše Kolářová, CSc. Vice-Dean for Grant Projects

Survey of international projects at the First Faculty of Medicine of Charles University in 2012

Name of project	Type of instrument		
Neonatal European Study of Inhaled Steroids (NEUROSIS)	7 <sup>th</sup> Framework Programme		
Cancer Genomics of the Kidney (CAGEKID)	7 <sup>th</sup> Framework Programme		
Safety Evaluation of Adverse Reactions in Diabetes (SAFEGUARD)	7 <sup>th</sup> Framework Programme		
Anti-Biopharmaceutical Immunization: Predicktion and analysis of clinical relevance to minimize the risk (ABIRISK)	7 <sup>th</sup> Framework Programme		
A Randomized clinical trial to evaluate the effectiveness of a multi-modal intervention in older people with type 2 diabetes on frailty and quality of life: THE MID-FRAIL STUDY	7 <sup>th</sup> Framework Programme		
The Sugar Code: from (bio)chemical concept to clinics (GLYCOPHARM)	7 <sup>th</sup> Framework Programme		
EU-Dap TOT network: European Drug Abuse Prevention training of trainers network (EUDAP TOT)	PHEA		
European Family Empowerment: Improving family skills to prevent alcohol and drug related problems	PHEA		
Health Promotion for Young Prisoners (HPYP)	PHEA		
HIV Community-based testing practices in Europe (COBATEST)	PHEA		
Mental Health through Technology-enhaced Personalization of Care (PRO-YOUTH)	PHEA		
New methodological tools for policy and programme evaluation	PHEA		
Single Hub and Acess point for paediatric Rheumatology in Europe (SHARE)	PHEA		
Science for Prevention Academic Network (SPAN)	Lifelong learning programme		
Early-stage non-small cell lung cancer study (LUN)	World Health Organization		

Basic parameters of scientific activity at the First Faculty of Medicine 2000–2010

Financial and personnel support						Publications and their impact							
							specifically:						
							specifically:						
	Grant funds allotted in thousands CKR	Number of grant projects incl. those submitted in GT Hospital and MH	Total manpo- wer of the Faculty (converted to full-time positions)	Number of students in doctoral study programmes	Total number of publica- tions	Total number of authors	Mono- graphs and textbooks in Czech or English	Original expert and scien- tific publicati- ons and reviews	Original expert and scientific publications incl. reviews in journals with IF	Number of authors publishing in journals with IF	Total IF scores of the jour- nals in which the publicati- ons occured	Num- ber of citati- ons accor- ding to SCI	Number of authors quoted in SCI
2006	360,174	319 3	840.34 (98.97) <sup>1/</sup> (+220.92) <sup>2/</sup>	878	2,676	1,167	156	977	415	555	1,295	13,950	678
2007	355,500	313 4	833.56 (91.06) <sup>1/</sup> (+270.46) <sup>2/</sup>	912	2,712	1,127	255	861	495	547	1,531	11,440	682
2008	323,074	291 4	865.08 (62.91) <sup>1/</sup> (+281.69) <sup>2/</sup>	966	2,261	1,105	161	715	430	569	1,566	12,510	687
2009	393,480	337 4	882.13 (+85.68) <sup>1/</sup> (271.94) <sup>2/</sup>	1,003	2,146	1 099	135	704	468	577	1,345	14,058	735
2010	353,594	290 4	886.18 (+86.5) <sup>1/</sup> (276.17) <sup>2/</sup>	895	2,040	1,234	107	694	534	638	1,755	18,389	852
2011	386,762	312 4	931.88 (+62.7) <sup>1/</sup> (245.9) <sup>2/</sup>	927	2,211	1,297	163	697	489	639	1,483.7	20,020	891
2012	392,110	301 1	935.20 (+79.5) <sup>1/</sup> (+183.0) <sup>2/</sup>	906									

<sup>1/</sup> From grants

Total number of authors and publications – excluding abstracts

<sup>&</sup>lt;sup>2/</sup> From Research Concepts

standing for Programme of Development of Reasearch Organization of Charles University), which amounted 170.6 million Czech crowns, and further through specific university-level research with CZK 20.5 and through University Centres of Excellence (UNCE) with the total subsidy of 19.4 million Czech crowns.

As in the past years, the Faculty management considered the results of scientific work at the Faculty, evaluated according to internationally accepted standards, as one of the crucial criteria of promotion of our staff members as well as evaluation of particular clinical and theoretical units of the Faculty. The focus of compliance with the criteria connected with the academic progress of our staff strengthens the prestige of the professor posts achieved at the Faculty. The number of projects in international partnership is increasing. The orientation towards quality resulted in higher subsidies in institutional funding of science (the PRVOUK programmes) and higher success rates in obtaining prestigious UNCE programmes of Charles University. In either case, the Faculty acknowledges co-operation with its sister medical faculties and the Faculty of Natural Science of Charles University in Prague.

In 2012, evaluation of scientific and research activities at the First Faculty of Medicine changed in two important aspects, as suggested by its Academic Senate. The points (in the categories IF and BIBLIO) gained for the evaluated result of the given scientific publication are not evenly distributed among all authors any

more. Now one third of the total is given to the first author and another third of the points to the corresponding author while the remaining third is evenly shared by the other co-authors. Another crucial change concerned the weighting of particular segments evaluated, with higher scoring for publications in journals with an impact factor and for citations (in SCI). Recently, the proportion of scores for the segments evaluated has changed as follows – 3 to 2 to 1 for IF, SCI and BIBLIO respectively.

The Faculty management is conscious of the alarming problem of imbalance in earnings between the provinces of health care and education, resulting in disadvantage to top quality staff in the academic sphere compared to those physicians who are only engaged in clinical practice. In the coming years, another problem may well be keeping the present level of institutional funding for scientific activities. This support depends on production of RIV points gained by the Faculty staff during the previous five-year period of evaluation (2007–2011). Although the Faculty occupies the first position in RIV points among medical faculties in the Czech Republic, the relative scores per one workplace is nearly alarming. The finances gained for particular purposes and institutional funding of scientific activities approach one half of the Faculty's budget. Should science and research remain the basic economic sources for the Faculty after the expected cuts in subsidies on education, the efficiency of research and scientific activities must increase in the coming years, and the course must be

set for top quality results of scientific work

The above charts document the basic parameters of scientific work at the First Faculty of Medicine, including the financial support for science from grant projects, considering the staffing of the Faculty.

### Grant support of science and research

The grant projects run with the support of both national or international grant agencies cover all the scope of biomedical disciplines in terms of the topics. Numbers of the projects and resources of their financing are shown in the following charts. A positive fact is the high credit that the overwhelming majority of completed projects get in evaluation.

#### **Students' Scientific Conference**

On 10<sup>th</sup> May 2012, our Faculty held the traditional Students' Scientific Conference, the twelfth in line after 1989. This conference, in which 70 students took part, proceeded in two sections – undergraduate and postgraduate. The undergraduate section consisted of three parts – theoretical; clinical; and that reserved for non-medical fields (nursing, addictology etc.). The postgraduate section, in turn, was divided into the theoretical and clinical part. Due to the large number of participants, both the postgraduate sections had to be judged by several boards.

The presentations were evaluated in terms of the following (the maximum number of points given is shown in round brackets): scientific asset and knowledge



Prof. MUDr. Aleš Žák, DrSc. Vice-Dean for Scientific Activities

of the problem area (20 points), quality of the presentation (10 points) and the student's own contribution and independence of work (5 points). A presenter could therefore be given 35 points from the board of evaluators as a maximum.

Students' presentations were given in lecture halls of  $2^{nd}$  Medical Department (Eyselt Hall),  $1^{st}$  Surgical Department, the Department of Stomatology, the Small Lecture Hall of the Institute of Anatomy, and the lecture hall of the Department of Anaesthesiology, Resuscitation and Intensive Care.

The evaluating board for the theoretical part of the undergraduate section (Prof. Otomar Kittnar, Prof. Jiří Jonák, Dr. Běla Potužníková) awarded the prizes to two best presentations: to Study of functional impact of disorders due to mutations in catalytic sub-units of the complex of the 1st system of oxydative phosphorylation by Marie Rodinová, and to student Barbora Váchová for the paper Influence of ethacrynic acid on intracellular transport of vaccinia virus". An extraordinary prize was awarded by this board to Andrea Jadwiszczoková for her lecture "Influence of erythropoetin on cognitive functions in adult laboratory rats following a cerebrovascular accident".

In the clinical part of this section the evaluating board (Assoc. Prof. Debora Karetová, Prof. Terezie Fučíková, Assoc. Prof. Milada Kohoutová) decided to award one first prize for the best presentation – to Linda Bártů for her paper *Importance of genetic changes in children with acute lymphoblastic leukaemia (ALL)*. The extraordinary prize was awarded by this board to Jan Špaček for the presentation *Monitoring of immunological parameters in patients with hormone-dependant breast carcinoma*.

The evaluating board for non-medical fields 1 (Assoc. Prof. Petr Bartůněk, Ms Eva Marková, Assoc. Prof. Jan Živný, Dr. Monika Nevoralová) decided to award the first prize for the best presentation to Marek Macák fortise paper *Quantitative and qualitative indicators of dynamic structural properties of the personality in the Rohrschach method* and the extraordinary prize to Tomáš Kroček for his paper *Modelling of circulatory dynamics through acausal modelling tools*.

The evaluating board for the theoretical and pre-clinical part of the postgraduate section 1A (Prof. Miloš Grim, Assoc. Prof. Jan Bednár, Assoc. Prof. Dana Marešová) awarded the first prize for the best presentation to Jana Šmigová for her Ultrastructure of the "Polycomb body," defined by means of corellation optic and electron microscopy. The extraordinary prize was won by Dr. Ondřej Kodet for his paper Biological function of stromal fibroblasts from different tumours on the EM-G3 line of breast carcinoma. The evaluating board for the theoretical and pre-clinical part of the postgraduate section 1B (Assoc. Prof. Viktor Kožich, Assoc. Prof. MUDr. Ondřej Slanař, Assoc. Prof. RNDr. František Šmíd) also awarded one prize for the best presentation; Roman Vozdek won it for his paper Caenorhabditis elegans possesses four genes encoding cystathionine beta-synthase-related proteins with distinct role in H2S biology. The extraordinary prize was awarded by this board to Jana Česneková for her paper Role of human mitochondrial protease YME1L in biogenesis of the oxidation phosphorylation system.

The evaluating board for the theoretical and pre-clinical part of the postgraduate section 2A (Prof. Jiří Kraml, Assoc. Prof. Tomáš Honzík, Dr. Tomáš Navrátil) decided to award the first prize for the best presentation to Ľubica Ďuďáková for her paper *Role of* 

copper in keratoconus pathogenesis. No extraordinary prize was awarded in this section. The evaluating board for the theoretical and pre-clinical part of the postgraduate section 2B (Prof. Jiří Kraml, Assoc. Prof. J. C. Mukonkole Lubanda, Assoc. Prof. Robert Holaj) chose the paper New cardiovascular hormone oxytocin plays a regulatory role in the myocardium under standard conditions as well as following acute stress by Petr Škopek as the best. The extraordinary prize was won by Nataša Lekič for her paper Differential gene expression in xenobiotic hepatotoxicity and potential hepatoprotection.

The evaluating board for the theoretical and pre-clinical part of the postgraduate section 3A (Prof. Libuše Kolářová, Prof. Vladimír Bencko, Assoc. Prof. Jiří Vachtenheim) awarded the first prize for the best presentation to Dr. Jiří Hrdý for his paper *Influence of the Colinfant probiotic vaccine on proportionality and functional properties of regulatory cells in six-year-old children related to incidence of alergic diseases*. The extraordinary prize was won by John Quinn, MPH, MD for his paper *Public Health in War and Conflict*.

The evaluating board for the theoretical and pre-clinical part of the postgraduate section 3B (Assoc. Prof. Petr Pohlreich, Assoc. Prof. Karel Kupka, Assoc. Prof. Jan Klozar) awarded one first prize for the best presentation to Petra Barešová for her paper Bond of vIRF-3 protein coded by Kaposi sarkoma virus on Skp2 ubiquitin ligase and its influence on the function and stability of c-Myc oncoprotein. The extraordinary prize in this section was won by Markéta Jančíková for her presentation Detection and characterization of circulating tumour cells in patients with castration-resistant carcinoma of the prostate.

The evaluating board for the clinical fields of postgraduate section 1 (Assoc. Prof. Ivo Paclt, Prof. Martin Haluzík, Assoc. Prof. Jan Roth) awarded the first prize for the best presentation to Dr. Martin Černý for his Victimization of patients suffering from a schizophrenic-type disease. The extraordinary prize was won by Dr. Hana Turková for her paper Clinical, genetic and biochemical characteristics and results in patients with metastatic pheochromocytoma and paraganglioma observed at National Institutes of Health in the USA. The evaluating board for the clinical fields of postgraduate section 2 (Assoc. Prof. Miroslav Zeman, Dr. Lucie Muchová, Dr. Jitka Petanová) awarded the prize for the best presentation to Dr. Michal Tomčík for his lecture S100A4 is a novel mediator of TGF-β driven dermal fibrosis in systemic sclerosis. No extraordinary prize was awarded in this section. The evaluating board for the clinical fields of postgraduate section 3 (Prof. Miroslav Zeman, Assoc. Prof. Radan Brůha, Assoc. Prof. Jarmila Procházková, Assoc. Prof. Daniel Driák) awarded the prize for the best presentation to Dr. Kateřina Maxová, who presented the paper Quality of life after a surgery for descended pelvic organs. The extraordinary prize was awarded to the paper Hepatocellular carcinoma as indication for orthotopic liver transplantation, presented by Dr. Renáta Bartáková.

The award ceremony was held at the Academic Club in Faust House on  $5^{\text{th}}$  June 2011 at 3 p.m.

Prof. RNDr. Libuše Kolářová, CSc. Vice-Dean for Grant Projects

Prof. MUDr. Aleš Žák, DrSc. Vice-Dean for Scientific Activities

#### **2011 BIBLIOGRAPHY**

For several years, the Annual Report of the First Faculty of Medicine of Charles University in Prague has presented surveys of the data collected about publishing activities of the Faculty staff members and their statistical analysis concerning particular types of the documents. In 2011, the total of 2,211 items that fall into the categories under survey were published. The number of publishing authors from the First Faculty of Medicine was 1,297.

By the Dean's Order 10/2009, stating the list of organization units of the First Faculty of Medicine of Charles University as well as their official names, also in 2011 strictly only those publications (and their possible citations) have been listed that state the allegiance to the Faculty. This measure fully meets the requirements set by the Council for Research, Development and Innovation for including the publications in the Register of Information on Results (RIV) and their subsequent acknowledgement. This also influences the sum of the institutional funding.

Bibliometric data processing is based on classification of publication in categories according to IF and BIB points allotted (pursuant to the Resolution VII/7 of the Scientific Council of Charles University of 31st January 2006, as adopted by later Resolutions of the Scientific Council of the First Faculty of Medicine). Distribution of the shares of IF and BIB points among the authors was changed in order to give an advantage to the first author and the corresponding author (who are given one third of the total point each) while the remaining third is evenly shared by the other co-authors. The intention to increase the share of SCI points in the total scores led to another adjustment in computing the total scores of IF, SCI and BIB points. In the total score, the figure of IF points are tripled and SCI points doubled, compared to BIB points.

The number of citations of their publications according to the Science Citation Index (SCI) and Social Science Citation Index (SSCI) of the Web of Knowledge<sup>TM</sup> data base was 20,020; this means that in spite of the said strict measures the number of citations rose by 1,631, compared to 2010.

In 2011 the total number of 639 authors from the First Faculty of Medicine of Charles University published 454 original and synoptic articles in journals with impact factors (IF).

In the 2007 Annual Report of the Faculty (containing the 2006 bibliographic data), the values of the Hirsch index (h-index) were presented for the first time, both for particular authors and the First Faculty of Medicine as a whole. These values show an upward trend as well, with the h-index = 61 for the Faculty by 31st December 2010, and h-index = 74 by 31st December 2011. (See the table and diagram "Hirsch index" – page 78.) In the long-term aspect, the First Faculty of Medicine shows a constant increase in this value as well.

#### Publications in journals with high impact factors IF:

- 1 publication in a journal with IF = 38.278 (Lancet)
- 2 publications in a journal with IF = 35.532 (Nature Genetics)
- 1 publication in a journal with IF = 23.462 (Lancet Neurology)
- 1 publication in a journal with IF = 22.589 (Lancet Oncology)
- 1 publication in a journal with IF = 14.739 (Circulation)
- 1 publication in a journal with IF = 14.156 (Journal of the American College of Cardiology)

- 1 publication in a journal with IF = 11.675 (Gastroenterology)
- 1 publication in a journal with IF = 11.462 (Archives of Internal Medicine)
- 1 publication in a journal with IF = 11.421 (ACS Nano)
- 1 publication in a journal with IF = 11.089 (Annals of Neurology)
- 1 publication in a journal with IF = 11.080 (American Journal of Respiratory and Critical Care Medicine)
- 1 publication in a journal with IF = 10.603 (American Journal of Human Genetics)
- 2 publications in a journal with IF = 10.478 (European Heart Journal)
- 3 publications in a journal with IF = 9.898 (Blood)
- 1 publication in a journal with IF = 9.681 (Proceedings of the National Academy of Sciences of the USA)
- 1 publication in a journal with IF = 9.234 (Human Reproduction Undate)
- 1 publication in a journal with IF = 9.205 (Embo Journal)
- 11 publications in a journal with IF = 8.727 (Annals of the Rheumatic Diseases)
- 2 publications in a journal with IF = 8.694 (PLoS Genetics)
- 1 publication in a journal with IF = 8.312 (Neurology)
- 4 publications in a journal with IF = 8.026 (Nucleic Acids Research)
- 3 publications in a journal with IF = 7.866 (Arthritis & Rheumatism)
- 1 publication in a journal with IF = 7.636 (Human Molecular Genetics)
- 1 publication in a journal with IF = 7.355 (Embo Reports)
- 1 publication in a journal with IF = 7.282 (American Journal of Gastroenterology)
- 1 publication in a journal with IF = 7.092 (Nature Reviews Nephrology) 1 publication in a journal with IF = 7.078 (International Journal of Cardiology)
- 1 publication in a journal with IF = 6.424 (Haematologica)
- 1 publication in a journal with IF = 6.414 (International Journal of Epidemiology)
- 1 publication in a journal with IF = 6.330 (Critical Care Medicine) 1 publication in a journal with IF = 6.169 (Emerging Infectious Diseases)
- 1 publication in a journal with IF = 6.064 (Cardiovascular Research) 1 publication in a journal with IF = 5.967 (Journal of Clinical Endocrinology and Metabolism)
- 1publicationinajournalwithIF=5.809(Psychoneuroendocrinology)
- 1 publication in a journal with IF = 5.686 (Human Mutation)
- 1 publication in a journal with IF = 5.602 (Biosensors & Bioelectronics) 3 publications in a journal with IF = 5.444 (International Journal of Cancer)
- 1 publication in a journal with IF = 5.423 (Free Radical Biology and Medicine)
- 2 publications in a journal with IF = 5.399 (Intensive Care Medicine)
- 1 publication in a journal with IF = 5.378 (Carbon)
- 2 publications in a journal with IF = 5.248 (Journal of Medicinal Chemistry)
- 1 publication in a journal with IF = 5.074 (Orphanet Journal of Rare Diseases)
- 1 publication in a journal with IF = 5.042 (British Journal of Cancer)
- 1 publication in a journal with IF = 5.000 (NeuroMolecular Medicine)

<sup>&</sup>lt;sup>1</sup> In 2009 the Faculty management decided that neither abstracts nor their authors would be included any more. All the data for 2000-2009 were therefore adapted considering this decision. For this reason, the total number of authors as well as publications is lower, compared to the older data.

# PAPERS BY AUTHORS FROM CHARLES UNIVERSITY – FIRST FACULTY OF MEDICINE, PUBLISHED IN JOURNALS WITH THE HIGHEST IMPACT FACTORS IN 2011

Baigent, Collin - Reith, Christina- Embersom, Jonathan - Wheeler, David - Tomson, Charles - Wanner, Christoph - Kran, Vera - Cass, Alan - Craig, Jonathan - Neal, Bruse - Jiang, Lixin - Hoii, Lai - Levin, Andrea - Agadoa, Lawrence - Gaziano, Mike - Kasike, Bertrám - Walker, Robert - Masyy, Ziad - Rassmusen, Bo - Krairittichai, Udom - Opascharoensuk, Vuddidhe - Fellstrom, Bengt - Haldaas, Hallvard - Tesař, Vladimír - Wiecek, Andzej , et al.

The effects of lowering LDL cholesterol with simvastatin plus ezetimibe in patients with chronic kidney disease (Study of Heart and Renal Protection): a randomised placebo-controlled trial.

In: Lancet, 2011, 377, 9784, pp. 2181-2192, ISSN 0140-6736. IF = 38.278

Purdue, M.P.- Johansson, M.- Zelenika, D.- Toro, J.R.- Scelo, G.- Moore, L.E.- Prokhortchouk, E.- Wu, X.- iemeney, L.A.- Chow, W.H.- Zaridze, D.- Matveev, V.- Lubinski, J.- Trubicka, J.- Szeszenia-Dabrowska, N.- Lissowska, J.- Rudnai, P.- Bencko, Vladimír, et al. Genome-wide association study of renal cell carcinoma identifies two susceptibility loci on 2p21 and 11q13.3.

In: Nature Genetics, 2011, 43, 1, pp. 60-U83, ISSN 1061-4036. IF = 35.532

Kornum, B.R.- Kawashima, M.- Faraco, J.- Lin, L.- Rico, T.J.- Hesselson, S.- Axtell, R.C.- Kuipers, H.- Weiner, K.- Hamacher, A.- Kassack, M.U.- Han, F.- Knudsen, S.- Li, J.- Dong, X.S.- Winkelmann, J.- Plazzi, G.- Nevšímalová, Soňa - Hong, S.C.- Honda, Y.- Honda, M.- Hogl, B.- Ton, T.G.N.- Montplaisir, J.- Bourgin, P.- Kemlink, David., et al.

Common variants in P2RY11 are associated with narcolepsy. In: Nature Genetics, 2011, 43, 1, pp. 66-U90, ISSN 1061-4036. IF = 35.532

Kappos, L.- Bates, David- Edan, G.- Eraksoy, M.- Garcia-Merino, A.- Grigoriadis, N.- Hartung, H.P.- Havrdová, Eva, et al.

Natalizumab treatment for multiple sclerosis: updated recommendations for patient selection and monitoring.

In: Lancet Neurology, 2011, 10, 8, pp. 745-758, ISSN 1474-4422. IF = 23.462

Pfreundschuh, M.- Kuhnt, E.- Trümper, L.- Osterborg, A.- Trněný, Marek- Shepherd, L.- Devinder, S.G.- Walewski, J.- Pettengell, R.- Jaeger, U.- Zinzani, P.L., et al.

CHOP-like chemotherapy with or without rituximab in young patients with good-prognosis diffuse large-B-cell lymphoma: 6-year results of an open-label randomised study of the MabThera International Trial (MInT) Group.

In: Lancet Oncology, 2011, 12, 11, pp. 1013-1022, ISSN 1470-2045. IF = 22.589

Pepke-Zaba, Joanna - Delcroix, Marion - Lang, Irene - Mayer, Eckhard - Jansa, Pavel-Ambrož, David - Treacy, Carmen - D'Armini, Andrea M - Morsolini, Marco - Snijder, Repke, et al.

Chronic Thromboembolic Pulmonary Hypertension (CTEPH) Results From an International Prospective Registry.

In: Circulation, 2011, 124, 18, pp. 1973-1981, ISSN 0009-7322. IF = 14.739

Patel, Manesh R.- Cecchi, Franco - Cizmarik, Marta - Kantola, Ilkka - Linhart, Aleš - Nichols, Kathy - Strotmann, Jorg - Tallaj, Jose - Tran, Thi Chin - West, Michael L. - Beitner-Johnson, Dana - Abiose, Ademola.

Cardiovascular events in patients with Fabry disease. Natural history data from the Fabry registry.

In: Journal of the American College of Cardiology (JACC), 2011, 57, 9, pp. 1093-1099, ISSN 0735-1097. IF = 14.156

Tromm, Andrea - Bunganič, Ivan - Tomsová, Eva - Tulassay, Zsolt - Lukáš, Milan , et al.

Budesonide 9 mg Is at Least as Effective as Mesalamine 4.5 g in Patients With Mildly to Moderately Active Crohn's Disease.

In: Gastroenterology, 2011, 140, 2, pp. 425-434, ISSN 0016-5085. IF = 11 675

Cherubini, A.- Oristrell, J.- Pla, X.- Ruggiero, C.- Ferretti, R.- Diestre, G.- Clarfield, A.M.- Crome, P.- Hertogh, C.- Lesauskaite, V.- Prada, G.I.- Szcerbinska, K.- Topinková, Eva, et al.

The persistent exclusion of older patients from ongoing clinical trials regarding heart failure.

In: Archives of Internal Medicine, 2011, 171, 6, pp. 550-556, ISSN 0003-9926. IF = 11.462

Lacerda, SHD.- Šemberová, Jana - Holada, Karel - Simakova, Olga - Hudson, Steven D.- Simak, Jan.

Carbon Nanotubes Activate Store-Operated Calcium Entry in Human Blood Platelets.

In: ACS Nano, 2011, 5, 7, pp. 5808-5813, ISSN 1936-0851. IF = 11.421

Polman, Cris H.- Reingold, Stephen C.- Banwell, Brenda - Clanet, Michel - Cohen, Jeffrey A. - Filippi, Massimo - Fujihara, Kazuo -Havrdová, Eva , et al.

Diagnostic Criteria for Multiple Sclerosis: 2010 Revisions to the McDonald Criteria.

In: Annals of Neurology, 2011, 69, 2, pp. 292-302, ISSN 0364-5134. IF = 11.089

Olsson, A.C.- Gustavsson, P.- Kromhout, H.- Peters, S.- Vermeulen, R.- Brüske, I.- Pesch, B.- Siemiatycki, J.- Pintos, J.- Brüning, T.- Cassidy, A.- Wichmann, H.E.- Consonni, D.- Landi, M.T.- Caporaso, N.- Plato, N.- Merletti, F.- Mirabelli, D.- Richiardi, L.- Jöckel, K.H.- Ahrens, W.- Pohlabeln, H.- Lissowska, J.- Szeszenia-Dabrowska, N.- Zaridze, D.- Stücker, I.- Benhamou, S.- Bencko, Vladimír, et al. Exposure to Diesel Motor Exhaust and Lung Cancer Risk in a Pooled Analysis from Case-Control Studies in Europe and Canada.

In: American Journal of Respiratory and Critical Care Medicine, 2011, 183, 7, pp. 941-948, ISSN 1073-449X. IF = 11.080

Nosková, Lenka - Stránecký, Viktor - Hartmannová, Hana - Pristoupilova, Anna - Barešová, Veronika - Ivánek, Robert - Hůlková, Helena - Jahnová, Helena - van der Zee, Julie - Staropoli, John F - Sims, Katherine B - Tyynela, Jaana - Van Broeckhoven, Christ - Nijssen, Peter CG - Mole, Sara E - Elleder, Milan - Kmoch, Stanislav.

Mutations in DNAJC5, Encoding Cysteine-String Protein Alpha, Cause Autosomal-Dominant Adult-Onset Neuronal Ceroid Lipofuscinosis.

In: American Journal of Human Genetics, 2011, 89, 2, pp. 241-252, ISSN 0002-9297. IF = 10.603

Kovárník, Tomáš - Mintz, Gary S - Sonka, Milan.

The late stent malapposition develops also after paclitaxel balloon predilatation before bare-metal stent implantation: case description.

In: European Heart Journal, 2011, 32, 11, pp. 1432-1432, ISSN 0195-668X. IF = 10.478

Cífková, Renata.

Can blood pressure in the first trimester predict the development of gestational hypertensive disorders?

In: European Heart Journal, 2011, 32, 24, pp. 3067-3069, ISSN 0195-668X. IF = 10.478

Zuna, Jan - Madzo, Josef - Krejci, Ondrej - Zemanová, Zuzana - Kalinova, Marketa - Muzikova, Katerina - Zapotocky, Michal - Starkova, Julia - Hrusak, Ondrej - Horak, Jiri - Trka, Jan.

ETV6/RUNX1 (TEL/AML1) is a frequent prenatal first hit in childhood leukemia.

In: Blood, 2011, 117, 1, pp. 368-369, ISSN 0006-4971. IF = 9.898

Vargová, Karina - Čuřík, Nikola - Burda, Pavel - Bašová, Petra - Kulvait, Vojtěch - Pospíšil, Vít - Savvulidi, Filipp Geirgievich - Kokavec, Juraj - Nečas, Emanuel - Berková, Adéla - Obrtlíková, Petra - Karban, Josef - Mraz, M - Pospisilova, S - Mayer, J - Trněný, Marek - Zavadil, Jiří - Stopka, Tomáš.

MYB transcriptionally regulates the miR-155 host gene in chronic lymphocytic leukemia.

In: Blood, 2011, 117, 14, pp. 3816-3825, ISSN 0006-4971. IF = 9.898

Coenen, EA - Raimondi, SC - Harbott, J - Zimmermann, M - Alonzo, TA - Auvrignon, A - Beverloo, HB - Chang, M - Creutzig, U - Dworzak, MN - Forestier, E - Gibson, B - Hasle, H - Harrison, CJ - Heerema, NA - Kaspers, GJL - Leszl, A - Litvinko, N - Lo Nigro, L - Morimoto, A - Perot, C - Reinhardt, D - Rubnitz, JE - Smith, FO - Stary, J - Stasevich, I - Strehl, S - Taga, T - Tomizawa, D - Webb, D - Zemanová, Zuzana - Pieters, R - Zwaan, CM - van den Neucel - Eibrink, MM.

Prognostic significance of additional cytogenetic aberrations in 733 de novo pediatric 11q23/MLL-rearranged AML patients: results of an international study.

In: Blood, 2011, 117, 26, pp. 7102-7111, ISSN 0006-4971. IF = 9.898

Xia, CW.- Panda, SP.- Marohnic, CC.- Martásek, Pavel- Masters, BS.-Kim, JJP.

Structural basis for human NADPH-cytochrome P450 oxidoreductase deficiency.

In: Proceedings of the National Academy of Sciences of the USA, 2011, 108, 33, pp. 13486-13491, ISSN 0027-8424. IF = 9.681

Cibula, David-Widschwendter, M-Majek, O-Dusek, L.

Tubal ligation and the risk of ovarian cancer: review and meta--analysis.

In: Human Reproduction Update, 2011, 17, 1, pp. 55-67, ISSN 1355-4786. IF = 9.234

Pospíšil, Vít - Vargová, Karina - Kokavec, Juraj - Rybářová, Jana - Savvulidi, Filipp Geirgievich - Jonášová, Anna - Nečas, Emanuel - Zavadil, Jiří - Laslo, Peter - Stopka, Tomáš.

Epigenetic silencing of the oncogenic miR-17-92 cluster during PU.1-directed macrophage differentiation.

In: EMBO Journal, 2011, 30, 21, pp. 4450-4464, ISSN 0261-4189. IF = 9.205

Šenolt, Ladislav - Kuklová, Markéta - Andrés Cerezo, Lucie - Hulejová, H.- Filková, Mária - Bošanská, Lenka - Pecha, Ondřej - Pavelka, Karel - Haluzík, Martin - Vencovský, Jiří.

Adipokine profile is modulated in subcutaneous adipose tissue by TNF alpha inhibitors in patients with rheumatoid arthritis.

In: Annals of the Rheumatic Diseases, 2011, 70, 11, pp. 2054-2056, ISSN 0003-4967. IF = 8.727

Suppiah, Ravi - Flossmann, Oliver - Mukhtyar, Chetan - Alberici, Frederico - Baslund, Bo - Brown, Denise - Hasan, Nardem - Holle, Julia - Hrušková, Zdenka - Jayne, David - Junge, Andrew - Little, Mark - Merkel, Peter - Palmisano, Alessandra - Seo, Philip-Stegeman, Coen - Tesař, Vladimír - Vaglio, Augusto - Wetman, Kerstin - Lugmani, Raashid.

Measurement of damage in systemic vasculitis: a comparison of the vasculitis damage index with the combined damage assessment index.

In: Annals of Rheumatic Diseases, 2011, 70, 1, pp. 80-85, ISSN 0003-4967. IF = 8.727

Raza, Karim - Stack, Rebecca - Kumar, Kanta - Filer, Andrew - Detert, Jacqueline - Bastian, Hans - Burmester, Gerd R.- Kyburz, Diego - Mann, Heřman - Vencovský, Jiří, et al.

Delays in assessment of patients with rheumatoid arthritis: variations across Europe.

In: Annals of Rheumatic Diseases, 2011, 70, 10, pp. 1822-1825, ISSN 0003-4967. IF = 8.727

Palumbo, Katrin - Zerr, Pawel - Tomčík, Michal - Vollath, Stefan - Dees, Clara - Akhmetshina, Alfiya - Avouac, Jerome - Yaniv, Moshe - Distler, Oliver - Schett, Georg - Distler, Joerg H. W.

The transcription factor JunD mediates transforming growth factor beta-induced fibroblast activation and fibrosis in systemic sclerosis.

In: Annals of Rheumatic Diseases, 2011, 70, 7, pp. 1320-1326, ISSN 0003-4967. IF = 8.727

Mariette, Xaver – Matušci -Cerinic, Marco - Pavelka, Karel - Taylor, Peter - van Vollenhoven, Donald - Heatley, Rebecca - Walsh, Blaire - Lawson, Richard - Reynolds, Alan - Emery, Paul.

Malignancies associated with tumour necrosis factor inhibitors in registries and prospective observational studies: a systematic review and meta-analysis.

In: Annals of the Rheumatic Diseases, 2011, 70, 11, pp. 1895-1904, ISSN 0003-4967. IF = 8.727

Król, Petra - Kryštufková, Olga - Polanská, Markéta - Mann, Heřman - Klein, M.- Beran, Ondřej - Vencovský, Jiří.

Serum levels of interferon alpha do not correlate with disease activity in patients with dermatomyositis/polymyositis.

In: Annals of the Rheumatic Diseases, 2011, 70, 5, pp. 879-U318, ISSN 0003-4967. IF = 8.727

Chatzidionysiou, Katerin - Lie, Elizabeth - Nasonov, Evženy - Lukina, Galina - Hetland, Merete Lund - Tarp, Ulrik - Gabay, Cem - van Riel, Piet L. C. M.- Nordstrom, Dan C.- Gomez-Reino, J.-Pavelka, Karel - Tomsic, M.- Kvien, Tore K.- Van Vollenhoven, RF.

Highest clinical effectiveness of rituximab in autoantibody-positive patients with rheumatoid arthritis and in those for whom no more than one previous TNF antagonist has failed: pooled data from 10 European registries.

In: Annals of Rheumatic Diseases, 2011, 70, 9, pp. 1575-1580, ISSN 0003-4967. IF = 8.727

Haraoui, Boulos- Smolen, Josef S.- Aletaha, Daniel - Breedveld, Ferdinand C.- Burmester, Gerd - Codreanu, Catalin - Da Silva, Jose Pereira - de Wit, Maarten - Dougados, Maxime - Pavelka, Karel , et al

## Treating Rheumatoid Arthritis to Target: multinational recommendations assessment questionnaire.

In: Annals of Rheumatic Diseases, 2011, 70, 11, pp. 1999-2002, ISSN 0003-4967. IF = 8.727

Dees, Clara - Tomčík, Michal - Zerr, Pawel - Akhmetshina, Alfiya - Horn, Angelika - Palumbo, Katrin - Beyer, Christian - Zwerina, Jochen - Distler, Oliver - Schett, Georg - Distler, Joerg H. W.

#### Notch signalling regulates fibroblast activation and collagen release in systemic sclerosis.

In: Annals of Rheumatic Diseases, 2011, 70, 7, pp. 1304-1310, ISSN 0003-4967. IF = 8.727

Buch, Maya H.- Smolen, Josef S.- Betteridge, Neil- Breedveld, Ferdinand C.- Burmester, Gerd - Doerner, Thomas - Ferraccioli, Gianfranco - Gottenberg, Jacques-Eric - Isaacs, John - Pavelka, Karel, et al.

### Updated consensus statement on the use of rituximab in patients with rheumatoid arthritis.

In: Annals of the Rheumatic Diseases, 2011, 70, 6, pp. 909-920, ISSN 0003-4967. IF = 8.727

Braun, J.- van den Berg, R - Baraliakos, X.- Boehm, H.- Burgos-Vargas, R.- Collantes-Estevez, E.- Dagfinrud, H.- Dijkmans, B.- Dougados, M.- Pavelka, Karel, et al.

## 2010 update of the ASAS/EULAR recommendations for the management of ankylosing spondylitis.

In: Annals of Rheumatic Diseases, 2011, 70, 6, pp. 896-904, ISSN 0003-4967. IF = 8.727

Winkelmann, Juliane - Czamara, Darina - Schormair, Barbara - Knauf, Františka - Schulte, Eva C.- Trenkwalder, Claudia - Dauvilliers, Yves - Polo, Olli - Högl, Birgit - Berger, Klaus - Fuhs, Andrea - Gross, Nadine - Stiasny-Kolster, Karin - Oertel, Wolfgang - Bachmann, Cornelius G.- Paulus, Walter - Xiong, Lan - Montplaisir, Jacques - Rouleau, Guy A.- Fietze, Ingo - Vávrová, Jana - Kemlink, David - Šonka, Karel - Nevšímalová, Soňa, et al.

## Genome-Wide Association Study Identifies Novel Restless Legs Syndrome Susceptibility Loci on 2p14 and 16q12.1.

In: PLoS Genetics, 2011, 7, 7, pp. 1-10, ISSN 1553-7390. IF = 8.694

McKay, J.D.- Truong, T.- Gaborieau, V.- Chabrier, A.- Chuang, S.C.-Byrnes, G.- Zaridze, D.- Shangina, O.- Szeszenia-Dabrowska, N.-Lissowska, J.- Rudnai, P.- Fabianova, E.- Bucur, A.- Bencko, Vladimír - Holcátová, Ivana - Janout, V.- Foretova, L.- Lagiou, P.- Trichopoulos, D.- Benhamou, S.- Bouchardy, C.- Ahrens, W.- Merletti, F.- Richiardi, L.- Talamini, R.- Barzan, L.- Kjaerheim, K.- Macfarlane, G.J.-Macfarlane, T.V.- Simonato, L.- Canova, C.- Agudo, A.- Castellsague, X.- Lowry, R.- Conway, D.I.- McKinney, P.A.- Healy, C.M.- Toner, M.E.-Znaor, A.- Curado, M.P.- Koifman, S.- Menezes, A.- Wuensch, V.-Neto, J.E.- Garrote, L.F.- Boccia, S.- Cadoni, G.- Arzani, D.- Olshan, A.F.- Weissler, M.C.- Funkhouser, W.K.- Luo, J.C.- Lubinski, J.- Trubicka, J.- Lener, M.- Oszutowska, D.- Schwartz, S.M.- Chen, C.- Fish, S.- Doody, D.R.- Muscat, J.E.- Lazarus, P.- Gallagher, C.J.- Chang, S.C.- Zhang, Z.F.- Wei, Q.Y.- Sturgis, E.M.- Wang, L.E.- Franceschi, S.- Herrero, R.- Kelsey, K.T.- McClean, M.D.- Marsit, C.J.- Nelson, H.H.- Romkes, M.- Buch, S.- Nukui, T.- Zhong, S.L.- Lacko, M.-Manni, J.J.- Peters, W.H.M.- Hung, R.J.- McLaughlin, J.- Vatten, L.-

Njolstad, I.- Goodman, G.E.- Field, J.K.- Liloglou, T.- Vineis, P.- Clavel-Chapelon, F.-Palli, D.-Tumino, R.-Krogh, V.-Panico, S.-Gonzalez, C.A.- Quiros, J.R.- Martinez, C.- Navarro, C.- Ardanaz, E.- Larranaga, N.- Khaw, K.T.- Key, T.- Bueno-de-Mesquita, H.B.- Peeters, P.H.M.-Trichopoulou, A.- Linseisen, J.- Boeing, H.- Hallmans, G.- Overvad, K.- Tjonneland, A.- Kumle, M.- Riboli, E.- Valk, K.- Voodern, T.- Metspalu, A.- Zelenika, D.- Boland, A.- Delepine, M.- Foglio, M.- Lechner, D.- Blanche, H.- Gut, I.G.- Galan, P.- Heath, S.- Hashibe, M.- Hayes, R.B.- Boffetta, P.- Lathrop, M.- Brennan, P.

## A Genome-Wide Association Study of Upper Aerodigestive Tract Cancers Conducted within the INHANCE Consortium.

In: PLoS Genetics, 2011, 7, 3, pp. article-e1001333, ISSN 1553-7390. IF = 8.694

Schulte, E.C.- Knauf, F.- Kemlink, David - Schormair, B.- Lichtner, P.- Gieger, C.- Meitinger, T.- Winkelmann, J.

## Variant screening of \ coding regions of MEIS1 in pacients with restless legs syndrome.

In: Neurology, 2011, 76, 12, pp. 1106-1108, ISSN 0028-3878. IF = 8.312

Sojka, L.- Kouba, T.- Barvik, I.- Sanderova, H.- Maderova, Z.- Jonák, Jiří - Krasny, L.

## Rapid changes in gene expression: DNA determinants of promoter regulation by the concentration of the transcription initiating NTP in Bacillus subtilis.

In: Nucleic Acids Research, 2011, 39, 11, pp. 4598-4611, ISSN 0305-1048. IF = 8.026

Shukla, Manu S.- Syed, Sajad H.- Goutte-Gattat, Damien- Richard, John L. C.- Montel, Fabien - Hamiche, Ali- Travers, Andrew - Faivre-Moskalenko, C.- Bednár, Ján, et al.

### The docking domain of histone H2A is required for H1 binding and RSC-mediated nucleosome remodeling.

In: Nucleic Acids Research, 2011, 39, 7, pp. 2559-2570, ISSN 0305-1048. IF = 8.026

Panek, Josef - Krasny, Libor - Bobek, Jan - Ježková, Edita - Korelusová, Jana - Vohradsky, Jiri.

## The suboptimal structures find the optimal RNAs: homology search for bacterial non-coding RNAs using suboptimal RNA structures.

In: Nucleic Acids Research, 2011, 39, 8, pp. 3418-3426, ISSN 0305-1048. IF = 8.026

Meyer, Sam - Becker, Nils B.- Syed, Sajad H.- Goutte-Gattat, Damien - Shukla, Manu S.- Hayes, Jeffrey J.- Angelov, Dimitar -Bednár, Ján - Dimitrov, Stefan - Everaers, Raif.

#### From crystal and NMR structures, footprints and cryo-electronmicrographs to large and soft structures: nanoscale modeling of the nucleosomal stem.

In: Nucleic Acids Research, 2011, 39, 21, pp. 9139-9154, ISSN 0305-1048. IF = 8.026

Furie, Richard - Petri, Michelle - Zamani, Omid - Cervera, Richard - Wallace, Daniel J.- Tegzová, Dana - Sanchez-Guerrero, Jorge-Schwarting, Andrea - Merrill, Joan T.- Chatham, WW, et al.

## A phase III, randomized, placebo-controlled study of belimumab, a monoclonal antibody that inhibits B lymphocyte stimulator, in patients with systemic lupus erythematosus.

In: Arthritis & Rheumatism, 2011, 63, 12, pp. 3918-3930, ISSN 0004-3591. IF = 7.866

Dees, Clara - Zerr, Pawel - Tomčík, Michal - Beyer, Christian - Horn, Angelika - Akhmetshina, Alfiya - Palumbo, Katrin - Reich, Nicole -Zwerina, Jochen - Sticherling, Michael , et al.

## Inhibition of Notch Signaling Prevents Experimental Fibrosis and Induces Regression of Established Fibrosis.

In: Arthritis and Rheumatism, 2011, 63, 5, pp. 1396-1404, ISSN 0004-3591. IF = 7.866

Avouac, Jerome- Fuernrohr, Barbara G.- Tomčík, Michal - Palumbo, Katrin - Zerr, Pawel - Horn, Angelika - Dees, Clara - Akhmetshina, Alfiya- Beyer, Christian - Distler, Oliver, et al.

## Inactivation of the Transcription Factor STAT-4 Prevents Inflammation-Driven Fibrosis in Animal Models of Systemic Sclerosis

In: Arthritis & Rheumatism, 2011, 63, 5, pp. 800-809, ISSN 0004-3591. IF = 7.866

Chen, D.- McKay, JD.- Clifford, G.- Gaborieau, V.- Chabrier, A.- Waterboer, T.- Zaridze, D.- Lissowska, J.- Rudnai, P.- Fabianova, E-Bencko, Vladimír- Janout, V.- Foretova, L.- Mates, IN.- Szeszenia-Dabrowska, N.- Curado, MP.- Koifman, S.- Menezes, A.- Wunsch, V.- Eluf-Neto, J.- Garrote, LF.- Matos, E.- Zelenika, D.- Boland, A.- Boffetta, P.- Pawlita, M.- Lathrop, M.- Brennan, P.

#### Genome-wide association study of HPV seropositivity.

In: Human Molecular Genetics, 2011, 20, 23, pp. 4714-4723, ISSN 0964-6906. IF = 7.636

Meshorer, Eran - Herrmann, Hafale - Raška, Ivan.

## Nuclear visions enhanced: chromatin structure, organization and dynamics.

In: EMBO Reports, 2011, 12, 8, pp. 748-750, ISSN 1469-221X. IF = 7.355

Arber, Nadir - Špičák, Julius - Racz, Istvan - Zavoral, Miroslav - Breazna, Aurora , et al.

## Five-Year Analysis of the Prevention of Colorectal Sporadic Adenomatous Polyps Trial.

In: American Journal of Gastroenterology, 2011, 106, 6, pp. 1135-1146, ISSN 0002-9270. IF = 7.282

Tesař, Vladimír - Hrušková, Zdenka.

### Treatment of proliferative lupus nephritis: a slowly changing landscape.

In: Nature Reviews Nephrology, 2011, 7, 2, pp. 96-109, ISSN 1759-5061. IF = 7.092

Kockova, Radka - Škvařil, Jan - Černohous, Miroslav - Maly, Marek - Kocka, Victor - Linhart, Aleš.

## Five year two center retrospective analysis of patients with toxic digoxin serum concentration.

In: International Journal of Cardiology, 2011, 146, 3, pp. 447-448, ISSN 0167-5273. IF = 7.078

Balgobind, BV - Hollink, IHIM- Arentsen-Peters, STCJM - Zimmermann, M- Harbott, J - Beverloo, HB - von Bergh, ARM - Cloos, J - Kaspers, GJL - de Haas, V - Zemanová, Zuzana - Stary, J - Cayuela, JM - Baruchel, A - Creutzig, U - Reinhardt, D - Pieters, R - Zwaan, CM - van den Heuvel - Eibrink, MM.

#### Integrative analysis of type-I and type-II aberrations underscores the genetic heterogeneity of pediatric acute myeloid leukemia.

In: Haematologica, 2011, 96, 10, pp. 1478-1487, ISSN 0390-6078. IF = 6.424

Ribeiro, K.B.- Levi, J.E.- Pawlita, M.- Koifman, S.- Matos, E.- Eluf-Neto, J.- Wunsch, V.- Curado, M.P.- Shangina, O.- Zaridze, D.- Szeszenia-Dabrowska, N.- Lissowska, J.- Daudt, A.- Menezes, A.- Bencko, Vladimír- Mates, D.- Fernandez, L.- Fabianova, E.- Gheit, T.- Tommasino, M.- Boffetta, P.- Brennan, P.- Waterboer, T.

Low human papillomavirus prevalence in head and neck cancer: results from two large case-control studies in high-incidence regions.

In: International Journal of Epidemiology, 2011, 40, 2, pp. 489-502, ISSN 0300-5771. IF = 6.414

Peigne, Vincent - Chaize, Marine - Falissard, Bruno - Kentish-Barnes, Nancy - Rusinová, Kateřina , et al.

## Important questions asked by family members of intensive care unit patients.

In: Critical Care Medicine, 2011, 39, 6, pp. 1365-1371, ISSN 0090-3493. IF = 6.330

Vašíčková, Petra - Slaný, Michal - Chalupa, Pavel - Holub, Michal - Svoboda, Radek - Pavlík, Ivo.

## Detection and Phylogenetic Characterization of Human Hepatitis E Virus Strains, Czech Republic.

In: Emerging Infectious Diseases, 2011, 17, 5, pp. 917-919, ISSN 1080-6040. IF = 6.169

Sedmera, David.

#### Function and form in the developing cardiovascular system.

In: Cardiovascular Research, 2011, 91, 2, pp. 252-259, ISSN 0008-6363. IF = 6.064

Mráz, Miloš - Lacinová, Zdeňka - Drápalová, Jana - Haluzíková, Denisa - Hořínek, Aleš - Matoulek, Martin - Trachta, Pavel -Kaválková, Petra - Svačina, Štěpán - Haluzík, Martin.

The effect of very-low-calorie diet on mRNA expression of inflammation-related genes in subcutaneous adipose tissue and peripheral monocytes of obese patients with type 2 diabetes mellitus.

In: Journal of Clinical Endocrinology and Metabolism, 2011, 96, 4, pp. E606-E613, ISSN 0021-972X. IF = 5.967

Uher, Tomáš - Bob, Petr.

## Cerebrospinal fluid IL-8 levels reflect symptoms of alexithymia in patients with non-inflammatory neurological disorders.

In: Psychoneuroendocrinology, 2011, 36, 8, pp. 1148-1153, ISSN 0306-4530. IF = 5.809

Putku, Margus - Kepp, Katrin - Org, Elin - Sober, Siim - Comas, David - Viigimaa, Argus - Veldre, Gudrun - Juhanson, Peeter - Hallast, Pille - Tonisson, Neeme - Shaw-Hawkins, Sue - Caulfield, Mark J - Khusnutdinova, Elza - Kožich, Viktor - Munroe, Patricia B - Laan, Maris.

## Novel Polymorphic AluYb8 Insertion in the WNK1 Gene is Associated with Blood Pressure Variation in Europeans.

In: Human Mutation, 2011, 32, 7, pp. 806-814, ISSN 1059-7794. IF = 5.686

Rodriguez-Emmenegger, C.-Avramenko, Oxana A.- Brynda, Eduard - Škvor, Jiří- Bologna Alles, Aldo.

## Poly(HEMA) brushes emerging as a new platform for direct detection of food pathogen in milk samples.

In: Biosensors & Bioelectronics, 2011, 26, 11, pp. 4545-4551, ISSN 0956-5663. IF = 5.602

Urayama, Kevin Y.- Holcátová, Ivana - Janout, V.- Foretova, L.- Fabianova, E.- Adamcakova, Z.- Ryska, M- Martinek, A.- Shonova, O - Brennan, P.- Scelo, G.

## Body mass index and body size in early adulthood and risk of pancreatic cancer in a central European multicenter case-control

In: International Journal of Cancer, 2011, 129, 12, pp. 2875-2884, ISSN 0020-7136. IF = 5.444

Rotnáglová, Eliška - Tachezy, Ruth - Salaková, Michaela - Procházka, Bedřich- Košľabová, Eva - Veselá, Eva - Ludviková, Věra - Hamšíková, Eva - Klozar, Jan.

HPV involvement in tonsillar cancer: prognostic significance and clinically relevant markers.

In: International Journal of Cancer, 2011, 129, 1, pp. 101-110, ISSN 0020-7136. IF = 5.444

Park, SL - Lee, YCA - Marron, M - Agudo, A - Ahrens, W- Barzan, L-Bencko, Vladimír - Benhamou, S - Bouchardy, C- Canova, C - Castellsague, X- Conway, DI - Healy, CM- Holcátová, Ivana - Kjaerheim, K- Lagiou, P - Lowry, RJ - Macfarlane, TV- Macfarlane, GJ - McCartan, BE - McKinney, PA- Merletti, F - Pohlabeln, H - Richiardi, L - Simonato, L - Sneddon, L - Talamini, R - Trichopoulos, D - Znaor, A - Brennan, P - Hashibe, Mia.

The association between change in body mass index and upper aerodigestive tract cancers in the ARCAGE project: multicenter case-control study.

In: International journal of cancer, 2011, 128, 6, pp. 1449-1461, ISSN 0020-7136. IF = 5.444

Was, Halina - Sokolovska, Malgorzata - Sierpniowska, Aleksandra - Dominik, Pawel - Skrzypek, Claudia - Lackowska, Bozena - Pratnicki, Antoni - Grochot-Przeczek, Anna - Taha, Hevidar - Kotlinowski, Jerzy - Kozakowska, Magdalena - Mazan, Andrej - Nosák, Witold - Muchová, Lucie - Vítek, Libor - Ratajska, Anna - Dulak, Jozef - Jozkowicz, Alicja.

Effects of heme oxygenase-1 on induction and development of chemically induced squamous cell carcinoma in mice.

In: Free Radical Biology and Medicine, 2011, 51, 9, pp. 1717-1726, ISSN 0891-5849. IF = 5.423

Valenta, Jiří - Brodská, Helena - Drábek, Tomáš - Hendl, Jan -Kazda, Antonín.

High-dose selenium substitution in sepsis: a prospective randomized clinical trial.

In: Intensive Care Medicine, 2011, 37, 5, pp. 808-815, ISSN 0342-4642. IF = 5.399

Cholley, BP.- Mayo, PH.- Poelaert, J.- Vieillard-Baron, A.- Vignon, P.- Alhamid, S.- Balík, Martin - Expert Round Table, ICU, et al.

In: Intensive Care Medicine, 2011, 37, 7, pp. 1077-1083, ISSN 0342-4642. IF = 5.399

Kalbáčová, Marie - Brož, Antonín - Kromka, Alexander - Babchenko, Oleg - Kalbáč, Martin. Controlled oxygen plasma treatment of single-walled carbon nanotube films improves osteoblastic cells attachment and enhances their proliferation.

In: Carbon, 2011, 49, 9, pp. 2926-2934, ISSN 0008-6223. IF = 5.378

Xue, FT.- Kraus, JM.- Labby, KJ- Ji, HT.- Mataka, J.- Xia, GY.- Li, HY.- Delker, SL.- Roman, LJ.- Martásek, Pavel - Pouos, TL.- Silverman, RB.

Improved Synthesis of Chiral Pyrrolidine Inhibitors and Their Binding Properties to Neuronal Nitric Oxide Synthase.

In: Journal of Medicinal Chemistry, 2011, 54, 18, pp. 6399-6403, ISSN 0022-2623. IF = 5.248

Xue, FT.- Fang, JG.- Delker, SL.- Li, HY.- Martásek, Pavel- Roman, LJ.- Poulos, TL.- Silverman, RB.

Symmetric Double-Headed Aminopyridines, a Novel Strategy for Potent and Membrane-Permeable Inhibitors of Neuronal Nitric Oxide Synthase.

In: Journal of Medicinal Chemistry, 2011, 54, 7, pp. 2039-2048, ISSN 0022-2623. IF = 5.248

Scarpa, Mauritii - Almássy, Zsuzsanna - Beck, Michael - Bodamer, Olaf - Burce, Iain - De Meirleir, Linda - Guffon, Nathalie - Guillén-Navarro, Encarta - Hensman, Pauline - Jones, Simon - Kamin, Wolfgang - Kampmann, Christoph - Lampe, Christina- Lavery, Christine A. - Leao Teles, Elisa - Link, Bianco - Lund, Allan M. - Malm, Gunilla- Pitz, Susanne - Rothera, Michael - Stewart, Catherine - Tylki-Szymanska, Anna - Van der Ploeg, Ans - Walker, Robert - Zeman, Jiří - Wraith, James, E.

Mucopolysaccharidosis type II: European recommendations for the diagnosis and multidisciplinary management of a rare disease.

In: Orphanet Journal of Rare Diseases, 2011, 6, art. n. 72, pp. 1-18, ISSN 1750-1172. IF = 5.074

Karami, S.- Boffetta, P.- Stewart, P.S.- Brennan, P.- Zaridze, D.- Matveev, V.- Janout, V.- Kollarova, H.- Bencko, Vladimír - Navratilova, M.- Szeszenia-Dabrowska, N.- Mates, D.- Gromiec, J.- Slámová, Alena - Chow, W.H.- Rothman, N.- Moore, L.E.

Occupational exposure to dusts and risk of renal cell carcinoma. In: British Journal of Cancer, 2011, 104, 11, pp. 1797-1803, ISSN 0007-0920. IF = 5.042

Soukupová, Jana - Pohlreich, Petr - Seemanová, Eva.

Characterisation of ATM mutations in Slavic Ataxia telangiectasia patients.

In: NeuroMolecular Medicine, 2011, 13, 3, pp. 204-211, ISSN 1535-1084. IF = 5.000

Prof. MUDr. Aleš Žák, DrSc. Vice-Dean for Scientific Activities Journals with the highest IF where the Faculty staff published in 2011

Journals with the highest IF where the Faculty staff published in 2011  Title	ISSN	Country	IF 2011
Lancet	0140-6736	Great Britain	38.278
Nature Genetics	1061-4036	USA	35.532
Lancet Neurology	1474-4422	Great Britain	23.462
Lancet Oncology	1470-2045	Great Britain	22.589
Circulation	0009-7322	USA	14.739
Journal of the American College of Cardiology	0735-1097	USA	14.156
Gastroenterology	0016-5085	USA	11.675
Archives of Internal Medicine	0003-9926	USA	11.462
ACS Nano	1936-0851	USA	11.421
Annals of Neurology	0364-5134	USA	11.089
American Journal of Respiratory and Critical Care Medicine	1073-449X	USA	11.080
American Journal of Human Genetics	0002-9297	USA	10.603
European Heart Journal	0195-668X	Great Britain	10.478
Blood	0006-4971	USA	9.898
Proceedings of the National Academy of Sciences of the USA	0027-8424	USA	9.681
Human Reproduction Update	1355-4786	Great Britain	9.234
Embo Journal	0261-4189	USA	9.205
Annals of the Rheumatic Diseases	0003-4967	Great Britain	8.727
PLoS Genetics	1553-7390	USA	8.694
Neurology	0028-3878	USA	8.312
Nucleic Acids Research	0305-1048	Great Britain	8.026
Arthritis & Rheumatism	0004-3591	USA	7.866
Human Molecular Genetics	0964-6906	Great Britain	7.636
Embo Reports	1469-221X	Great Britain	7.355
American Journal of Gastroenterology	0002-9270	USA	7.282
Nature Reviews Nephrology	1759-5061	USA	7.092
International Journal of Cardiology	0167-5273	Ireland	7.078
Haematologica	0390-6078	Italy	6.424
International Journal of Epidemiology	0300-5771	Great Britain	6.414
Critical Care Medicine	0090-3493	USA	6.330
Emerging Infectious Diseases	1080-6040	USA	6.169
Cardiovascular Research	0008-6363	Great Britain	6.064
Journal of Clinical Endocrinology and Metabolism	0021-972X	USA	5.967
Psychoneuroendocrinology	0306-4530	Great Britain	5.809
Human Mutation	1059-7794	USA	5.686
Biosensors & Bioelectronics	0956-5663	Netherlands	5.602
International Journal of Cancer	0020-7136	Switzerland	5.444
Free Radical Biology and Medicine	0891-5849	USA	5.423
Intensive Care Medicine	0342-4642	USA	5.399
Carbon	0008-6223	Great Britain	5.378
Journal of Medicinal Chemistry	0022-2623	USA	5.248
Orphanet Journal of Rare Diseases	1750-1172	Great Britain	5.074
British Journal of Cancer	0007-0920	Great Britain	5.042
NeuroMolecular Medicine	1535-1084	USA	5.000

Total publishing output of the First Faculty of Medicine in 2001–2011

Type of document	POINTS	2001	2002	2003	2004	2005	2006	2007	2008	2009	2010	2011
primary publications in scientific / professional journals with IF	7	268	297	324	271	328	389	457	379	411	453	418
primary publications in scientific / professional journals without IF	2/1.5	712	657	597	716	731	570	501	320	320	267	281
synoptic articles in scientific / professional journals with IF	10	15	7	21	22	25	26	38	42	41	43	43
synoptic articles in scientific / professional journals without IF	3/2	235	266	311	276	275	407	360	394	382	424	416
translation of articles in scientific / professional journals, or of chapters in monographs to/from Czech language	0.25 / 0.5	39	26	55	45	12	29	31	0	0	1	0
case studies	3.5 / 1 / 0.75	31	39	44	47	51	51	53	62	64	70	57
primary articles in newspapers or popularizing scientific journals	0.2	85	60	101	114	1	60	85	85	8	20	29
other types of articles in scientific / professional journals	0.2	98	81	121	111	167	182	163	184	144	94	119
abstracts of conference presentations in scientific / professional journals with IF	This category has	not bee	n observ	ed since	2008.							
biographic articles (anniversaries, obituaries) in scientific / professional journals	0.2	12	17	24	30	34	23	46	24	10	6	12
reports of conferences and professional association sessions in scientific / professional journals	0.2	26	29	26	33	34	41	38	23	14	34	15
letter to the editors in scientific / professional journals with IF	2	2	3	11	2	4	12	7	12	15	23	15
letter to the editors in scientific / professional journals without IF	0.5	5	6	9	8	74	7	1	3	2	1	5
multicentric studies in scientific / professional journals with IF **)	7	n.a.	n.a.	n.a.	n.a.	n.a.	n.a.	n.a.	9	15	14	13
multicentric studies in scientific / professional journals without IF**)	2/1.5	n.a.	n.a.	n.a.	n.a.	n.a.	n.a.	n.a.	1	4	2	9
publications in proceedings/collections, entries in Pharmindex, Repetitorium, Doporučené postupy in Czech / Slovak language	1	83	123	1127	91	107	141	103	114	77	114	102
$publications in \ proceedings/collections in \ other \ than \ Czech\ /\ Slovaklanguage$	2	60	68	71	61	57	49	43	50	46	19	29
chapters in monographs in Czech / Slovak language *)	0.5	206	213	184	296	424	324	277	216	217	232	190
chapters in monographs in other than Czech / Slovak language *)	1	28	24	21	38	15	23	19	17	35	36	36
monographs in Czech / Slovak language	0.5	64	55	61	52	61	55	54	45	34	34	39
monographs in other than Czech / Slovak language	1	0	1	0	2	6	3	1	4	3	5	1
textbooks, cyclopaedias, manuals, reference books, dictionaries, popularizing literature in Czech / Slovak language *)	0.5 / 0.2	52	114	45	120	21	94	195	109	91	67	120
textbooks, cyclopaedias, manuals, reference books, dictionaries, popularizing literature in other than Czech / Slovak language *)	1/0.4	1	0	4	39	2	4	5	3	7	1	3
patents and inventions, methods	10	1	5	4	2	4	2	1	10	11	2	4
doctorate and professor degree dissertations and theses, MBA theses	2	18	11	23	12	10	11	21	10	15	16	12
scientific/educational presentations: audio, CD, film, video, DVD, 3D, multimedia, data file, SW, expert system, www-document	2	24	89	41	30	9	68	72	73	16	15	33
any other abstracts, miscellaneous (all except for the category conference abstracts)	0.15 / 0.15 / 0.3	932	1,162	10	70	67	105	141	72	161	46	210
Total number of publications		2,997	3,353	3,235	2,488	2,519	2,676	2,712	2,261	2,143	2,039	2211
Number of authors from the First Faculty of Medicine		969	1028	791	896	836	1,167	1,127	1,105	1,083	1,229	1297
Total IF of publications in the category primary/synoptic article with IF		769.6	704.3	902.6	756.1	1,160.8	1,294.6	1,530.8	1,566.3	1,345.2	1,755.2	1483,7
Number of authors from the First Faculty of Medicine, publishing in journals with IF		356	403	449	461	384	555	547	569	570	637	639
Number of quotations in SCI		4,720	5,852	7,150	9,710	10,979	13,950	11,440	12,497	14,020	18,389	20,020
Number of authors from the First Faculty of Medicine, quoted in SCI		411	498	420	647	541	678	682	686	728	852	891

<sup>&</sup>quot;) Multicentric studies where the author from the First Faculty of Medicine is shown as one of the main authors and the Faculty is mentioned in the address – n.a. data for the year not collected.

<sup>&</sup>quot;) Value of chapters, monographs, textbooks, cyklopedias, reference books and translations is calculated for every 5 standard pages (every commenced 5 pages; 1 standard page = 30 lines of 60 characters each, or 1,800 characters including spaces) in the publication - indexed in data bases SCOPUS, Web of Science, Medline. Mere editorship or nominal head authorship of a monograph is evaluated as 20 % of the total value of the publication, other authors receive 80 % points of the total value.

Sum total of BIB, SCI and IF points in 2011 – by organization units

Sum tota	l of BIB, SCI and IF points in 2011 – by organization units	DID	CCI	ir.	DID + 2CCI + 2IE1
	Unit	BIB	SCI	IF	BIB + 2×SCI + 3×IF <sup>1</sup>
	3 <sup>rd</sup> Medical Department – Department of Endocrinology and Metabolism	481.11	2,440.50	99.68	5,661.14
2.	Department of Neurology	185.86	1,613.50	118.50	3,768.35
3.	Institute of Inherited Metabolic Disorders	82.78	1,545.00	101.02	3,475.85
4.	Dept. of Rheumatology of First Faculty of Medicine and Rheumatology Institute	109.70	994.00	181.09	2,640.97
5.	Institute of Clinical Biochemistry & Laboratory Medicine	126.83	911.50	72.31	2,166.76
6.	Department of Paediatrics & Adolescent Medicine	61.02	914.50	73.58	2,110.77
7.		157.14	909.50	31.18	2,069.68
8.	Department of Gynaecology and Obstetrics	242.11	748.00	90.70	2,010.20
9.	Department of Nephrology	69.29	786.50	39.89	1,761.97
	2 <sup>nd</sup> Medical Department – Department of Cardiovascular Medicine	112.16	774.00	33.45	1,760.50
	Department of Psychiatry	351.24	586.92	77.97	1,758.98
	Institute of Hygiene and Epidemiology	49.15	797.00	7.61	1,665.98
13.	Institute of Pathological Physiology	125.99	603.50	108.34	1,658.01
14.	Institute of Anatomy	152.04	512.00	54.16	1,338.53
15.	4th Medical Department – Department of Gastroenterology and Hepatology	226.17	426.00	29.03	1,165.27
16.	Institute of Immunology and Microbiology	112.69	354.50	94.54	1,105.30
17.	Institute of Medical Biochemistry	65.71	414.00	37.20	1,005.31
18.	Institute of Biology and Medical Genetics	35.32	465.00	11.42	999.57
19.	Department of Oncology	54.74	291.00	22.50	704.25
20.	Institute of Pharmacology	53.54	275.00	15.54	650.15
21.	Dept. of ENT and Head & Neck Surgery at Motol TH	21.08	257.00	15.17	580.59
22.	Institute of Biophysics and Informatics	51.71	238.50	14.37	571.81
23.	Institute of Biochemistry & Experimental Oncology	39.04	212.50	30.97	556.95
24.	Department of Orthopaedics at Motol TH	17.49	244.00	8.65	531.43
25.	Department of Geriatrics	14.24	226.00	3.35	476.29
26.	Institute of Cell Biology and Pathology	56.31	128.00	51.68	467.34
27.	Department of Occupationl Medicine	54.55	168.00	18.30	445.46
28.	Dept. of Infectious & Tropical Diseases at Bulovka TH	75.23	122.00	32.66	417.21
29.	Institute of Physiology	97.28	124.50	18.61	402.12
30.	Institute of Pathology	22.64	177.00	6.74	396.87
31.	Department of Urology	85.84	141.00	4.98	382.79
32.	Department of Anaesthesiology, Resuscitation and Intensive Medicine	70.11	111.00	27.20	373.70
33.	Dept. of Gynaecology & Obstetrics at Bulovka TH	115.53	115.50	6.59	366.29
34.	Institute of Sexology	76.55	76.00	24.80	302.94
35.	Medical Department at Central Military Hospital	65.70	56.50	41.36	302.78
36.	Department of Radiodiagnostics	9.57	120.00	2.19	256.13
37.	Department of Neurosurgery at Central Military Hospital	31.01	99.00	8.45	254.37
38.	Institute of Histology and Embryology	10.96	110.00	5.33	246.96
39.	Department of Dermatology and Venereology	51.57	75.50	9.20	230.16
40.	3 <sup>rd</sup> Surgical Department at Motol TH	35.00	74.00	15.50	229.51
41.	2 <sup>nd</sup> Surgical Department – Dept. of Cardiovascular Surgery	21.79	88.00	9.84	227.32
42.	1st Surgical Department – Dept. of Abdominal, Thoracic Surgery and Traumatology	41.44	91.00	0.67	225.44
43.	Department of Stomatology	42.09	61.00	19.93	223.88
44.	Department of Ophthalmology	22.64	64.00	16.83	201.13
45.	Institute of Dental Research	23.36	51.00	12.40	162.57
46.	Institute of Forensic Medicine and Toxicology	7.85	63.00	4.51	147.38
47.	Institute for History of Medicine and Foreign Languages	132.67	1.00	1.19	138.25
48.	Institute of Sports Medicine	1.71	64.00	0.77	132.01
49.	Institute of Nuclear Medicine	7.96	55.00	3.58	128.70
50.	Institute of Humanitarian Studies in Medicine	25.22	32.09	10.76	121.67

51.	Department of Rehabilitation Medicine	31.83	22.00	8.92	102.59
52.	Institute of General Medicine	31.50	27.00	0.00	85.50
53.	Surgical Department at Bulovka TH	0.50	36.00	0.00	72.50
54.	Institute of Public Health and Medical Law	59.47	5.50	0.00	70.47
55.	Surgical Department at Thomayer TH	7.47	29.00	0.35	66.51
56.	Institute of Nursing Theory and Practice	60.19	0.00	0.00	60.19
57.	Department of Paediatrics at Thomayer TH	0.00	27.00	0.00	54.00
58.	Institute of Radiation Oncology at Bulovka TH	0.60	22.00	0.19	45.18
59.	Department of Pneumology at Thomayer TH	37.71	0.00	0.17	38.22
60.	Department of Plastic Surgery at Bulovka TH	7.39	9.00	3.77	36.70
61.	Department of Phoniatrics	2.44	9.00	0.00	20.44
62.	Institute of Clinical & Experimental Haematology	2.14	8.00	0.63	20.04
63.	1st Department of Tuberculosis and Respiratory Diseases	11.19	3.00	0.00	17.19
64.	Department of Radiodiagnostics at Bulovka TH	0.00	8.00	0.00	16.00
65.	Department of Orthopaedics at Bulovka TH	2.75	3.00	0.00	8.75
66.	Centre of Experimental Biomodels	0.17	2.50	0.00	5.17
67.	Department of computer technology	2.08	0.00	0.00	2.08
68.	Dept. of Anaesthesiology and Resuscitation at Thomayer TH	1.98	0.00	0.00	1.98
69.	Department of Ophthalmology at Central Military Hospital	1.33	0.00	0.00	1.33
70.–72.	Institute of Physical Education	0.00	0.00	0.00	0.00
	Institute of Spa Medicine	0.00	0.00	0.00	0.00
	Institute of Scientific Information	0.00	0.00	0.00	0.00

<sup>&</sup>lt;sup>1</sup> BIB/SCI/IF have been weighted in the total as follows: the number of BIB points plus the doubled number of SCI points plus the triple number of IF points.



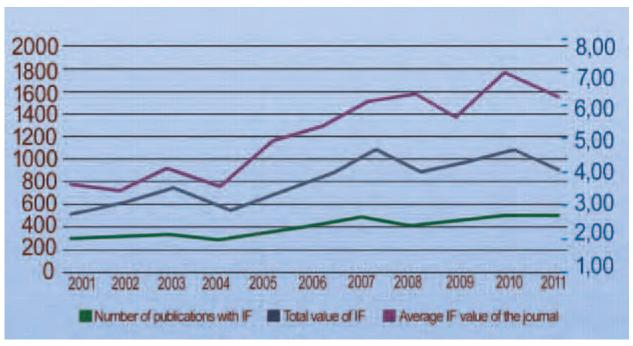
Opening the Imaging Centre for Biomedicine and Medical Nanotechnologies of the First Faculty of Medicine (Projekt OPPK CZ.2.16/3.1.00/24010) in the Purkinje Building. Rector of Charles University Prof. Václav Hampl (first right) attended the ceremony

## DEVELOPMENT OF PUBLISHING ACTIVITY IN JOURNALS WITH IF NUMBER OF PUBLICATIONS – IF TOTAL IN 2000–2010

The value of the impact factor (IF) is a bibliometric parameter which has a long tradition. It is related to the importance of the journal and its values are yearly published by the Journal Citation Report, part of the Web of Knowledge  $^{\text{TM}}$  data base. An author's aim is always to publish in the periodical with an IF that is as high as possible.

Year	Number of publications with IF	Sum total of IF values of journals with the respective publications	Average IF value of y journal
2001	287	769.6	2.68
2002	299	704.3	2.36
2003	345	902.6	2.62
2004	293	756.1	2.58
2005	353	1,160.8	3.29
2006	415	1,294.6	3.12
2007	495	1,530.8	3.09
2008	421	1,566.3	3.72
2009	452	1,345.2	2.98
2010	493	1,755.2	3.56
2011	489	1,483.7	3.03

Number of publications in journals and their increase in terms of quantity and quality Average IF value of publications by authors from the First Faculty of Medicine



## SCIENCE AND RESEARCH

Number of publications in journals with impact factor (2003–2011)

Interval IF		2004			2005			2006			2007	
	original	synoptic	total									
50.000-52.589	0	0	0	0	0	0	0	0	0	2	0	2
40.000-49.999	0	0	0	0	0	0	0	0	0	0	0	0
30.000-39.999	0	0	0	0	0	0	3	0	3	0	0	0
20.000-29.000	1	1	2	6	0	6	1	0	1	2	1	3
15.000-19.999	0	0	0	2	0	2	2	0	2	0	0	0
10.000-14.999	5	0	5	11	0	11	2	2	4	6	0	6
9.000-9.999	2	0	2	1	0	1	1	0	1	4	0	4
8.000-8.999	0	0	0	3	0	3	1	4	5	2	0	2
7.000-7.999	7	0	7	5	0	5	12	0	12	7	0	7
6.000-6.999	13	1	14	7	1	8	6	0	6	6	2	8
5.000-5.999	12	1	13	5	0	5	20	1	21	27	3	30
4.000-4.999	7	0	7	29	1	30	25	1	26	33	2	35
3.000-3.999	32	5	37	37	2	39	52	1	53	58	10	68
2.000-2.999	49	2	51	64	6	70	97	3	100	95	5	100
1.000-1.999	79	6	85	93	4	97	75	3	78	102	10	112
0.001-0.999	65	5	70	68	8	76	91	12	103	104	14	118
TOTAL	272	21	293	331	22	353	388	27	415	448	47	495

Interval IF		2008			2009		2010			2011		
	original	synoptic	total									
50.000-52.589	2	0	2	0	0	0	1	0	1	0	0	0
40.000-49.999	0	0	0	0	0	0	0	0	0	0	0	0
30.000-39.999	10	0	10	1	0	1	6	0	6	3	0	3
20.000-29.000	2	1	3	0	0	0	0	1	1	1	1	2
15.000-19.999	2	0	2	4	0	4	3	0	3	0	0	0
10.000-14.999	2	1	3	9	1	10	6	0	6	7	1	10
9.000-9.999	1	0	1	4	0	4	8	3	11	4	0	6
8.000-8.999	1	1	2	6	0	6	8	1	9	13	2	18
7.000-7.999	10	1	11	7	2	9	2	0	2	5	1	8
6.000-6.999	8	2	10	9	2	11	13	0	13	5	0	5
5.000-5.999	20	1	21	12	2	14	24	0	24	16	0	16
4.000-4.999	30	1	31	35	0	35	32	3	35	43	1	44
3.000-3.999	47	5	52	59	5	64	53	3	56	65	6	71
2.000-2.999	79	7	86	85	2	87	105	6	111	95	6	101
1.000-1.999	129	17	146	133	10	143	138	14	152	113	10	123
0.001-0.999	41	9	50	53	18	71	50	13	63	41	15	56
TOTAL	384	46	430	417	42	459	449	44	493	411	43	454

#### **HIRSCH INDEX**

The Web of Science data base enables to generate the Hirsch index (H-index) for both particular authors and whole institutions. For the first time in 2007, this new index became part of evaluation of scientific and professional activity of the Faculty staff. In this year's evaluation we therefore have the chance to compare the development between past years. By 31st December 2007 the h-index was 46, by 31st December 2008 it has reached the value of h-index = 51, and by 31st December 2009 we reached the h-index = 55, by 31st December 2010 it was the h-index = 61, by 31st December 2011 the h-index = 68, and by 31st December 2012 it reached as high as h-index = 74.

Hirsch index of authors from the First Faculty of Medicine 2007–2012

H-index	2007	2008	2009	2010	2011	2012
60-69	0	1	1	1	1	1
50-59	0	1	0	0	0	0
40-49	0	1	1	0	2	2
30–39	2	1	2	3	3	4
20-29	11	10	11	10	14	19
15–19	8	18	22	33	32	31
10–14	50	56	66	64	81	102
5–9	154	189	215	238	254	261
3–4	147	195	208	197	214	229
1–2	265	292	312	313	306	271
TOTAL	637	764	838	859	907	920



One of the special guests interviewed in the Chair for Faust was Prof. Pavel Dungl, the Head of the Department of Orthopaedics at Bulovka Hospital and one of the most renowned Czech orthopaedists

H-index – authors from the First Faculty of Medicine who achieved  $h \ge 8$  in 2012

H-index – authors fro		-
Surname	First name	H-index
Městecký	Jiří	65
Prchal	Josef	49
Martásek	Pavel	40
Pravenec	Michal	36
Křen	Vladimír	32
Štěpán	Jan	32
Tlaskalová	Helena	30
Pavelka	Karel	29
Houštěk	Josef	28
Haluzík	Martin	27
Raška	Ivan	26
Bencko	Vladimír	24
Tesař	Vladimír	24
Vymazal	Josef	23
Elleder	Milan	22
Halata	Zdeněk	22
Navrátil	Tomáš	22
Nevšímalová	Soňa	22
Smetana	Karel	22
Zeman	Jiří	22
Havrdová	Eva	21
Hynie	Sixtus	21
Škrha	Jan	21
Vencovský	Jiří	21
Zima	Tomáš	21
Kožich	Viktor	20
Sedmera	David	19
Bednár	Ján	18
Horký	Karel	18
Krejčí	Ivan	18
Linhart	Aleš	18
Nohýnková	Eva	18
Stříž	Ilja	18
Tichá	Marie	18
Grim	Miloš	17
Jonák	Jiří	17
Kmoch	Stanislav	17
Křenová	Drahomíra	17
Křepela	Evžen	17
Marek	Josef	17
Michalová	Kyra	17
Nečas	Emanuel	17
Petruželka	Luboš	17
Aschermann	Michael	16
Cibula	David	16
Hliňák	Zdeněk	16
Kolářová	Libuše	16
Ledvinová	Jana	16
Otová	Berta	16
Pacovský	Vladimír	16

Widimský	Jiří	12
Bob	Petr	11
Cmarko	Dušan	11
Holada	Karel	11
Houšťková	Hana	11
Klenerová	Věra	11
Kostrouch	Zdeněk	11
Malík	Jan	11
Neuwirtová	Radana	11
Pelclová	Daniela	11
Pinskerová	Věra	11
Pláteník	Jan	11
Pokorný	Jaroslav	11
Prázný	Martin	11
Svačina	Štěpán	11
Šeda	Ondřej	11
Škvor	Jiří	11
Šterzl	lvan	11
Vokurka	Martin	11
Živný	Jan	11
Balíková	Marie	10
Betka	Jan	10
Broulík	Petr	10
Calda	Pavel	10
Fialová	Lenka	10
Heissigerová	Jarmila	10
Jáchymová	Marie	10
Jirsa	Milan	10
Julák	Jaroslav	10
Klaschka	Jan	10
Klement	Petr	10
Krijt	Jan	10
Kvasnička	Jan	10
Langmeier	Miloš	10
Mikula	lvan	10
Paclt	lvo	10
Perlík	František	10
Plzák	Jan	10
Podzimek	Štěpán	10
Poupětová	Helena	10
Raboch	Jiří	10
Roth	Jan	10
Sosna	Antonín	10
Strunecká	Anna	10
Šámal	Martin	10
Šedová	Lucie	10
Tesařová	Markéta	10
Vachtenheim	Jiří	10
Vrablík	Michal	10
Wichterle	Dan	10
Zadinová	Marie	10
	Marie	10

Živný	Jaroslav	10
Žák	Aleš	10
Bártlová	Markéta	9
Befekadu	Asfaw	9
Beneš	Vladimír	9
Boudová	Lea	9
Bradna	Pavel	9
Bušková	Jitka	9
Fanta	Michael	9
Fried	Martin	9
Halaška	Michael	9
Hořínek	Aleš	9
Housová	Jitka	9
Chovanec	Martin	9
Ješina	Pavel	9
Kleibl	Zdeněk	9
Klener	Pavel	9
Marečková	Helena	9
Matouš-Malbohan	Ivan	9
Mělková	Zora	9
Olejárová	Marta	9
Paleček	Tomáš	9
Pytlík	Robert	9
Urgošík	Dušan	9
Vítek	Antonín	9
Zavoral	Miroslav	9
Zikán	Michal	9

Zikán	Michal	9
Zvárová	Jana	9
Lukáš	Milan	8
Büchler	Tomáš	8
Dohnalová	Alena	8
Dundr	Pavel	8
Dungl	Pavel	8
Dvořáková	Lenka	8
Eliška	Oldřich	8
Fenclová	Zdenka	8
Fialová	Daniela	8
Jirsová	Kateřina	8
Jirsová	Kateřina	8
Kadlecová	Libuše	8
Kameníková	Ludmila	8
Kemlink	David	8
Kobilková	Jitka	8
Kocna	Petr	8
Kohoutová	Milada	8
Kovářů	Hana	8
Křemen	Jaromír	8
Kučerová	Zdenka	8
Kutinová-Canová	Nikolina	8
Kužel	David	8
Lacina	Lukáš	8
Lacina	Lukáš	8
Límanová	Zdeňka	8

Lincová	Dagmar	8
Lubyová	Barbora	8
Marešová	Dana	8
Maruna	Pavel	8
Novotný	Jan	8
Plavka	Richard	8
Pohlreich	Petr	8
Pokorný	David	8
Ryšavá	Romana	8
Seidl	Zdeněk	8
Seifert	Bohumil	8
Skácel	Tomáš	8
Slanař	Ondřej	8
Stejskal	Lubor	8
Strouhal	Eugen	8
Šefc	Luděk	8
Šída	Pavel	8
Špička	Ivan	8
Štulc	Tomáš	8
Štulík	Jan	8
Šulc	Karel	8
Šusta	Marek	8
Trněný	Marek	8
Vevera	Jan	8
Vítek	František	8
Weiss	Petr	8
Zelinka	Tomáš	8



A distinguished guest to another interview in the series Chair for Faust was His Eminence cardinal Dominik Duka, the  $36^{th}$  Archbishop of Prague, the Primate of Czechia and President of the Czech Bishops' Conference

# THE INSTITUTE OF SCIENTIFIC INFORMATION



#### THE INSTITUTE OF SCIENTIFIC INFORMATION

The objective of the Institute of Scientific Information of the First Faculty of Medicine of Charles University in Prague is to provide complex services and activities to support science and research, education and professional training, as well as other activities pertaining to the Faculty's activities and its promotion.

Further to the chapter about science, research and grant agenda, it is necessary to mention the role of the Institute of Scientific Information in the sphere of promotion of science and research, where its activities are focused on the following aspects:

Keeping records of publication activities and evaluation of scientific work, which had been emphasised as one of the Faculty's priorities, became part of responsibilities of the Institute of Scientific Information in early 1990s. Reports on the results of research, development and innovation were changing in their form throughout the twenty years but each time developing just towards a higher quality. This eventually enabled to optimize the scope of search and evaluation concerning particular records as well as the possibility of export of the data according to appropriate parameters and their combinations.

The basic activities of the Section of Records of Publication Items and Evaluation of Scientific Research of the Institute of Scientific Information included, in particular:

- setting up the data base of publications of the staff of the First Faculty of Medicine;
- transmitting the results of research, development and innovation through the Central library of Charles University to the Information System on Research, Experimental Development and Innovation Register of Information on Science (RIV);
- transmitting the results of research, development and innovation to the Rector Office data base of publications of the staff of Charles University;
- processing the response to the publication (response in citation) and preparing the documents for evaluation of publication activities of the staff of the First Faculty of Medicine;
- preparing, as required by the Faculty, statistical surveys and analyses, which may serve, for example, for compilation of the Annual Report of the First Faculty of Medicine.

At the website of the Institute of Scientific Information, the Section of Records of Publication Items and Evaluation of Scientific Research displays new information on both processing and evaluation of publication activities.

The results of research, development and innovation for 2012 (RIV 2013) have been collected and evaluated through the KOBIS software system. The KOBIS system, which had been in use at the Faculty since 2008 to collect data on publication, was fine-tuned to meet the needs of the First Faculty of Medicine, at the same time observing the exchange format required by RIV and Charles University. The 2013 data will be processed through the novelty all-university system OBD / Ders.

The staff of the Institute of Scientific Information contributed through consultations to preparation of the Dean's Order 18/2012 on *Recording of results of research, development and innovation as well as other intellectual activities.* This regulation came in force on 1st January 2013.

The library and information resources serve as a source of support for scientific and research activities. Thanks to electronic resources, the information can be provided more quickly and fluently, compared to traditional printed media. At the Institute of

Scientific Information, the Section of Reference Services and Management of E-resources is in charge of the complex management of electronic resources of information (such as the issues of licences, access, technological problems, information on the resources offered). The project by the Ministry of Education, Youth and Sport to support research (INFOZ) should have been closed by 31st December 2011. However, the Ministry of Education, Youth and Sport won some additional funds from the Ministry of Finance and could continue the project in 2012 as well. Through Charles University, the staff of the Faculty were able to use a number of data bases of various nature - bibliographic or general reference, multidisciplinal or specialized biomedical. The most frequented bases include Web of Knowledge, MEDLINE, EMBASE, EBSCOHost, EBM Reviews, ProQuest, MicroMedex, Dentistry & Oral Science Source. Characteristics of particular data bases that the Faculty staff have access to is given at the website of the Institute of Scientific Information. Due attention is also given to consortial collections of electronic journals and books. The richest is the collection of full-text periodicals of the publishing house Elsevier (service ScienceDirect), which opens the access to 58,978 journals for the Faculty staff. Other important producers involved are, for example, BMJ Group (BMJ Journals Online Collection), Karger (Karger Online Journals & Archive), Springer/Kluwer (service LINK) and many more.

The staff of the Institute continued to organize a number of regular events every year with the producers allowing demo access to electronic information resources. Demo access to data bases as well as journal and book files becomes a potential guide for acquisition, of course after thorough evaluation of these resources in terms of contents and form, also considering the number of visits, which reflects how much the resource may be utilized.

In 2012, the users had the chance to try free access to the following data bases and e-sources: Medical E-Textbooks (Elsevier), Primal Pictures (Albertina icome Praha), DynaMed (EBSCO), Encyclopaedia Britannica (EBSCO) and Mary Ann Liebert Textbooks (EBSCO). The most sought resource was the collection of books of the publishing house Elsevier (Medical E-Textbooks), of which the most used titles were purchased according to statistical analysis of visits to the collection offered.

More detailed information about all electronic resources is displayed at the website of the Institute of Scientific Information.

By providing reference services, the Institute of Scientific Information meets the users' individual needs. The scope of reference services is really wide, and it is a time-consuming task to provide them. Besides the basic task, which means introduction of a particular user into relevant sources of information, their structure and availability, we answer common questions about the services offered, and in particular about how to use remote access to pre-paid resources, which becomes more and more popular.

Reference services also involve the activities connected with literature search. The number of requests dealt with has been decreasing in 2011, as the total number of orders was 1,032 while in 2011 it was 1,061. This does not mean that literature search is not asked for. Quite the contrary. The point is that, thanks to educative activities of the staff of the Institute of Scientific Information directed to the issues of e-resources (seminars, tutorials as well as individual reference and consultation services), there are more users who are able to do elementary literature search for themselves.

Naturally connected with the search and reference services are the inter-library services, which are intended to obtain the primary documents basing on the outputs of the information resources. Although it has been long believed that everything can be found on the internet, it is not always true, particularly for professional scientific resources. The increase in inter-library services, both national and international, is reflected in the chart below.

One of the basic objectives of the Faculty is tuition and education, and in this respect the Institute of Scientific Information does not lag behind, either.

In the process of education, the Institute of Scientific Information plays a double role: on one hand, its staff actively participate in tuition of students of the First Faculty of Medicine and further education of users, one the other hand the library at the Institute, together with its other units, offers the information background and nice setting for self-study and other forms of education.

Tuition in Bachelor and follow-up Master degree programmes (subjects Basics of scientific work and Propaedeutics of scientific research), both in full-time and combined form of the studies, offers an elaborate system of interconnected lessons that facilitate the student's work with information and provide a basis for writing professional texts, such as seminar projects or diploma theses. Students are given specific practical tasks to do, for example literature search on a specific topic, and these are evaluated and credited.

Another activity of the Institute is organization of educative events for professional as well as lay users in "Tuesday seminars". These vary in their contents. Most topics were about use of electronic resources, such as Web of Science, Book Citation Index, reference managers EndNote Web and EndNote, EBSCO Discovery Service, Discovery systems Primo and Summon, EBSCO – data base interface, Primal Pictures – search in common reference data base, Medical E-Textbooks – access to e-book colections, etc.). The keenest was the interest in the spring seminar on reference managers EndNote Web and EndNote, which was repeated again wih much success in autumn. Other seminars dealt with everyday operation (e.g. data collection for RIV, revision of the library collections, etc.)

Background and support for students from the Institute mainly means provision of the study book collection, maintaining it in keeping with the curricula of particular study subjects taught at the Faculty.

In 2012, the coming first year students got the idea of the library and information system of the Institute of Scientific Information at the introducing camp course in Dobronice. This allowed the students to get familiar with the library of the Institute and the scope of its services as early as the beginning of the academic year, and in a really tranquil atmosphere.

Students can make use of the loan services of the library, borrowing books to study in the resource room or outside.

In 2012, the library of the Institute of Scientific Information continued to develop and fine-tune its activities connected with the loan process. These are to facilitate meeting the users' orders and their needs. First of all, this means interconnection of acquisitions and users' orders on the Study Information System (SIS). Nowadays, electronic prolongation of loans has become routine, an so have consulting services provided to users in the loan process through mobile phone text messages giving notice of expiration etc. In 2012, in co-operation with particular sections of the Dean Office, we managed to set up a system of reminders and demands for overdue loans from the library users, particularly students.

In the academic year 2012–2013, a room was set apart at the library of the Institute of Scientific Information and furbished to enable study of morphological subjects. Expert supervision, and even a share of the expenses, was provided by the team of the Institute of Anatomy, led by Prof. K. Smetana. Here students in the first or second year of studies of both medical and non-medical

programmes can find special literature as well as material aids for the basic subjects – anatomy, morphology, histology, embryology etc.

The library collection of the resource room, focused on core study literature, includes 8,606 copies of titles published in Czech or English language, in printed or electronic form.

It is natural that the loan services of the library are employed not only by students but also by users from among professionals. Mainly these users took the chance and had a Charles University Employee Card made by a mobile card-making unit, which is able to issue ISIC, ITIC and Employee Cards. In three days, more than 300 these documents were made, which also serve for loan service and other services by the Institute of Scientific Information, above all, for direct as well as remote access to electronic information resources.

In 2012, the Institute of Scientific Information continued the tasks whose performance it had been put in charge of by the Faculty management in the past years. Among others, these included digitalization of diploma theses and revision of the library collection.

Since 2006, Charles University has been developing a digital repository, run in the DigiTool system. This enables for long-term storage of documents, management and displaying of electronic documents in most various formats. Now this repository is being completed with full texts of diploma theses above all.

The Institute also performs the tasks ensuing from the Dean's Order 10/2010. In advance, the  $2^{nd}$  stage was completed in 2012, which required to archive the 2009 theses in DigiTool. Having done this job, we began the work on the  $3^{rd}$  stage, when the system should be completed with the theses from the period between 2006 and 2008. By the end of 2012, our Institute transferred 207 theses to the repository.

Another important and time-consuming task to be done by the staff of the Institute of Scientific Information with librarians of the Faculty's departments and institutes was revision of the library collection. The duty to perform regular revisions is imposed by the law, particularly the Library Acts (Act 257/2001 Coll.). Founders of libraries and information institutions are obliged to incorporate this law in their own internal regulations, which is Dean's Order 5/2005 in our case.

The main goal is to perform physical revision of the library collections at the First Faculty of Medicine. Most units, however, used this occasion for updating their library collections, discarding obsolete and disused titles from their libraries on the approval of the Elimination Board. The responsibilities of the Institute of Scientific Information have been widened further; apart from methodological assistance for particular Faculty units and administration of materials needed for the revisions, they include re-catologuing of the actual present collections as well. This means that record of all the revised library documents will step by step processed and converted to the electronic form, and thereby available in the electronic Central Catalogue of Charles University in Prague.

Of the other activities of the Institute, we can highligt its role in the Faculty's publishing policy, connected with the Karolinum publishing house. The Institute of Scientific Information provides the clerical work, which includes the following: (1) compiling the editorial plans for the publisher, considering the data given by particular Faculty units and the approval by the Editorial Board; (2) co-operate with the authors on formal documents required; and (3) preparing the data for possible Rector's appreciation for publications (such as the Rector's Award, competition for the best monograph at Charles University, etc.). In 2012, the Karolinum published 12 titles by authors from the First Faculty of Medicine, while another three titles supplied in 2012 are in print now.

Another sphere of activity of the Institute of Scientific Information is provision of photo- and video services to document the work of the Faculty. In 2012, the video studio made seven educative videos, 32 special videos for e-learning, and 158 videos to be

presented with lectures at congresses and workshops. From video records of surgeries, photographs were exported and further processed for the use in professional and scientific publications. Of much importance is creation and processing of audio records in English for students to practice listening comprehension.

Development of new activities and tasks of the Institute brought about some changes in internal regulatory documents concerning the Institute of Scientific Information and its users too. In 2012, the Institute iniciated the draft document *Operation and loan regulations and other rules of the Institute of Scientific Information of the First Faculty of Medicine of Charles University in Prague and the General Teaching Hospital.* This document, eventually published as Dean's Order 9/2012, stipulates the terms and conditions for using the services and other activities of the Institute of Scientific Information.

Last year, the Institute organized some social events as well. The garden party in June was an occasion to thank the vice-dean for scientific activities, Prof. Žák, for his collaboration and support and present him with the award *The library of my heart*.

Another important event was the exhibition of the historic model of the building at 4 U Nemocnice and photographs documen-

ting its reconstruction. The model, made in 1870s, arouse much interest in the National Museum of Technology, which borrowed it and displayed it in the exhibition called  $How\ Mr$ . Fingerhut became Mr. Náprstek, or 150 years of the Czech Industrial Museum.

In co-operation with some publishing houses, the Institute of Scientific Information organized sale shows of professional literature, much appreciated above all by students, who get a chance to buy books at considerably reduced prices there.

The users of services of the Institute of Scientific Information are kept informed of its activities at the Institute's website. Since 2012 it has included electronic information about current events, new acquisitions etc. through the information system installed on the ground floor in the building of the Institute.

We assume that last year the Institute of Scientific Information took another step in the process of transformation from the traditional concept of a library to an institution providing complex library and information services to all its users.

> Prof. MUDr. Aleš Žák, DrSc. Vice-Dean for Scientific Activities

#### Basic data of the library

2,695
237,041
154
58,978
54
185,628
10,541
135
8,606

<sup>\*</sup> Electronic periodicals activated by subscription, exchange or donation (incl. consorcial titles).

#### Structure of financial resources

	2012	2011	2010	2009
Faculty budget	699,429	384,118	217,898	697,368
Special subsidies	1,729,660	2,154,205	2,622,482	1,916,640
Sponsoring & donations	597,161	215,717	216,227	111,447
Other resources	69,123	1,163,268	1,025,929	971,133
Total	3,095,373	3,917,308	4,082,536	3,696,588

#### Number of inter-library and international loans

	2012	2011	2010	2009
Inter-library – lent	690	695	602	536
Inter-library – borrowed	1,557	1,373	1,326	1,648
International – borrowed	86	97	157	220
Total	2,154	2,025	2,341	1,977

#### Staf

		Actual positions	Converted to full-time positions
Total		28	22.68
Including:	with university degree	14	10.19
	incl. librarian	12	10.91
	with college education	1	1
	incl. librarian	0	0
	with secondary education	12	10.49
	incl. librarian	6	4.49

<sup>\*)</sup> Only employees of the Institute of Scientific Information; those with basic education included in "secondary education".

# LIST OF MONOGRAPHS AND TEXTBOOKS BY AUTHORS OR CO-AUTHORS FROM THE FIRST FACULTY OF MEDICINE, PUBLISHED IN 2011 (BY THE PUBLISHERS)

#### **Academia**

VEJRAŽKA, Martin; SVOBODOVÁ, Dana. *Terminologiae medicae IANUA: úvod do problematiky řeckolatinské lékařské terminologie pro studenty magisterského studia lékařství* [Terminologiae medicae IANUA: Introduction to the issues of Graeco-Latin medical terminology for medical students in Master degree programmes]. 2<sup>nd</sup> ed. Praha: Academia, 2011. 430 pp. ISBN 978-80-200-2017-8.

#### Academia Medica Pragensia

HÖSCHL, Cyril; PRAŠKO, Ján; ROKYTA, Richard (eds.). *Emoce v medicíně* [Emotions in medicine]. Praha : Academia Medica Pragensis, 2011. 200 pp. ISBN 978-80-86694-99-3.

#### **Axonite CZ**

KAREN, Igor; SVAČINA, Štěpán et al. *Diabetes mellitus v primární péči* [Diabetes mellitus in primary care]. Praha : Axonite CZ, 2011. 196 pp. ISBN 978-80-904899-0-5.

SVAČINA, Štěpán; ŠIROKÝ, Jiří ( eds.). *Kuchařka lékařů českých. S nadhledem o životě, jídle a dietních opatřeních* [Cookery book of Czech physicians. Life, food and dietary measures taken easy]. Praha: Axonite CZ, 2011. 144 pp.

#### C. H. Beck

TĚŠINOVÁ, Jolana; ŽĎÁREK, Roman; POLICAR, Radek. *Medicínské právo* [Medical law]. Praha: C. H. Beck, 2011. 414 pp. ISBN 978-80-7400-050-8.

#### **Cambridge Scholars Publishing**

WESTRA, Laura; BOSSELMANN, Klaus; SOSKOLNE, Colin (eds.). *Globalisation and Ecological Integrity in Science and International Law*. Newcastle upon Tyne: Cambridge Scholars Publishing, 2011. 493 pp. ISBN 978-1-4438-2734-8.

#### **Cambridge University Press**

THORPY, Michael J.; BILLIARD, Michael (eds.). *Sleepiness: Causes, Consequences and Treatment*. Cambridge: Cambridge University Press, 2011. 475 pp. ISBN 978-0-521-19886-8.

#### Centrum adiktologie, Psychiatrická klinika, 1. LF UK v Praze a VFN v Praze

ZÁBRANSKÝ, Tomáš; BĚLÁČKOVÁ, Vendula; ŠTEFUNKOVÁ, Michaela et al. *Společenské náklady užívání alkoholu, tabáku a nelegálních drog v ČR v roce 2007* [Social expenses of abuse of alcohol, tobacco and illicit drugs in the Czech Republic in 2007]. Praha: Centrum adiktologie, Psychiatrická klinika, 1. LF UK v Praze a VFN v Praze, 2011. 86 pp. ISBN 978-80-260-1680-9.

#### Cerebrum

MARŠÁLEK, Pavel; ŠVESTKOVÁ, Olga; JANEČKOVÁ, Marcela et al. *Doporučení k organizaci systému zdravotně sociální péče a pacienty po získaném poškození mozku* [Recommendations for organization of the system of health and social care of patients after acquired spine lesions]. Praha: Cerebrum, 2011. 77 pp. ISBN 978-80-904357-5-9.

ROUBAL, Tomáš; MÁTLOVÁ, Martina; SLÁDKOVÁ, Petra et al. *Případová studie společenských nákladů spojených s následky poranění mozku* [Case study into social expenses connected to consequences of brain injury]. Praha: Cerebrum, 2011. 68 pp. ISBN 978-80-904357-6-6.

#### Česká leukemická skupina – pro život

DOUBEK, Michael; MAYER, Jiří (eds.). *Postupy diagnostiky a léč-by leukemií a jejich infekčních komplikací u dospělých pacientů : doporučení České leukemické skupiny – pro život* (CELL) [Diagnostic and therapeutic procedures for leukaemias and their infectious complications in adult patients: Guidelines of the Czech Leukaemia Group for Life]. S.loc. : Česká leukemická skupina – pro život, 2011. 149 pp. ISBN 978-80-260-0929-0.

#### Dolin, s.r.o.

BENCKO, Vladimír; NOVÁK, Jaroslav; SUK, Miloš et al. *Zdraví* a přírodní podmínky (medicína a geologie) [Health and environment: Medicine and Geology]. Praha: Dolin, s.r.o., 2011. 398 pp. ISBN 978-80-905047-0-7.

#### Dr. Josef Raabe

KUKLOVÁ, Ivana; HERLE, Petr et al. *Dermatovenerologie pro vše-obecné praktické lékaře* [Dermatology and venereology for general practitioners]. Praha: Josef Raabe, 2011. 158 pp. ISBN 978-80-87553-28-2.

#### Galér

KLENER, Pavel; KLENER, Pavel. *Základy klinické onkologie* [Basic clinical oncology]. Praha: Galén, 2011. 96 pp. ISBN 978-80-7262-716-5.

KRŠEK, Michal. *Endokrinologie* [Endocrinology]. Praha: Galén, 2011. 97 pp. ISBN 978-80-7262-687-8.

PACÁK, Karel; LAZÚROVÁ, Ivica at al. *Endokrinní nádory nadledvin v současné klinické praxi* [Endocrine tumours of adrenals in recent clinical practice]. Praha: Galén, 2011. 240 pp. ISBN 978-80-7262-819-3.

PERLÍK, František. *Základy farmakologie* [Basic pharmacology]. 2<sup>nd</sup> amm. & rev. ed. Praha: Galén, 2011. 182 pp. ISBN 978-80-7262-759-2.

PETRUŽELKA, Luboš; BABJUK, Marko et al. *Léčba metastatických nádorů ledvin* [Treatment of metastatic tumours of kidneys]. Praha: Galén, 2011. 102 pp. ISBN 978-80-7262-758-5.

POVÝŠIL, Ctibor; ŠTEINER, Ivo et al. *Obecná patologie* [General pathology]. Praha: Galén, 2011. 290 pp. ISBN 978-80-7262-773-8.

SLÁMA, Ondřej; KABELKA, Ladislav; VORLÍČEK, Jiří et al. *Paliationí medicína pro praxi* [Paliative medicine for practice]. 2<sup>nd</sup> ed. Praha: Galén, 2011. 363 pp. ISBN 978-80-7262-849-0.

SOTORNÍK, Ivo; KUTÍLEK, Štěpán et al. *Kostní minerály a skelet při chronickém onemocnění ledvin* [Bone minerals and the skeleton in chronic kidney conditions]. Praha: Galén, 2011.407 pp. ISBN 978-80-7262-769-1.

ZADÁK, Zdeněk; KVĚTINA, Jaroslav et al. *Metodologie předklinického a klinického výzkumu v metabolismu, výživě, imunologii a farmakologii* [Methodology of pre-clinical and clinical research in metabolism, nutrition, immunology and pharmacology]. Praha: Galén, 2011. 333 pp. ISBN 978-80-7262-748-6.

ŽÁK, Aleš; PETRÁŠEK, Jan et al. *Základy vnitřního lékařství* [Basic internal medicine]. Praha: Galén, 2011. 37, 523 pp. ISBN 978-80-7262-697-7.

#### Galén-Karolinum

DRUGA, Rastislav; GRIM, Miloš; DUBOVÝ, Petr. *Anatomie centrálního nervového systému* [Anatomy of the central nervous system]. Praha: Galén-Karolinum, 2011. 219 pp. ISBN 978-80-7262-706-6, ISBN 978-80-246-1895-1.

KLENER, Pavel et al. *Vnitřní lékařství* [Internal medicine].  $4^{th}$  amm. & rev. ed. Praha: Galén - Karolinum, 2011. 42, 1174 pp. ISBN 978-80-7262-705-9, ISBN 978-80-246-1986-6.

#### **Gaudeamus**

VOJTKO, Tibor (ed.). Speciální pedagogika: teorie a praxe oboru v 21. století: příspěvky ke 100. výročí 1. sjezdu pro péči o slabomyslné a školství pomocné v Praze 1909 [Special pedagogy: Theory and practice of the field in 21st century. Papers on the occasion of the 100th anniversary of the first congress on care of the insane and subnormal education, held in Prague in 1909]. Hradec Králové: Gaudeamus, 2011. 278 pp. ISBN 978-80-7435-132-7.

#### Geum

PERUŠIČOVÁ, Jindřiška et al. *Diabetes mellitus 2. typu* [Type 2 diabetes mellitus]. Semily: Geum, 2011. 583 pp. ISBN 978-80-86256-78-8.

#### Grada

BARTŮŇKOVÁ, Jiřina; PAULÍK, Milan et al. *Vyšetřovací metody v imunologii* [Investigation methods in immunology]. 2<sup>nd</sup> amm. & rev. ed. Praha: Grada, 2011. 164 pp. ISBN 978-80-247-3533-7.

ČIHÁK, Radomír et al. *Anatomie. Díl 1* [Anatomy. Vol. 1]. 3<sup>rd</sup> amm. & rev. ed. Praha: Grada, 2011. 534 pp. ISBN 978-80-247-3817-8.

DANEŠ, Luděk. *Předčasná ejakulace* [Premature ejaculation]. Praha: Grada, 2011. 79 pp. ISBN 97880\_247-3915-1.

HAINER, Vojtěch et al. *Základy klinické obezitologie* [Basic clinical obesitology]. 2<sup>nd</sup> amm. & rev. ed. Praha : Grada, 2011. 422 pp. ISBN 978-80-247-3252-7.

JINDROVÁ, Barbora; STŘÍTESKÝ, Martin; KUNSTÝŘ, Jan et al. *Praktické postupy v anestézii* [Practical procedures in anaesthesia]. 194 pp. ISBN 978-80-247-3626-6.

KALVACH, Zdeněk et al. *Křehký pacient a primární péče* [The frail patient and primary care]. Praha: Grada, 2011. 399 pp. ISBN 978-80-247-4026-3.

KITTNAR, Otomar et al. *Lékařská fyziologie* [Medical physiology]. Praha: Grada, 2011. 790 pp. ISBN 978-80-247-23068-4.

KRŠKA, Zdeněk et al. *Techniky a technologie v chirurgických oborech* [Techniques and technologies in surgical specialties]. Praha: Grada, 2011. 262 pp. ISBN 978-80-2417-3815-4.

LUKÁŠ, Karel; ŽÁK, Aleš et al. *Chorobné znaky a příznaky*. Část 2. [Signs and symptoms of disease. Part 2]. Praha: Grada, 2011. 328 pp. ISBN 978-80-247-3728-7.

PTÁČEK, Radek; BARTŮNĚK, Pater et al. *Etika a komunikace v medicíně* [Ethics and communication in medicine]. Praha: Grada, 2011. 528 pp. ISBN 978-80-247-3976-2.

ROZTOČIL, Aleš et al. *Moderní gynekologie* [Modern gynaecology]. Praha: Grada, 2011. 508 pp. ISBN 978-80-247-2832-2.

SVAČINA, Štěpán et al. *Metabolický syndrom – nové postupy* [Metabolic syndrome – new techniques]. Praha : Grada, 2011. 72 pp. ISBN 978-80-247-4092-8.

ZEMAN, Miroslav; KRŠKA, Zdeněk et al. *Chirurgická propedeutika* [Surgical propaedeutics]. 3<sup>rd</sup> amm. & rev. ed. Praha: Grada, 2011. 512 pp. ISBN 978-80-247-3770-6.

ŽÁK, Aleš et al. *Ateroskleróza* [Atherosclerosis]. Praha: Grada, 2011. 183 pp. ISBN 978-80-247-3052-3.

#### Historická společnost Klatovy

ČERNÝ, Karel et al. *Sborník prací z historie a dějin umění* [Collection of papers on history and art history]. 6/2011. Klatovy: Historická společnost Klatovy, 2011. 318 pp. ISBN 978-80-86104-97-3

#### InTech

AKIN, Fulya (ed.). *Basic and Clinical Endocrinology Up-to-Date.* Rijeka: InTech, 2011.

350 pp. ISBN 978-953-307-340-8.

BERLI, Daniel (ed.). *Regenerative Medicine and Tissue Engineering – Cell and Biomaterials*. Rijeka: InTech, 2011. 588 pp. ISBN 978-953-307-663-8.

CHAI, Jianyuan (ed.). *Peptic Ulcer Disease*. Rijeka: InTech, 2011. 482 pp. ISBN 978-953-307-976-9.

IANCU, Cornel (ed.). Advances in Endoscopic Surgery. Rijeka: InTech, 2011. 444 pp. ISBN 978-953-307-717-8.

RIBERO da ROCHA, José Joaquim (ed.). *Endoscopic Procedures in Colon and Rectum*. Rijeka: InTech, 2011. 156 pp. ISBN 978-953-307-677-5.

RIGOBELO, Everlon Cid (ed.). *Hypoglycemia – Causes and Occurrences*. Rijeka: InTech, 2011. 238 pp. ISBN 978-953-307-657-7.

SERRA, Pier Andrea (ed.). New Perspectives in Biosensors Technology and Applications. Rijeka: InTech, 2011. 448 pp. ISBN 978-953-307-448-1.

STOYTCHEVA, Margareta (ed.). *Pesticides in the Modern World – Pesticides Use and Management.* Rijeka: InTech, 2011. 520 pp. ISBN 978-953-307-459-7.

STOYTCHEVA, Margareta (ed.). *Pesticides in the Modern World – Pests Control and Pesticides Exposure and Toxicity Assessment.* Rijeka: InTech, 2011. 614 pp. ISBN 978-953-307-457-3.

ZIMERING, Mark B. (ed.). *Topics in the Prevention, Treatment and Complications of Type 2 Diabetes*. Rijeka: InTech, 2011. 340 pp. ISBN 978-953-307-590-7.

#### **International Implant Foundation Publishing**

GOLDMAN, Tomáš; HIMMLOVÁ, Lucie; IHDE, Stefan et al. *Immediate Loading*. München: International Implant Foundation Publishing, 2011. 316 pp. ISBN 987-3-9813659-1-0.

#### Karger

HERWALD, Heiko; EGESTE, Arne (eds.). *Sepsis: Pro-inflammatory and Anti-inflammatory Responses: Good, Bad or Ugly?* Basel: Karger, 2011. 154 pp. ISBN 978-3-8055-9711-1.

#### Karolinum

CITA, Stanislav. *English for Nursing and Paramedical Professions. Part 1. The Basic Course.* 2<sup>nd</sup> ed. Praha: Karolinum, 2011. 205 pp. ISBN 978-80-246-1990-3.

HENDL, Jan; DOBRÝ, Lubomír et al. *Zdravotní benefity pohybových aktivit* [Health benefits of exercise]. Praha: Karolinum, 2011. 300 pp. ISBN 978-80-246-2000-8.

KULIŠŤÁK, Petr et al. *Případové studie z klinické neuropsychologie* [Case studies of clinical neuropsychology]. Praha : Karolinum, 2011. 279 pp. ISBN 978-80-246-1928-6.

SVOBODOVÁ, Dana. *An Introduction to Greco-Latin Medical Terminology*. 3<sup>rd</sup> ed. Praha: Karolinum, 2011. 358 pp. ISBN 978-80-246-1987-3.

ŠTERN, Petr et al. *Obecná a klinická biochemie* [General and clinical biochemistry]. 2<sup>nd</sup> rev. ed. Praha: Karolinum, 2011. 270 pp., CD-ROM. ISBN 978-80-246-1979-8.

VÍTEK, František. *Lectures on Biophysics with Medical Orientation*. Praha: Karolinum, 2011. 132 pp. ISBN 978-80-246-2006-0.

#### **Manus**

PITSCHMANN, Vladimír et al. *Chemické zbraně a ochrana proti nim* [Chemical weapons and protection against them]. Praha: Manus, 2011. 224 pp. ISBN 978-80-86571-11-9.

#### Masarykova univerzita

Dissertationes archaeologicae Brunenses/Pragensesque – Moravskoslezská škola doktorských studií, Seminář 2 [Dissertationes archaeologicae Brunenses/Pragensesque – Moravian-Silesian school of doctoral studies. Seminar 2]. Brno: Masarykova univerzita, 2011. 144 pp. ISBN 978-80-210-5671-8.

DROZDOVÁ, Eva et al. *Hoštice I za Hanou. Výsledky antropologické analýzy pohřebiště lidu kultury zooncovitých pohárů* [Hoštice I across the Haná: Results of antropological analysis of the burial ground of the bell-shaped cup culture]. Brno: Masarykova univerzita, 2011. 218 pp. ISBN 978-80-210-5643-5.

#### Maxdorf

BROULÍKOVÁ, Alena; KARETOVÁ, Debora; ROČEK, Miloslav (eds.). *Angiologie 2011* [Angiology 2011]. Praha: Maxdorf, 2011. 115 pp. ISBN 978-80-7345-260-5.

DOUBEK, Pavel et al. *Průvodce bipolární poruchou : pro pacienty, jejich rodinné příslušníky a blízké* [Guide to the bipolar disorder: for patients, their families and close people]. Praha : Maxdorf, 2011. 64 pp. ISBN 978-80-7345-265-0.

FAIT, Tomáš; VRABLÍK, Michal; ČEŠKA, Richard et al. *Preventivní medicína* [Preventive medicine]. 2<sup>nd</sup> ext. & rev. ed. Praha: Maxdorf, 2011 770 pp. ISBN 978-80-7345-237-7.

FAIT, Tomáš; SLÍVA, Jiří et al. *Volně prodejné přípravky v gynekologii* [Over-the-counter preparations in gynaecology]. Praha: Maxdorf, 2011. 266 pp. ISBN 978-80-7345-250-6.

HÁNA, Václav. *Hypopituitarismus a diabetes insipidus centralis* [Hypopituitarism and central diabetes insipidus]. Praha: Maxdorf, 2011. 102 pp. ISBN 978-80-7345-241-4.

HERBECK, Georg; ONDRUŠ, Jiří; DVOŘÁK, Vladimír et al. *Atlas kolposkopie* [Atlas of colposcopy]. Praha: Maxdorf, 2011. 514 pp. ISBN 978-80-7345-249-0.

KOLAŘÍK, Dušan; HALAŠKA, Michael; FEYREISL, Jaroslav. *Repetitorium gynekologie* [Repetitory of gynaecology]. 2<sup>nd</sup> updated ed. Praha: Maxdorf, 2011. 1068 pp. ISBN 978-80-7345-267-4.

KOLEK, Vítězslav; KAŠÁK, Viktor; VAŠÁKOVÁ, Martina et al. *Pneumologie* [Pneumology]. Praha: Maxdorf, 2011. 552 pp. ISBN 978-80-7345-255-1.

KUČERA, Eduard; FAIT, Tomáš et al. *Hyperestrogenní stavy v gy-nekologii* [Hyperestrogenous states in gynaecology]. Praha: Maxdorf, 2011. 236 pp. ISBN 978-80-7345-235-3.

MARTAN, Alois et al. *Nové operační přístupy v urogynekologii* [New surgical approaches in urogynaecology]. Praha: Maxdorf, 2011. 177 pp. ISBN 978-80-7345-233-9.

ŠULOVÁ, Lenka; FAIT, Tomáš; WEISS, Petr et al. *Výchova k sexuál-ně reprodukčnímu zdraví* [Education for sexual and reproductive health]. Praha: Maxdorf, 2011. 439 pp. ISBN 978-80-7345-238-40.

VAŠÁKOVÁ, Martina; POLÁK, Jaroslav; MATĚJ, Radoslav. *Intersticiální plicní procesy* [Interstitial lung processes]. Praha: Maxdorf, 2011. 410 pp. ISBN 978-80-7345-251-3.

VOKURKA, Martin; HUGO, Jan et al. *Praktický slovník medicíny* [Practical dictionary of medicine]. 10<sup>th</sup> ed. Praha: Maxdorf, 2011. 519 pp. ISBN 978-80-7345-262-9.

#### **Medical Tribune**

BERNÁŠKOVÁ, Dagmar et al. *Medical Tribune brevíř: Diabetologie/Endokrinologie/Gastroenterologie*: 2011/2012 . [The Medical Tribune breviary: Diabetology/Endocrinology/Gastroenterology: 2011–2012]. 3<sup>rd</sup> ext. & rev. ed. Praha : Medical Tribune 2011. 932 pp. ISBN 978-80-87135-25-9.

#### Mladá fronta

FRANKOVÁ, Vanda et al. *Alzheimerova demence v praxi : konsenzus psychiatricko-neurologicko-geriatrický* [Alzheimer demention in practice: A psychiatric-neurologic-geriatric consensus]. Praha : Mladá fronta, 2011. 70 pp. ISBN 978-80-204-2423-5.

FRIED, Martin et al. *Bariatrická a metabolická chirurgie : nové postupy v léčbě obezity a metabolických poruch* [Bariatric and metabolic surgery: New procedures in treatment of obesity and metabolic disorders]. Praha : Mladá fronta, 2011. 266 pp. ISBN 978-80-204-2424-2.

KRAJSOVÁ, Ivana. Kožní nádory – typy, příčiny vzniku, léčba a prevence. Ilustrovaný průvodce pro každého [Skin tumours – types, oetiology, therapy and prevention: An illustrated guidebook for everyone]. Praha: Mladá fronta, 2011. 55 pp. ISBN 978-80-20424-04-4.

KREJČÍ, Hana. *Těhotenská cukrovka* [Gestational diabetes]. Praha: Mladá fronta, 2011. 39 pp. ISBN 978-80-2042493-8.

OLEJÁROVÁ, Marta. Bechtěrevova nemoc: čtení o nemoci egyptských faraonů, Karla Čapka i vaší [Bechterew disease: Reading about Egyptian pharaohs', Karel Čapek's and your disease]. Praha: Mladá fronta, 2011. 31 pp. ISBN 978-80-204-2568-3.

OLEJÁROVÁ, Marta; KONRÁDOVÁ, Jana. *Lexikon revmatologie pro sestry* [Lexicon of rheumatology for nurses]. Praha: Mladá fronta, 2011. 182 pp. ISBN 978-80-204-2455-6.

SUCHÁNEK, Štěpán; BARKMANOVÁ, Jaroslava; FRIČ, Přemysl. *Rakovina tlustého střeva a konečníku : prevence zabírá* [Carcinoma of the large intestine and rectum: Prevention works]. Praha : Mladá fronta, 2011. 35 pp. ISBN 978-80-204-2474-7.

#### Mlýn

ŠEDINA, Miroslav et al. *Milost v patristice* [Grace in patrology]. Jihlava: Mlýn, 2011. 225 pp. ISBN 978-80-86498-41-6.

#### **Novartis**

PURŠOVÁ, Martina; ROTH, Jan. *Parkinsonova nemoc. Komplexní fyzioterapeutický pohled* [Parkinson's disease: A complex physiotherapic view]. Praha: Novartis, 2011. 53 pp. ISBN not given.

#### **Oxford University Press**

MOLE, Sara; WILLIAMS, Ruth; GOEBEL, Hans (eds.). *The Neuronal Ceroid Lipofuscinoses (Batten Disease)*. 2<sup>nd</sup> ed. Oxford: Oxford University Press, 2011. 448 pp. ISBN 978-0-19-959001-8.

#### Psychiatrické centrum

BANKOVSKÁ-MOTLOVÁ, Lucie; KITZLEROVÁ, Eva; SUCHÁNEK, Pavel; MUDROVÁ, Hana. *Kuchařka pro nemocné psychózou* [A cookery book for psychosis sufferers]. Praha: Psychiatrické centrum, 2011. 87 pp. ISBN 978-80-87142-12-7.

#### **Slovak Academic Press**

ROVENSKÝ, Jozef et al. *Degeneratione a metabolické reumatické choroby vyššieho veku* [Degenerative and metabolic rheumatic diseases of elderly age]. Bratislava: Slovak Academic Press, 2011. 290 pp. ISBN 978-80-8095-068-2.

#### Springer

BOB, Petr. *Brain, Mind and Consciousness: Advances in Neuroscience Research.* New York: Springer, 2011. 141 pp. ISBN 978-1-4614-0435-4.

DONKELAAR, Hans J. ten (ed.). *Clinical Neuroanatomy*. Berlin, Heidelberg: Springer, 2011. 858 pp. ISBN 978-3-642-19133-6.

LUJÁN, Hugo D.; SVÄRD, Staffan (eds.). *Giardia: a Model Organism.* Wien: Springer, 2011. 420 pp. ISBN 978-3-7091-0197-1.

PAMIR, M. Necmettin; SEIFER, Volker; KIRIS, Talat (eds.). *Intraoperative Imaging*. Wien: Springer-Verlag, 2011. 272 pp. ISBN 978-3-211-99650-8.

RITSCHNER, Michael S. (ed.). *Handbook of Schizophrenia Spectrum Disorders. Vol. II: Phenotypic and Endophenotypic Presentations.* 190 pp. Berlin: Springer, 2011. ISBN 978-94-007-0830-3.

#### **Springer Science and Business Media**

SIMEONOV, Lubomír I.; KOCHUBOVSKI, Mihail V.; SIMONOVA, Biana G. (eds.). *Environmental Heavy Metal Pollution and Effects on Child Mental: Risk Assessment and Prevention Strategies*. Dordrecht: Springer Science and Business Media, 2011. 344 pp. ISBN 978-94-007-0252-3.

#### **Taylor & Francis**

WATSON, Donald Ross (ed.). *Melatonin in the Promotion of Health*. 2<sup>nd</sup> ed. New York: Taylor & Francis, 2011. 584 pp. ISBN 978-1-43-983979-9.

#### Togga

HELLER, Jiří; PECINOVSKÁ, Olga (eds.). *Pavučina závislosti : alkoholismus jako nemoc a možnosti efektivní léčby* [The spider web of addiction: alcoholism as a disease and the scope of effective treatment]. Praha: Toga, 2011. 215 pp. ISBN 978-80-87258-62-0.

#### Tritor

BAYER, Milan (ed.). *Pediatrie* [Paediatrics]. Praha: Triton, 2011. 350 pp. ISBN 978-80-7387-388-2.

HANUŠ, Tomáš et al. *Urologie. Lékařské Repetitorium.* Sv. 4. [Urology: Physician's repetitory. Vol. 4]. Praha: Triton, 2011. 207 pp. ISBN 978-80-7387-387-5.

JANOTA, Tomáš. Šok a kardiopulmonální resuscitace [Shock and cardiopulmonary resuscitation]. Praha: Triton, 2011. 57 pp. ISBN 978-80-7387-486-5.

KVAPIL, Milan (ed.). *Diabetologie 2011* [Diabetology 2011]. Praha: Triton, 2011. 285 pp. ISBN 978-80-7387-461-2.

WIDIMSKÝ, Jiří; WIDIMSKÝ, Jiří jr. et al. *Antagonisté renin-angio-tenzin-aldosteronového systému* [Antagonists of the renin-angiotensin-aldosteron system]. Praha: Triton, 2011. 325 pp. ISBN 978-80-7387-499-5.

WIDIMSKÝ, Jiří jr. (ed.). *Arteriální hypertenze - současné klinické trendy 9.* [Arterial hypertension – recent clinical trends 9] Praha : Triton, 2011. 158 pp. ISBN 978-80-7384-459-9.

#### Univerzita Pardubice

KALCHER, Kurt et al. Sensing in Electroanalysis. Volume 6.1. Pardubice: Univerzita Pardubice, 2011. ISBN 978-80-7395-434-5.

#### Úřad vlády České republiky [Office of the Government of the Czech Republic]

MRAVČÍK, Viktor et al. *Výroční zpráva o stavu ve věcech drog v České republice v roce 2010* [Annual report of the state in illicit drug affairs in the Czech Republic in 2010]. Praha: Úřad vlády České republiky, 2011. 160 pp. ISBN 978-80-7440-056-8.

NECHANSKÁ, Blanka et al. *Uživatelé alkoholu a jiných drog ve zdravotnické statistice od roku 1959* [Users of alcohol and other drugs in medical statistics since 1959]. Praha: Úřad vlády České republiky, 2011. 243 pp. ISBN 978-80-7440-048-3.

#### Ústav informatiky AV ČR

## [Institute of Informatics of the Academy of Sciences of the Czech Republic]

NOVÁK, Mirko et al. *Reliability of driver car interaction.* Praha : Ústav informatiky AV ČR; České vysoké učení technické v Praze, Fakulta dopravní, 2011. 216 pp. ISBN 978-80-87136-12-6.

#### Vltavín

VONDRA, Vladimír; KOS, Stanislav; KRÁLÍKOVÁ, Eva et al. *Jak žít s CHOPN?* [How to live with COPD?] Praha: Vltavín, 2011. 54 pp. ISBN 978-80-86587-41-7.

#### Wiley-Blackwell

BOROVANSKÝ, Jan; RILEY, Patrick A. (eds.). *Melanins and Melanosomes*. Weinheim: Wiley-Blackwell, 2011. 407 pp. ISBN 978-3-527-32892-5.

FAROOQUI, Tahira; FAROOQUI, Akhlaq A. (eds.). *Oxidative Stress in Vertebrates and Invertebrates: Molecular Aspects on Cell Signalling.* Hoboken: Wiley-Blackwell, 2011. 414 pp. ISBN 978-1-118-14814-3.

GILHUS, Nils Erik; BARNES, Michael R.; BRAININ, Michael (eds.). *European Handbook of Neurological Management.* Vol. 1. 2<sup>nd</sup> ed. Chichester: Wiley-Blackwell, 2011. 580 pp. ISBN 978-1-4051-8533-2.

#### **Wolters Kluwer**

ČERNÝ, David et al. *Lidské embryo v perspektivě bioetiky* [The human embryo in the aspect of bioethics]. Praha: Wolters Kluwer, 2011. 212 pp. ISBN 97880–7357-648-6.

STEJSKAL, David; ŠEJVL, Jaroslav et al. *Pohřbívání a hřbitovy* [Burials and cemeteries]. Praha: Wolters Kluwer Česká republika, 2011. 461 pp. ISBN 978-80-7357-680-6.

#### **MEMOIR LITERATURE**

#### Galén

Křeslo pro Fausta 2011 [Chair for Faust 2011]. Edited by Jaroslav Hořejší. Praha: Galén, 2011. 303 pp. ISBN 978-80-7262-843-8.

ZIMA, Tomáš et al. 1. lékařská fakulta UK v běhu času [History and present of the First Faculty of Medicine of Charles University in Prague]. Praha: Galén, 2011. 245 pp. ISBN 978-80-7262-570-3.

#### Grada

PTÁČEK, Radek; KUBEK, Milan; KUBÍČEK, Pavel (eds.). Česká lékařská komora. Historie a význam [Czech Medical Chamber: Its history and role]. Praha: Grada, 2011. 253 pp. ISBN 978-80-247-3973-1.

#### Maxdorf

HLAVÁČKOVÁ, Ludmila; SVOBODNÝ, Petr; BŘÍZA, Jan. *Dějiny Všeobecné fakultní nemocnice v Praze 1790-2010* [History of the General Teaching Hospital in Prague: 1790-2010]. Praha: Maxdorf, 2011. 231 pp. ISBN 978-80-7345-243-8.

#### 1. lékařská fakulta Univerzity Karlovy v Praze

ZIMA, Tomáš; STŘEDA, Leoš. *José Rizal, osobnost historie medicíny a národní hrdina Filipín* [José Rizal: the great personality in the history of medicine and national hero of the Philippines]. Praha: 1. lékařská fakulta Univerzity Karlovy v Praze, 2011. 41 pp. ISBN 978-80-254-9746-3.

#### Tritor

JOHN, Ctirad; SVAČINA, Štěpán et al. *O duši medika: jak vzniká* [On the medic's soul: How it is born]. Praha: Triton, 2011. 205 pp. ISBN 978-80-7387-513-8.




The story of the model of the Institute of Pathological Anatomy in Prague is the permanent exhibition of the model of the building at 4 U Nemocnice. This recently discovered exhibit is an accurate image of the building at that time when it housed the Institute of Pathological Anatomy. The author of the exhibition is Assoc. Prof. Ludmila Hlaváčková



At the Academic Club of the First Faculty of Medicine, the photography exhibition My wilderness by Daniel Šulc and Václav Šebek took place

# INTERNATIONAL RELATIONS



#### INTERNATIONAL RELATIONS OF THE FIRST FACULTY OF MEDICINE

International Relations of the First Faculty of Medicine are an important part in the life of the Faculty and are based on its principles of openness and promotion of prestige. The teacher and student exchange within their studies, and particularly international co-operation in the sphere of science enrich the life of the Faculty and bring new stimuli and impulses. In 2012, spite of the difficult economic situation, international co-operation was at a high level in terms of quantity and quality. The figures for exchange programmes as well as once-only events with international participation were comparable to the past years or higher. The Faculty, however, above all focused on promotion of quality of international relations and deepening the contractual connections made before. In spite of stagnation in some areas, the number of bilateral exchanges based on general contracts of Charles University or the First Faculty of Medicine alone increased. Really high is the dynamics in international contacts of particular institutes and departments and their representatives. Our partners abroad include a great number of universities and scientific institutions not only in Europe but also in the USA, Australia, Mexico, Latin America. More and more intensive gets the co-operation with Asian partners, such as Singapore. A new feature is making contacts with some African countries as well.

In education and science, co-operation takes the form of bilateral educative activities in both undergraduate and postgraduate training, seminars and congresses. The proportion of lectures by foreign professors at the First Faculty of Medicine further increased, which was mainly thanks to the better use of possibilities of financing the teachers' mobility. Many foreign presenters took part in conferences and workshops organized by particular institutes as well as professional medical associations in co-operation with the First Faculty of Medicine. The number of our teachers' visits to universities abroad reached a high level.

#### International student exchange and stays abroad

Among the medical faculties of Charles University, it is the First Faculty of Medicine that offers the students with the widest range of international stays and fellowships. In the calendar year 2012, as many as 82 bilateral contracts with partners abroad under the LLP/Erasmus programme were concluded or prolonged. Two new contracts were made with the universities in Madrid and Valladolid (Spain), and another specifically for students in Bachelor degree programmes with the University of Applied Sciences Vienna (Austria). Some of these contracts were adjusted in terms of student mobility to allow for a higher number of outgoing students.



Prof. MUDr. Tomáš Zima, DrSc., MBA Vice-Dean for Outward Relations and Development of the Faculty

On the other hand, contracts were not prolonged with the universities in Copenhagen (Denmark), Krakow (Poland), Lund (Sweden), Paris XII (France), Perugia (Italy) and – for Bachelor degree study programmes – with Wroclaw (Poland) and Belfast (UK).

A key position is still occupied by the ERASMUS programme, which now, since 2008, has become part of the innovated European strategy for educational activities, called Lifelong Learning Programme and also comprising programmes like Comenius, Grundtvig, Leonardo da Vinci or Jean Monet.

Under the ERASMUS programme, altogether 153 our students travelled abroad in 2012, which is 20 more than in the year before. The number of the incoming students was 131. Under the teacher mobility scheme of this programme, only one academic staff member travelled abroad, and one came in. Within the clerical staff exchange, 3 employees travelled for training, and one was a guest at the First Faculty of Medicine.

In co-operation with the Austrian Lions Club Wien, directed by Prof. Herbert Ehringer, 12 students of the First Faculty of Medicine travelled to Austrian hospitals to take a summer placement; this co-operation has existed since 2004 and the Austrian party has still been sponsoring the accommodation costs for some selected students.

The total number of 18 foreign students took individual study placements at the First Faculty of Medicine, while 4 students of the Faculty travelled for individual study placements as "free movers". So far, this form of student exchange has been encountering the law problem of recognition of the student status beyond European exchange programmes. Therefore the Faculty prepared draft to enable these students to take stays for the sphere of theoretical training, and at a time provide – at least to some extent – legal as well as insurance protection.

A considerable activity enhancing the development of international contacts and stays of our students are the placements organized by IFMSA. For one-month placements at the units of the Faculty, 67 students were admitted, while 76 students travelled abroad. They travelled not only to European countries but also overseas. In 2012 we were able to support this exchange activity thanks to the Charles University development programme in the sphere of mobility.

At the same time, Charles University provides a considerable number of scholarships for various professional and language courses, in which our students regularly participate as well. Besides that, a new programme for international post-doc scientists has been developed. Applications for these posts are continuously evaluated, and the First Faculty of Medicine of Charles University possesses several core fields that offer this chance.

The information on bilateral connections made, scope of placements and exchange programmes is through the regularly updated web pages of the Faculty.

#### Scientific and research co-operation

Scientific projects are implemented by the First Faculty of Medicine in co-operation with a great number of institutions worldwide (see the table). Our institutes are involved in grant projects financed from abroad, including European Union and NIH (National Institution of Health, USA), Wellcome Trust, and other projects.

Last year, quite a number of renowned experts visited the Faculty for lectures, seminars or workshops, such as Prof. Duuffy, Prof. Duke-Cohan, Prof. Matsui and many more. The Faculty hosted several delegations of students and/or government representatives, for example the delegation of the Ministry of Health of Vietnam, interested in the system of education in the Czech Republic.

International co-operation brought quite a number of publications with a high impact factor which are result of wide international collaboration with top level institutions. The number of prominent representatives of the First Faculty of Medicine in international professional and scientific organizations and associations, directing committees of international projects, editorial boards and consulting boards keeps up a high level, comparable with universities in highly developed countries.

The Faculty's aim is to achieve an even higher quality in international relations and to promote its reputation abroad. This goal is also pursued by the Faculty's transformation into an open, top-quality and up-to-date basis of medical and biological sciences. The number of contracts made in the past years has achieved a high level: now the first priority of the Faculty is to develop this co-operation further.

Prof. MUDr. Tomáš Zima, DrSc., MBA Vice-Dean for Outward Relations and Development of the Faculty

Numbers of students who participated in the exchange stays in 2011

Programme	Outcoming students	Incoming students
Erasmus	153	131
IFMSA	76	67
Mobility fund	19	-
Lions Club	12	-
Free movers	4	18

ERASMUS programme at the First Faculty of Medicine of Charles University

Academic year	Number of contracts	Outcoming	Incoming
1999–2000	3	5	
2000–2001	4	20	
2001–2002	9	34	2
2002–2003	20	59	4
2003-2004	28	76	36
2004–2005	46	99	46
2005–2006	57	104	67
2006–2007	58	121	65
2007–2008	76	121	69
2008–2009	81	116	93
2009–2010	85	129	89
2010–2011	85	125	90
2011–2012	85	114	89

Survey of partner and co-operator universities and their institutions (source – annual reports of the Faculty departments and institutes)

School	Country
Alexandra Hospital for Children, Sydney	Australia
University of Sydney, Faculty of Medicine	Australia
Herzchirurgie Landesklinikum St. Pölten	Austria
Landesklinikum Thermenregion Mödling, Mödling	Austria
Medical University Graz	Austria
Medical University Linz	Austria
Medical University Vienna	Austria
University of Vienna	Austria
University Hospital Innsbruck	Austria
Institut Julese Bordet, Brussels	Belgium
St. Pierre Para-University Hospital	Belgium
University Hospital, Leuven	Belgium
University of Antwerpen, Antwerp University Hospital	Belgium
University Sao Paulo	Brazil
Université de Montreal	Canada
University of Manitoba, Winnipeg	Canada
University of Toronto	Canada
University Hospital, Copenhagen	Denmark
University of Copenhagen	Denmark
Aarhus University, Aarhus	Denmark
Hôpital Européeen Georges Pompidou, Paris	France
Clinique St. Germain, Brive la Gaillarde	France
Hôpital Cochin Paris	France
Hôpital de la Croix-Rousse Université de Lyon	France
Hôpital La Muette, Paris, Hôpital Sevres, Faculté de Medicine et Pharmacie L'Université de Lyon	France
Hôpital Lariboissière, Paris	France
Hôpital Necker Paris	France
Hôpital Tenon Paris	France
Institut Gustave Roussy, Villejuif	France
Université Paris VI Pierre et Marie Curie, Paris	France
University of Grenoble	France
Charité - Campus Virchow, Humboldt University Berlin	Germany
Johanes Gutenberg University, Mainz	Germany
Max Planck Institut für Molekulare Genetik, Berlin	Germany
Teaching Hospital University of Rostock, Helios-Clinics Schwerin, Schwerin	Germany
Universität J. W. Goethe, Frankfurt am Main	Germany
Universität Hamburg	Germany
Universität Marburg	Germany
Universität Würzburg	Germany
University of Heidelberg, Heidelberg	Germany
University of Münster, Münster	Germany
University of Tübingen, Tübingen	Germany
University of Jena	Germany
University of Munich	Germany
Faculty of Dentistry, University of Cardiff	Great Britain
Heart Hospital London	Great Britain
Charing Cross Hospital London	Great Britain


ال	rce – annual reports of the Faculty departments and I	nstitutes)
	Imperial College of Medicine, University of London	Great Britain
	John Innes Centre, Norwich	Great Britain
	King´s College Hospital, London	Great Britain
	Royal Marsden Hospital London	Great Britain
	School of Clinical Sciences and Community Health, The University of Edinburgh	Great Britain
	St. George's Hospital Medicine School Univ. London	Great Britain
	The Royal London Hospital	Great Britain
	University College London	Great Britain
	University of Cambridge	Great Britain
	University of Edinburgh, Edinburgh	Great Britain
	University of Newcastle upon Tyne	Great Britain
	University of Nottingham, Nottingham	Great Britain
	University of Oxford	Great Britain
	University of Southampton	Great Britain
	Western General Hospital, Edinburgh	Great Britain
	Isztván-Korhácz Hospital, Budapest	Hungary
	San Stephen Hospital, Pötöffy útca, Budapest	Hungary
	The National Maternity Hospital, Dublin, Rotunde Hospital, Dublin	Ireland
	Hebrew University of Jerusalem, Jerusalem	Israel
	Hebrew University, Hadassah School of Dental Medicine Jerusalem	Israel
	Medical Center Holon	Israel
	Catholic University St. Cross, Rome	Italy
	Instituto Europeo di Oncologia, Milan	Italy
	Prima Clinica, L'Mangialli Hospital Univerista Milan	Italy
	Universita La Sapienza	Italy
	University of Verona	Italy
	University Torino	Italy
	Hokkaido University, Sapporo	Japan
	Tokyo University of Tech.&Agr., Graduate School of	Japan
	Bio-Applications and Systems Engineering, Tokyo	заран
	Cathol. Univ. Nijmegen	Netherlands
	University Hospital Rotterdam	Netherlands
	University of Rotterdam	Netherlands
	Centre Medical Amsterdam	Netherlands
	Ślaskie Centrum Chorób Serca, Zabrze	Poland
	Lekárska fakulta Komenského univerzity, Bratislava	Slovakia
	Lekárska fakulta Univerzity J. P. Šafárika Košice	Slovakia
	Národný onkologický ústav Bratislava, Gyn. por. klinika Martin (perinatology)	Slovakia
	Biological Research Centre (CIB), C.S.I.C., Madrid	Spain
	University of Cadiz, Cadiz	Spain
	Biomedical Center, Lund University	Sweden
	Karolinska Institutet, Stockholm	Sweden
	Karolinska Hematology Hospital, Karolinska Hematology Center, Stockholm	Sweden
	University of Lund – Malmö, University of Göteborg	Sweden
	Basler Kinderspital	Switzerland
	Friedrich Miescher Institut, Basel	Switzerland
	University of Berne, Bern	Switzerland

Switzerland
USA

University Hospital, Pittsburg	USA
University Hospital, Rochester, MN	USA
University of Arizona	USA
University of California, Berkeley, CA	USA
University of California, San Diego, CA	USA
University of Colorado, Denver	USA
University of Chicago, IL	USA
University of Iowa	USA
University of Pennsylvania School of Medicine, Philadelphia	USA
University of Texas, Dallas	USA
University of Utah, Salt Lake City	USA
University of Washington, Seattle, WA	USA
Baylor College of Medicine Houston	USA
Harvard University	USA
Wadsworth Center	USA
West Virginia University	USA
Wisconsin University, Madison	USA




At the Academic Club of the First Faculty of Medicine in Faust House, Prof. Tomáš Zima conferred the awards for winners of the 13<sup>th</sup> annual student scientific conference. Extraordinary prizes were also conferred by the sponsors – director Dr. Lubomír Houdek for Nakladatelství Galén s. r. o., sales manager Mr. Martin Klecek for Nakladatelství Grada Publishing a. s., editor-in-chief Dr. Markéta Mikšová for Zdravotnické noviny, and editor-in-chief Dr. Tomáš Novotný for Medical Tribune





The First Faculty of Medicine, together with the Union of Czech Medical Students, the General Teaching Hospital, District Police of Prague 2 and IFMSA organized the 2012 Children's Fair under the auspices of the Mayor of Prague 2

## **OUTWARD RELATIONS**



#### **OUTWARD RELATIONS**

In the life of the First Faculty of Medicine, 2012 was a year marked with several important changes. Above all, there was the change of the management, which in turn was reflected in the sphere of outward relations and a new trend in communication with the media. The Faculty presented quite a number of successes of its particular organization units in the sphere of science, education and clinical research, organized a great many social events, press conferences, important congresses, presentations of books by authors from the First Faculty of Medicine, chat meetings, lectures, exhibitions, concerts and – in co-operation with student associations – activities for children and the youngest patients of the General Teaching Hospital. In 2012, the Faculty could again boast some finished reconstructions and renovations, the most important of which was the reface of the building of the Dean Office

As the new Dean, Prof. Aleksi Šedo, assumed his office, a consulting team was set up for public relations and a new, even more efficient strategy was adopted in the sphere of presentation of the Faculty both in public and towards its own community. New steps were taken to promote co-operation with the media, and the concept of edition of an E-bulletin of the First Faculty of Medicine on its website was developed. It will be addressed to the academic community and beyond, readily informing about current issues and events at the Faculty. In co-operation with the General Teaching Hospital, the journal *Hospital* will be continued, and in near future it should get a new lay-out.

#### **Special awards**

In 2012, Prof. Borovanský was awarded the Prize of Creative Work for his publication on melanosomes and melanins. The prize-winning book is the world's first monograph with a special focus on melanosomes and melanins, which are essential for direction of properties and functions of subcellular particles. Prof. MUDr. Jan Borovanský, CSc. FTI, is the author of two chapters. The award ceremony was held on 4th April 2012 during the solemn assembly on the occasion of the 664th anniversary of Charles University.

On 10<sup>th</sup> December 2012, the Minister of Health, Assoc. Prof. MUDr. Leoš Heger, CSc., conferred awards for extraordinary achievements in the field of medical research and development on authors of the projects supported by the Internal Grant Agency of the Ministry of Health from public resources. A special diploma was awarded to Prof. Martin Haluzík from the First Faculty of Medicine for the project *Role of adipose tissue hormones in occurrence and development of arterial hypertension in patients with obesity* and Assoc. Prof. Tomáš Stopka from the First Faculty of Medicine for the project called *Research into pathogenesis of human leukaemias/lymphomas on manipulation of expression of oncogenous mikroRNA*.

The main award of the Anti-cancer League for a significant paper in the field of oncology was awarded to Dr. Tomáš Büchler from the Department of Oncology of the First Faculty of Medicine and Thomayer Hospital for a paper on the issues of detection of secondary tumours in out-patients observed following the treatment of a testicular tumour. In the field of oncological research, this is one of the most prestigious awards. From Mrs Josefina Napravilová's foundation, two students of the First Faculty of Medicine were awarded for their outstanding progress in studies – Dr. Jana Mojžíšová and Ms Kateřina Guhlová.

Vice-Dean Prof. Tomáš Zima together with Prof. Alois Martan, for the Scientia Foundation, conferred the award of the Scientia Foundation for the best graduates of the year to Dr. Jozef Hudcovský, Dr. Jana Mojžíšová, Dr. Zdeňka Nevrklová, Dr. Tereza Podolská, Dr. Yana Nazlan and Dr. Thilaga Rajendran, who all deserve congratulations.

The Prague Medical Report prize for young authors under 35 years of age was awarded by the journal to Martina Hůlková for her article *Placental tissue as model for pilot study focused on RNA analysis from human foetal tissue*, published in the 2<sup>nd</sup> volume of Prague Medical Report in 2011.

#### Important events and anniversaries

In 2012, there were a number of various special anniversaries to commemorate at the Faculty. On 27th April, the 1st Surgical Department celebrated its 130th anniversary. On this occasion, new busts created by the artist Michal Moravec were unveiled to commemorate former Heads of this Department – Prof. Otakar Kukula, Prof. Eduard Albert, Prof. Rudolf Jedlička and Prof. Karel Maydl. The present Head of 1st Surgical Department – Clinical Department of Abdominal, Thoracic Surgery and Traumatology, Prof. Zdeněk Krška, introduced the guests into the history of the clinical department and the surgical field of Czech medicine in general. One of the special guests was the emeritus Head of the Department, Prof. Baláš. The Jaroslav Ježek Musical School Choir, composed of visually impaired pupils, performed on this occasion.

Another interesting event was the exhibition called *The story* of the model of the Institute of Pathological Anatomy in Prague. At the premises of the former Institute of Pathological Anatomy of the German medical faculty in Prague, a rare model of the building at 4 U Nemocnice was preserved, commissioned for the World Exhibition in London 1861. Eventually, the model was not sent to the London exhibition. Now the records documenting the fates of this curious object have been found in the National Archives; thanks to the emeritus Head of the Institute of Scientific Information, Dr. Alena Malečková, and her successor Dr. Hana Skálová, this model was professionally restored by Mr. Antonín Hruška in 2010 and subsequently exhibited for public. According to the director of the Museum of Architecture and Structural Engineering (part of the National Museum of Technology) Dr. M. Ebel, this functional model of the building of the Institute of Pathological Anatomy is a unique exhibit in this category, as models are usually made before the construction rather than after, and so they do not usually give so detailed image of the inside of the building.

On Wednesday 30<sup>th</sup> May, an ecumenical requiem mass took place in the Holy Trinity church at Podskalí in memory of body donors in benefit of anatomical studies. The mass was celebrated by Father Josef Šplíchal, SDB, for the Roman Catholic Church and Reverend Brother Zdeněk Susa for the Moravian Evangelic Church. Prof. Karel Smetana, the Head of the Institute of Anatomy, introduced this event with a speech, and students of the First Faculty of Medicine added a few words as well. The ensemble Harmonia Mozartiana Pragensis played music at the mass in honour of the deceased.

On the occasion of personal jubilees and for special merits in development of the University, the Rector of Charles University, to the proposal by the Dean of the First Faculty of Medicine, awarded memorial silver medals to Prof. MUDr. Přemysl Strejc, DrSc.; Prof. MUDr. Luboš Petruželka, CSc.; and Prof. Sir Ravinder Maini, FRS.

On the occasion of personal jubilees, conclusions of the terms in office and retirements, or on the occasion of international conferences attended by specialists linked with our faculty, twenty-two Memorial Medals of the First Faculty of Medicine of Charles University and ten Faculty diplomas of honour were awarded.

The Memorial Medals were awarded to the following: Prof. František Antoš, His Eminence cardinal Dominik Duka, Prof. Aleš Linhart, Prof. Alois Martan, Prof. Kyra Michalová, Assoc. Prof. Jiří Neuwirth, Prof. Evžen Růžička, Prof. Karel Smetana, Assoc. Prof. Olga Švestková, Assoc. Prof. Radana Neuwirtová, Assoc. Prof. Martin Vokurka, Prof. Jana Dušková, Prof. Pavel Martásek, Assoc. Prof. Miroslav Peterka, Assoc. Prof. Alice Baxová, Assoc. Prof. Eva Růžičková, Assoc. Prof. Jiří Pašta.

The Faculty diplomas of honour were awarded to Dr. Miroslava Hakošová, Assoc. Prof. Jaroslav Čermák, His Eminence cardinal Dominik Duka, Assoc. Prof. Jaroslava Dušková, Assoc. Prof. Miloš Dvořák, Prof. Pavel Chalupa, Dr. Dana Jurásková, Prof. Ivan Míšek, Assoc. Prof. Jan Pecha, Prof. Richard Plavka, Prof. Ludmila Prokešová, Prof. Julius Špičák, Mrs. Vladěna Topičová, Prof. Josef Vymazal, Assoc. Prof. Roman Zazula, Assoc. Prof. Zuzana Zemanová, Prof. Tomáš Zima, Assoc. Prof. Jaroslav Zvěřina.

In 2011 we all celebrated important jubilees in the lives of the following academic staff members, who had connected their professional careers with the Faculty and contributed to its reputation. These are the following: Prof. Evžen Čech, Prof. Jaromír Hradec, Prof. Pavel Klener, Prof. Václav Pačes, Prof. Pavel Petrovický, Prof. Luboš Petruželka, Prof. Přemysl Strejc, Prof. Miroslav Zeman, Prof. Eduard Zvěřina, Assoc. Prof. Miroslav Špunda, Prof. Štěpán Svačina, Prof. Blanka Říhová, Assoc. Prof. Jan Šváb.

#### **Social events**

It has become traditional that at the beginning of each academic year the First Faculty of Medicine organizes the Medic Prom Ball and the Open Day of the Faculty. And there was no exception to this rule last year either. Also the year 2012 was started with a big social event at the Žofín Palace, the 123rd Medic Prom Ball, and the Open Day, a special event to help those wishing to study at the Faculty, allowing them to meet the representatives of the First Faculty of Medicine and the General Teaching Hospital, and to obtain the information needed for the entrance procedures and studies at the Faculty, which ranks among the prominent medical schools and biomedical research establishments in the Czech Republic as well as in the international scale.

In 2012, the Faculty also took an active role in national and international events such as Open Days of the University, the fair of higher and life-long education Gaudeamus, and the Week of Science and Technology 2012, which took place between 1st and 15th November. At the Academic Club, four "cafés" took place on this occasion, whose topics were Travellers and their role in discovery of the world; Law in picture and stone; Slate gas drilling and hydrolysis; and What are Purkinje fibres in the heart good for?

In 2012, the third annual golf tournament of the First Faculty of Medicine took place in the beautiful environment of the Golf Club in Sokolov, kindly sponsored by the industrial enterprise Sokolovské strojírny a. s.

The key partner for the First Faculty of Medicine has traditionally been the General Teaching Hospital. The Faculty also co-operated with some other partners, such as other faculties of Charles University, the press department of the University, other teaching hospitals, other universities, colleges and secondary schools, Czech Medical Academy, Czech J. E. Purkinje Medical Society, other professional organizations, and last but least scientific and

professional associations, research institutes, government institutions in the provinces of Ministry of Health and Ministry of Education, Youth and Sport, authorities of the city of Prague, and other institutions promoting the progress of human knowledge in medicine, improving the quality of university education in the Czech Republic and abroad. The business sphere has become an important partner too.

Striving to deepen the co-operation with the authorities of the district Prague 2, the Faculty participated in several joint activities with them, including – apart from regular events at the New Town Hall – the Children's Day in the garden of the departments of Psychiatry and Neurology of the First Faculty of Medicine and General Teaching Hospital, held under the auspices of the Mayor of Prague 2, the Student Fair held traditionally by the Charles University Student Union with support from the University, and some more events in the area of Karlov and Albertov as well as some other sites within the district. Our Faculty's idea of the organizing these events has proved worthy and more institutions join the organizers every year. However, it is their growing popularity that is the most important thing.

In 2012, a lot promotional materials about the Faculty were issued, such as the Annual Report, internal regulations of the Faculty, book of proceedings of the 13<sup>th</sup> Student Scientific Conference, a special pictorial calendar of the Faculty for 2013, memorial prints for the alumni and a large number of other prints and publicity materials in both Czech and English, and various goodwill gifts.

#### The Academic Club in Faust House

The Faculty really appreciates the chance to use the premises in the Faust House at Charles Square not only for teaching but also for events held in the Academic Club of the First Faculty of Medicine of Charles University. During the 17 years of its existence, the Academic Club has become a popular venue in medical profession as well as lay public. It has hosted a vast number of press conferences, lectures, workshops, first aid classes, exhibitions, concerts, presentations of books and other social assemblies. The idea of the Faculty management is that the Academic Club may be frequented by students and academic staff of the Faculty above all, and it is pleasing to see that it is mainly used by students of the First Faculty of Medicine, Union of Czech Medical Students, IFMSA and those who organize events for the incoming students in the ERASMUS programme.

Last year, the Academic Club of the First Faculty of Medicine also provided accommodation for some activities of the General Teaching Hospital, Czech Medical Academy, Jonáš Club, and other non-profitmaking professional organizations and charities. Inseparable from the life of the Club were – and still are – regular concerts given by the Dixieland Band of the First Faculty of Medicine, led by Prof. Jiří Tichý.

#### **Press conferences**

In 2012 again, the Academic Club was the venue for press conferences on most varied hot topics, introduced by prominent experts from various units of the First Faculty of Medicine, who let the journalists know about a variety of novelties of different fields of their scientific, educational and clinical work.

Perhaps the most interesting press conferences were those on the occasion of the 3<sup>rd</sup> Prague Interdisciplinary Colloquium; on the occasion of launching the new unique project of active and safe life Seniorinspect; on the occasion of the World Kidney Day and the World Sleep Day; on the occasion of opening of the new clinical Department of Addictology; on the occasion of launching the new endoscopy simulator centre at the 4<sup>th</sup> Medical Department; or on opening of the Biological Material Bank of the First Faculty of Medicine and General Teaching Hospital. Further, at a special

press conference, the journalists got the chance to meet the new Dean of the Faculty, Prof. Aleksi Šedo. Altogether, there were nearly 20 press conferences, some of them organized in co-operation with the General Teaching Hospital, the Anti-cancer League, Academy of Sciences of the Czech Republic, Czech J. E. Purkinje Medical Society, and other institutions. Regular meetings with journalists at the Academic Club of the First Faculty of Medicine in Faust House have proved useful and become a tradition. The Academic Club has been widely accepted as an informal place for the representatives of the media to get informed about recent happenings and novelties of medical science and education.

#### **Chair for Faust**

The Academic Club of the First Faculty of Medicine of Charles University in the Faust House enjoys stable interest from the visitors, coming from medical profession as well as lay public. Since 2000, live interviews called "Chair for Faust" have been taking place here, with interesting personalities from the spheres of science, politics and culture, invited by the Faculty. In 2012 thirteen prominent personalities of Czech and world science and also some other famous people beyond the medical profession who are special to the First Faculty of Medicine accepted the invitation to be interviewed in "Chair for Faust". So the visitors to the club were able to meet Prof. Jan Borovanský, His Eminence cardinal Dominik Duka, Prof. Pavel Dungl, Prof. Jaromír Hradec, Prof. František Adam Janouch, Prof. Viktor Kožich, Prof. Jaroslav Lindner, Prof. Michal Miovský, Prof. Luboš Petrželka, Prof. Jan Royt, Assoc. Prof. Jan Šváb and Assoc. Prof. Petra Tesařová.

#### **Exhibitions**

The beautiful rooms of the Academic Club are more and more often used for exhibitions, and not only from the Faculty environment. The Faculty lends these rooms for this purpose to other faculties of Charles University as well as associations and societies.

In 2012, the inhabitants of the Special Routine Home in Terezín in co-operation with the First Faculty of Medicine organized an exhibition of their pictures and other artefacts called Colours of life in another aspect. Then the Academic Club introduced the exhibition of photographs by Ivan Polák called Specula 2012; and the exhibition *Brontosaurs in the Himalaya*, composed of photos made by members of the Brontosaurus Movement who visited Ladakh in the past six years. An event that attracted wide and keen attention was the exhibition Václav Havel through Oldřich Škácha's camera and the photography exhibition My wilderness by Daniel Šulc and Václav Šebek. The air of Christmas came with the exhibition of pastel and acryl paintings Walks in the landscape by Mrs. Jana Borovanská, a member of the group PAV, composed of amateurs artists of Prague. The interest of the public in some exhibitions was so keen that the Faculty management eventually decided to extend them.

#### **Presentations of books**

It has become traditional to present new titles of books in a special ceremony at the Faculty. In the Academic Club of the First Faculty of Medicine, twenty new books by authors from the First Faculty of Medicine were introduced in the course of the year. The books published in 2012 included *Rozespalý poštmistr čas* 

[Drowsy postmaster Time] by Helena Wernischová, published at Torst, s.r.o., Zdravotní benefity pohybových aktivit - monitorování, intervence, evaluace [Health benefits of exercise: monitoring, intervention, evaluation] by Jan Hendl, Lubomír Dobrý et al., published at Karolinum, Zdraví a přírodní podmínky - geologie a medicina [Health and environment: Medicine and Geology] by Vladimír Bencko, Jaroslav Novák, Miloš Suk and ten other co--authors specialized in natural science, medicine and chemistry, published at Dolin, s. r. o. Books that arouse keen interest among newcomer students were, above all, Obecná patologie [General pathology] and Speciální patologie [Special pathology] by Ctibor Povýšil, Ivo Šteiner et al., published at Galén, s.r.o., publication Biologická léčiva – Teoretické základy a klinická praxe [Biological medications: Theoretical basis and clinical practice], published at Grada Publishing, a. s. The team of authors Ctirad John, Štěpán Svačina, František Houdek introduced the book O duši lékaře [On the physician's soul], which is a sequel to O duši medika [On the medic's soul], both published at the publishing house Triton s.r.o. At the turn of 2013, another new publication was introduced, called Revizní operace totálních náhrad kyčelního kloubu [Revision surgeries of total replacements of the hip joint], published by the authors Ivan Landor, Pavel Vavřík, Jiří Gallo and Antonín Sosna at the MAXDORF publishing house in the specialized series Jessenius; the new book by Štěpán Svačina et al., published at Triton with the title Dietologie pro lékaře, farmaceuty, zdravotní sestry a nutriční terapeuty [Dietology for physicians, pharmacists, nurses and nutritional therapists]; and textbooks translated from English, such as Histology by Renate Lüllmann-Rauch and Langmanov's medical embryology by Thomas W. Sadler, or into English, like Regional Anatomy by Josef Stingl, Miloš Grim and Rastislav Druga. These were published at Galén, s. r. o. and Grada Publishing, a.s. At the formal party of Heads of organization units before Christmas, another two publications were presented. Historický vývoj území Albertova a vysokoškolského areálu v Praze 2 [Historical development of the area of Albertov and the college precinct in Prague 2] by Matouš Houba, published at Karolinum, is a book that is special for the First Faculty of Medicine for specific facts of history it presents. At the same time, the 11th volume of Křeslo pro Fausta [Chair for Faust] was presented, a book of interviews about medicine and life, published at Galén, s.r.o., and sponsored by IBI, s.r.o.

#### **Concerts**

More and more popular are the concerts that the Faculty organizes in churches in the Albertov and Karlov area. In 2012, again, there were two concerts of the cycle *The faculty in the heart of Karlov*. The spring concert, the 15<sup>th</sup> in total, took place in the St. Stephen church in Štěpánská street, featuring *Cantata* by Johann Sebastian Bach and other compositions. The 16<sup>th</sup> concert before Christmas took place in the church of the Holy Virgin and St. Charles the Great at Karlov. The music that sounded in the church was the *Czech Christmas Mass* by Jan Jakub Ryba and *Hymni Adventuales* by Peter Koronthaly. Both concerts were given by Piccolo coro & Piccola orchestra, directed by Mr. Marek Valášek.

Prof. MUDr. Tomáš Zima, DrSc., MBA Vice-Dean for Outward Relations and Development of the Faculty

#### JOURNALS AT THE FIRST FACULTY OF MEDICINE

In 2012, the Faculty was the editor of the bimonthly *Folia Biologica*, the quarterly *Prague Medical Report* and the occasional publication *Acta Universitatis Carolinae – Medica*.

#### Folia Biologica

Editor in chief: Prof. MUDr. Tomáš Zima, DrSc., MBA Executive editors: Prof. MUDr. Jan Bubeník, DrSc.; MUDr. Zdeněk Kostrouch; Prof. MUDr. Karel Smetana, DrSc. Language editor: PhDr. Šárka Takáčová

In 2011, 93 texts were submitted, of which 43 were rejected and 28 accepted to be published. Compared to the 2011, the impact factor remarkably increased to 1.15. These figures testify that the journal ranks among the most influential periodicals on cell and molecular biology, immunology and molecular medicine in the region.

#### **Prague Medical Report**

Editor in chief: Prof. MUDr. Miloš Langmeier, DrSc. Executive editors: Prof. MUDr. M. Babjuk, CSc., MUDr. Kateřina Jandová, PhD.

Language editor: Prof. MUDr. Jaroslav Pokorný, DrSc.

This periodical can be characterized as a clinical multidisciplinary journal, which makes it attractive for clinically focused authors above all. The editors received 54 texts, of which 15 so far were accepted for publication and 19 rejected. The journal prize was awarded to the article M. Hulková et al.: *Placental tissue as model for pilot study focused on RNA analysis from human*.

#### Acta Universitatis Carolinae - Medica

No volume was published.


### Organizational and technical support for edition of the Faculty's journals


Organizational and technical support for edition of the Faculty's journals is provided by Ms Vlasta Helekalová and the technical editorial board composed of Mr Jiří Frühauf and Ms Lucie Šulcová.

Prof. MUDr. Karel Smetana, DrSc. member of Dean's Office Board of the Faculty




Walks in the landscape was the name of an exhibition of pastel and acryl paintings by Mrs. Jana Borovanská, a member of the group PAV, composed of amateurs artists of Prague, which was frequented by public in Faust House





# MANAGING REPORT



## AUDITOR'S REPORT





#### INDEPENDENT AUDITOR'S REPORT

We have audited the accompanying financial statements of The First Faculty of Medicine of Charles University in Prague, which comprise the balance sheet as of 31st December 2012, and the income statement for the year then ended. These financial statements are part of the Charles University in Prague financial statements.

#### Statutory Body's Responsibility for the Financial Statements

The Statutory Body of The First Faculty of Medicine of Charles University in Prague is responsible for the preparation of financial statements that give a true and fair view in accordance with Czech accounting regulations and for such internal control as statutory body determines is necessary to enable the preparation of financial statements that are free from material misstatement, whether due to fraud or error.

#### Auditor's Responsibility

Our responsibility is to express an opinion on these financial statements based on our audit. We conducted our audit in accordance with the Act on Auditors and International Standards on Auditing and the related application guidelines issued by the Chamber of Auditors of the Czech Republic. Those laws and regulations require that we comply with ethical requirements and plan and perform the audit to obtain reasonable assurance whether the financial statements are free from material misstatement.

An audit involves performing procedures to obtain audit evidence about the amounts and disclosures in the financial statements. The procedures selected depend on the auditor's judgment, including the assessment of the risks of material misstatement of the financial statements, whether due to fraud or error. In making those risk assessments, the auditor considers internal control relevant to the entity's preparation of the financial statements that give a true and fair view in order to design audit procedures that are appropriate in the circumstances, but not for the purpose of expressing an opinion on the effectiveness of the

Tel +420 226 220 010 | Fax +420 226 220 012 E-mail info@pkf-cz.com | www.pkf-cz.com PKF Audit s.r.o. | Karlova 48 | | | | | | | | | | | | |

Zapsaná Městským soudem v Praze, oddíl C. vložka 153437, IČ 28924011



entity's internal control. An audit also includes evaluating the appropriateness of accounting policies used and the reasonableness of accounting estimates made by management, as well as evaluating the overall presentation of the financial statements.

We believe that the audit evidence we have obtained is sufficient and appropriate to provide a basis for our audit opinion.

#### Opinion

In our opinion, the financial statements give a true and fair view of the financial position of The First Faculty of Medicine of Charles University in Prague as of 31st December 2012, and of its financial performance for the year then ended in accordance with Czech accounting regulations.

Prague, 3rd May, 2013

PKF Audit s.r.o.

Karlova 455/48, 110 00, Prague 1

Certificate number of the audit firm No. 502

Jan Jindřich

Auditor

Certificate number of the auditor No. 1133

# The First Faculty of Medicine of Charles University in Prague Balance sheet

(in CZK)

For The Year Ended December 31,2012

Indicat		ASSETS		Current accounting period	Previous accounting period  Net	
				Net		
	ı	TOTAL ASSETS (L.02+30)	001	1 740 643 004	1 688 038 229	
A		Fixed assets (I. 03 + 12 + 22)	002	1 357 317 627	1 353 630 953	
A. L	I	Intangible fixed assets (I. 04 to 11)	003	32 299 718	31 219 700	
A. I.	1.	Incorporation expenses	004			
	2.	Research and development	005			
	3.	Software	006	28 396 163	27 257 027	
	4.	Valuable rights	007			
	5	Low value intangible assets	008	3 208 626	3 267 744	
	6.	Other intangible fixed assets	009	694 929	694 929	
	7.	Intangible fixed assets under construction	010			
	8.	Advance payments for intangible fixed assets	011			
E A	D)	Tangible fixed assets (i.13 to 21)	012	2 513 663 628	2 410 354 208	
A. II.	1.	Works of art	013	1 480 943	1 421 558	
	2	Constructions	014	1 327 523 196	1 295 683 617	
	3.	Separate movable items and sets of movable items	015	1 105 591 205	1 052 158 277	
	4	Perennial crops	016			
	5.	Breeding and draught animals	017			
	6.	Low value tangible fixed assets	018	47 135 079	50 780 285	
	7	Tangible fixed assets under construction	019	31 786 653	10 163 919	
	8.	Advance payments for tangible fixed assets	020			
	9.	Other tangible fixed assets	021	146 552	146 552	
A. IV.		Accumulated depreciation (I. 23 to 29)	022	-1 188 645 719	-1 087 942 958	
A. IV.	1.	Accumulated depreciation - software	023	-25 292 839	-22 293 659	
	2.	Accumulated depreciation - low value intangible assets	024	-3 208 626	-3 267 744	
	3.	The state of the s	025	-601 696	-560 250	
	4	Accumulated depreciation - buildings	026	-341 569 903	-312 257 154	
	5.	Accumulated depreciation - equipment	027	-770 691 024	-698 637 303	
	6.	Accumulated depreciation - low value tangible assets	028	-47 135 079	-50 780 28	
	7.	Accumulated depreciation - other tangible assets	029	-146 552	-146 553	



Indicat	ASSETS		Current accounting period	Previous accounting period	
		no.	Net	Net	
В.	Current assets (I. 31+38+48+53)	030	383 325 377	334 407 276	
B. L.	Inventory (I. 32 to 37)	031	1 813 590	1 741 097	
B.1. 1	, Material	032	1 811 055	1 741 097	
2	Work-in-progress and semi-products	033	2 535	0	
3	Finished products	034			
4	Animals	035			
6	, Merchandise	036			
ē	Advance payments for inventory	037			
B. II.	Receivables (1.39 to 47)	038	17 409 464	24 456 724	
B. II. 1	Trade receivables	039	1 081 867	546 055	
2	Other receivables	040	81 869	198 365	
3	Receivables - substantial influence	041			
4	Receivables - employees	042	337 215	180 117	
5	Social security and health insurance	043			
6	Value added tax	044	116 716	198 509	
7	Short-term deposit given	045	5 374 127	12 396 890	
8	Estimated receivables	046	122 952		
9	Other receivables from partners	047	10 294 718	10 936 789	
B. III.	Short-term financial assets (I. 49 to 52)	048	360 891 259	304 466 561	
B. III. 1	Cash and valuables	049	564 734	375 844	
2	Bank accounts	050	360 326 525	304 090 717	
3	Cash in transit	051			
4	Short-term financial assets acquired	052			
B. IV.	Accruais (I. 54 to 56)	053	3 211 064	3 742 893	
B. IV. 1	Deffered expenses	054	3 076 375	3 711 925	
2	Complex deferred costs	055	21 782		
3	Exchange rate differences	056	112 907	30 968	



Indicat	TEXT		Current accounting period	Previous accounting period
	TOTAL LIABILITIES (I. 58 + 87) = 1 001	057	1 739 834 713	1 688 038 227
A.	Capital and reserves (i. 55 + 63)	058	1 504 950 452	1 454 151 233
AL	Total equity (1 60 to 62)	059	1 504 433 043	1 452 648 726
A.I. 1	Equity	060	1 359 540 789	1 355 854 115
	Funds	061	144 892 254	96 794 611
4	Differences from revaluation of assets	062		
A.H.	Profit / loss account 8 14 to 66)	063	517 409	1 502 507
A. II. 1	Profit/loss of current period (+/-)	064	-529 248	503 526
- 3	Profit/loss of current period (+/-) in approval	065	0	
	Accumulated losses/profit from previous years	066	1 909 235	1 861 559
	Intercompany profit/loss account	066	-862 578	-862 578
8	Other sources (1.68 + 73 + 64 + 94)	067	234 884 261	233 886 994
B. I.	Reserves (1.69 to 72)	068		
BIL	Reserves under special statutory regulations	069		
2	Reserves for pension and similar payables	070		
	Income tax reserve	071		
	Other reserves	072		
B. III.	Long-term payables (1.74 to 83)	073		
B. II. 1	Trade payables	074		
-	Payables - controlled and managed organization	075		
3	Payables - substantial influence	076		
	Payables from partners, cooperative members and association members	077		
	Long-term advances received	078		
	Bonds issued	079		
7	Long-term notes payable	080		
	Estimated payables	081		
-	Other payables	082		
10	Deferred tax liability	083		



# AUDITOR'S REPORT

Indicat	TEXT	line no.	Current accounting period	Previous accounting period
B. III	Short term payables (1.85 to 93)	084	80 879 020	90 726 502
B. III. 1	Trade payables	085	2 617 037	2 814 583
2	Payables - controlled and managed organisation	086		
3	Payables from partners	087	-1 244 230	-3 363 849
4	Payables - employees	088	32 551 167	37 204 087
5	Social security and health insurance payable	089	18 174 848	21 254 616
6	Payables - state	090	34 648 062	37 557 510
7.	Payables - local government authority	091	108 852	-845 295
8	Short-term deposits received	092	142 367	217 184
9.	Estimated payables	093	-13 182 615	-7 744 564
10.	Other payables	094	7 063 532	3 632 230
8. IV.	Accruals (1 95 to 97)	095	154 005 241	143 160 492
B. IV. 1	Accrued expenses	096		
2	Deffered revenues	097	153 900 805	142 413 081
3	Exchange rate differences	098	104 436	747 411



# The First Faculty of Medicine of Charles University in Prague Profit And Loss Statement

(in CZK)

For The Year Ended December 31,2012

Europe	Line no	activity		
Expenses	Line no	head	economic	total
Consumption of material (501)	002	91 666 442	1 572 780	93 239 222
Consumption of energy (502)	003	33 286 515	0	33 286 518
Consumption of other non-stockable supplies (503)	004	0	0	
Cost of merchandise sold (504)	005	0	0	
Total services	005	124 952 957	1 572 780	126 525 737
Maintenance (511)	007	53 399 980	148 877	53 548 857
Travel expenses (512)	008	12 297 792	15 430	12 313 222
Representation cost (513)	009	1 496 430	208 725	1 705 154
Other outside services used (518)	010	41 757 286	1 668 461	43 425 747
Wages and salaries (521)	012	463 065 957	2 527 419	465 593 376
Statutory social security expenses (524)	013	151 408 383	462 341	151 870 724
Other social security expenses (525)	014	0	0	- 4
Legal social expenses (527)	015	8 915 147	0	8 915 147
Other social expenses (528)	016	7 101 745	0	7 101 74
Road tax (531)	018	12 515	Ó	12 51
Property tax (532)	019		5 883	5 893
Other taxes and fees (538)	020	5 348		5 34
Total other services	021	739 460 583	5 037 146	744 497 728
Contractual fines and penalties (541)	022	0	0	
Other penalties (542)	023	0	22 855	22 65
write-off of uncollectibles (543)	024	93 001		93 00
interest (544)	025			
Exchange rate loses (545)	026	1 231 614	30 835,41	1 262 450
Gifts (546)	027			
shortages and losses (548)	028	101 051	3	101 05
Other expenses (549)	029	94 479 661	3 987 201	98 466 86
Total amortization	030	95 905 327	4 040 691	99 946 018
Amortization of intangible and depreciation of tangible assets (551)	031	124 823 920	0	124 823 920
Net book value of sold tangible and intangible assets (552)	032	0	0	
Sold securities and deposits (553)	033	0	0	
Purchase price of sold raw materials (554)	034	0	242 911	242 91
Creation of legal reserves (556)	035	0	0	11
Creation of legal allowances (559)	037	0	0	
Contribution given org. Unit (581)	038	0	0	
Contribution given (582)	039	0	0	1
Total expenses	042	1 085 142 786	10 893 528	1 096 036 314
Internal expenses	042	2 535 521	323 278	2 858 79
Total expenses incl. Internal expenses	042	1 087 678 307	11 216 806	1 098 895 113

Revenues	Line no	activity			
Kevenues		head	economic	total	
Total Revenues from own production and services	043	203 885 154	14 181 303	218 066 457	
Revenues from own products (601)	044				
Revenues from rendering services (602)	045	203 885 154	14 181 303	218 066 457	
Revenues from merchandise (604)	046	0	0	(	
Change in inventory of work in progress (611)	048	0	o		
Change in inventory of semi-finished products (612)	049	0	0		
Change in inventory of own products (613)	050	0	0		
Change in inventory of animals (614)	051	0	0	(	
Capitalisation of materials and merchandise (621)	053	0	0		
Capitalisation of own services (622)	054	0	0		
Capitalisation of intangible assets (623)	055	0	0		
Capitalisation of tangible assets (624)	056	0	0		
Total of other revenues	057	170 895 920	2 825 841	173 721 760	
Contractual lines and delay interest (641)	058	0	. 0		
Other fines and penalties (642)	059	0	0		
Revenues from un-collectable receivables (643)	060	0	0		
Interest (644)	061	3 108 128	2 002 981	5 111 106	
Exchange rate profits (645)	062	2 421 334	21 112	2 442 446	
Clearing of equity accounts (648)	063	27 519 265	0	27 519 265	
Other revenues (649)	064	137 847 193	801 747	138 648 940	
Total revenues from sale	065	1 008 758	1 361 524	2 370 281	
Revenues from sale of tangible and intangible assets (852)	066	1 004 530,00		1 004 530,00	
Revenues from sale of securities and deposits (653)	067				
Revenues from sale of raw materials (654)	880	4 228	1 361 524	1 365 752	
Revenues from short-term financial assets (655)	069				
Clearing of legal reserves (656)	070				
Revenues from long-term financial assets (657)	071				
Clearing of legal allowances (659)	072				
Contributions received from operational units (881)	074				
Contributions received (682)	075				
Membership fees received (684)	076			Annual Control	
Total operating grants	077	700 485 989	0	700 485 989	
Opetaring grants (691)	078	700 485 989	0	700 485 989	
Total revenues	079	1 076 275 821	18 368 667	1 094 644 488	
Internal revenues	079	3 604 593	925 076	4 529 669	
Total revenues incl. Internal revenues	079	1 079 880 413	19 293 743	1 099 174 157	

Net income/loss before taxation	080	-7 797 894	8 076 937	279 043
Income tax - current year	081	0	0	0
Net income/loss after taxation	082	-7 797 894	8 076 937	279 043




Assoc. Prof. Petra Tesařová, a prominent personality in the field of oncology, accepted the invitation to Chair for Faust



At the Academic Club in Faust House, two new publications were presented – General pathology and Special pathology, both written by Ctibor Povýšil, Ivo Šteiner et al. and published at Galén, s. r. o.

# ATTACHMENTS



# STUDENTS'ACTIVITIES



#### UNION OF CZECH MEDICAL STUDENTS

Last year, 2012, the Union of Czech Medical Students enjoyed a period of real stability. So in this Annual Report I would like to put emphasis on the continuity and tradition of the Union of Czech Medical Students, which has taken its firm roots at the Faculty. I do believe this will be the case in future as well. Like the Union of Czech Medical Students is beneficial for our Faculty, the support from the Faculty is of equal importance for the existence of the Union.

By 21st November 2012, an incredible number of 1,342 members were registered at the Faculty, which again means more members than the year before. This increase would hardly be possible without the chance to present our Union at the freshmen's summer camp at Dobronice. That is actually what made the still widening pool of our members so younger in such an incredibly short time. Interestingly, however, while the number of registered members increased, we noticed that the number of active members who take active part in the Union activities decreased. For this reason we decided to limit our activities concerning co-operation beyond the Faculty to improve the operation of the Union in itself and co-operation within the Faculty. One pleasing factor is the growing interest from students of non-medical programmes at the Faculty.

#### THE NEWS OF THE YEAR IN 2012

#### The Union's premises in Faust House

In 2012 we carried on finishing our premises and their refurbishing, although these changes were less conspicuous than those the year before. Thanks to the support from the Dean, Prof. Tomáš Zima, our club room received a new projector and screen. This equipment can also be shared by IFMSA CZ of the First Faculty of Medicine and the Association of Students of Stomatology of the Czech Republic. On the Union's own money, a flipchart was purchased, mainly used in our meetings, and a binder for students to complete their sets of exam questions. This device in not too large, but a bit difficult to operate for some people, so we have not advertised this service yet. Then, a fitted cupboard was ordered to fill in the niche in our club room in December.

#### Students' Union of Charles University

As one of the charter members, our Union of Czech Medical Students settled down even more firmly in the university organization – the Students' Union of Charles University – last year. Since October 2012, the Union of Czech Medical Students has had an own representative in the Union's council.

We also promoted such events as the Student Fair, Miss Charles University competition and Ice-hockey Battle 2012, which are organized or supported by the Students' Union of Charles University. The Union of Czech Medical Students took an active part in Student Fair 2012, a promotional event of student associations at Albertov.

#### Sale of the Faculty souvenirs

The Union of Czech Medical Students goes on selling the Faculty souvenirs. This year, a brand collection of men's and women's T-shirts with the logo of the First Faculty of Medicine is available. These come in several colours and in all sizes. We also sell white T-shirts with collars, which were in great demand in the years before. Also available are mugs with the logo of the Faculty, and

pens with the logo of the Union of Czech Medical Students. For a couple of years, we have co-operated in the sale of souvenirs with the student organization MEDSOC.

#### Union of Czech Medical Students and new media

We are fully aware of the necessity of using the new media. At the social network Facebook we have been running two web pages: our own site of Union of Czech Medical Students, and the site of the Erasmus Students' Office in English language. We have more than 1,333 fans at the Union website, and new ones are coming every day. The increase, compared to the last year, was more than 500! We intend to use Facebook as much as possible as we find it most effective in communication with the younger generation. In the age group of freshman medics, an overwhelming majority use this medium, and so our aim is to develop our Facebook community even more in future. We have already started the development, including more frequent updates. Also, we run a section at both official and unofficial web pages of the Faculty. But the development of internet does not mean abandoning the classical forms of communication, such as the noticeboard at the Department of Students' Affairs, where a permanent presentation has been displayed for the Union of Czech Medical Students and IFMSA, an association using our premises and sharing a lot of activities with us. Since October 2012, we have been co-operating with the Meditorial company, whose programmers and artists work on the design of our new own web pages. The web address http://www. spolekmedikuceskych.cz/ has already been registered, and shortly it will display the permanent presentation of the Union of Czech Medical Students. The address is registered as the Union's site, while the server will be provided by Meditorial. The contents of the pages will be all in our hands.

#### Our Erasmus Students' Office (ESO)

For the incoming students we have been organizing the "Buddy Programme" for many years. The international students can contact students studying in Czech language, who are helpful for them mainly at the beginning of the stay in the Czech Republic, both in orientation to the Faculty and dealing with some official matters.

The icebreaking party for the incoming students in the summer semester took place in the Union's rooms, and for those coming in the winter semester it took place in the Academic Club of the First Faculty of Medicine. The autumn party met a lot of keen interest from the Erasmus students as usual, which was really rewarding for us. Then the students moved from the club to the Star Rave-up, where admission was free for them.

The ESO members have been preparing some more projects for incoming students as well. To list just the most interesting of them such as the trip to Karlštejn Castle, Prague Tour, Day in the Zoo, ESO – bowling tournament or the steamboat trip on the Vltava. The St. Nicolaus Karaoke Party and ESO – bowling tournament are yet about to take place. We carry on the co-operation with the Charles University International Club, which organizes a similar programme within the University.

In the past year again, as usual, we assisted Prof. Pokorný in technical support for evaluation of results of the competition for the Erasmus/LLP programme as well as in allotting the particular placements in the lecture hall of the Institute of Physiology.

#### Co-operation beyond the Faculty

In 2012 we tried the maintain the last year's scope of co-operation with partners outside the Faculty, in particular with the Faculty of Natural Science, which shares the area of Karlov and Albertov with us. With the Faculty of Natural Science, we co-operated both with its Department of Outside Relation and the student organization SKAS. The Union of Czech Medical Students invited members of the Student Chamber of the Faculty of Natural Science to our 2012 Picnic in St. Catherine Garden. This event was a real success and students of both faculties enjoyed it very much.

During the year, several organizations addressed the Union of Czech Medical Students; these contacts mostly involved offers of volunteer jobs (health supervision of summer camps and outdoor schooling, etc.). Specifically for the graduates we helped to find some jobs abroad. Thanks to our collaboration with some German agencies, scores of our graduates were able to find jobs in the Federal Republic of Germany.

Further, Klinik für Innere Medizin – Klinikum Chemnitz in Germany contacted us, offering clinical placements for four students in the 5<sup>th</sup> or 6<sup>th</sup> year of studies. The choice out of the ten applicants should have taken place in early March, when Prof. Schweizer arrived at the Union of Czech Medical Students to choose. Eventually, he took all the applicants, although at first he had only considered four placements. The prerequisites were a very good command of German language, a motivation letter in German, and an interview in German. Throughout the placement, the students got free meals and accomodation and received a bursary amounting to EUR 400 per month.

From the Raabe publishing house we received the donation of books, worth about 1,000 Czech crowns, and one student contributed with a set of exam question, which are available to other students in our club room.

Prof. Schweizer also donated the three-volume publication *Harrison's Innere Medizin a Siegenthaler's Differenzialdiagnose* to acknowledge our co-operation.

#### **OTHER UNION PROJECTS**

#### **Textbook exchange**

On 8<sup>th</sup> October 2012 for the fifth time, the annual students' textbook exchange took place in the Academic Club. Also publishing houses that offer literature on medical topics in the Czech market participated, such as Maxdorf, Karolinum, H&H and Triton. For the students they all offered 20 per cent discount on their publications

#### **Drop of Blood**

This project, launched in December 2008, has become one of our regular events. In co-operation with the Department of Blood Transfusion of the General Teaching Hospital we motivate students to blood donorship. In 2012 only one donor session took place – on 16th April 2012. Although only one session took place, in the second half of the year the Drop of Blood became part of the project Student Blood. On 21st November 2012, a common lecture on blood donation for students of the First Faculty of Medicine, the Faculty of Natural Science and the Faculty of Mathematics and Physics took place in the Great Meeting Room of the Dean Office at our Faculty under the auspices of the Union of Czech Medical Students. Regretfully, the number of student donors only increases very slowly, in spite of all our attempts and short talks during the lectures in clinical subjects.

#### Open Day of the First Faculty of Medicine

On the Open Day in January we tried to help at all the institutes and departments of the Faculty that were open, mainly by answering questions not only of the prospective students but also of their parents. We are really happy to see the interest of the fresh  $1^{\rm st}$  year students in membership of the Union, which is mainly due to the presentations at the Open Days, where we try to introduce them in the studies as well as the social life. Naturally, the Union premises in Faust House, which we are really proud of, were open for visitors.

#### Social events

Every year we take part in organization of the Medic Prom Ball of the First Faculty of Medicine, and it was the case with the 124<sup>th</sup> ball as well. And at the moment we are distributing special tickets for the 125<sup>th</sup> ball! In early November, the reservation started, and a bit later the sale of students' tickets. Creation of the reservation system was aided by the MATFYZÁK club this year again. We have used this system for three years, and thanks to the system there haven't been any complaints concerning the reservations for two years.

Star Rave-up is a traditional party at the Hvězda ("Star") club. This time there were two of them as usual, and again smoking was banned completely. The events took place on 2<sup>nd</sup> April 2012 and 22<sup>nd</sup> October 2012. With scarce exceptions, the students respected the prohibition, and breathing in the club was much easier! Those who happened to overlook the ban apologised on the first notice and immediately stopped smoking all right. Such behaviour of the medics was a nice surprise: obviously, the young generation want to have fun in an intelligent way, respecting their own and their friends' health. Actually the Star Rave-up is the biggest medics' party in the country, and that in the autumn was already the 29<sup>th</sup> in line.

1+6 Medic Party, an event where prospective alumni meet the freshmen, took place on  $12^{\text{th}}$  December 2012, this time in the P. M. Club. When promoted on the Facebook, this event received very positive response.

Anatomical Welcome Party took place in the yard of the Institute of Anatomy on 10<sup>th</sup> October 2012. Now, we have to admit some faults in organizing this event. If we ever repeat this party in future, we'll certainly play some quieter and more pleasant music, and prepare some other kind of programme. Another problem was the weather, which does not behave as a friend of ours when we have an open-air event. Most demanding to organize was the winter party.

2012 picnic – bad weather has been a faithful companion of this students' picnic since 1999 when it was organized first. Who could then ever hope that these events will take place every year, and even in 2012! This time, on the  $2^{nd}$  May, the weather was more or less sunny but with about 30 minutes of rain, perhaps just not to break with tradition. Thanks to the sun – and co-operation with SKAS of the Faculty of Natural Science – had a great response among the students.

Sports tournament this year was about squash. On 16<sup>th</sup> May, on the Rector Sports Day, the Faculty squash tournament took place, supported by the Dean Office.

Jirka Beneš' concert of pleasant folk music took place in the rooms of the Union of Czech Medical Students again this year, for the third time altogether.

#### **Projects for children**

The 2012 Children's Day was one of the very popular events for children that the Union of Czech Medical Students helps to organize every year.

On the 2012 St. Nicholas Eve we, like in the past twelve years, visited the wards of the General Teaching Hospital and Thomayer Hospital in the traditional disguise of St. Nicholas, Devil and Angel in order to give out small presents, such as sweets, fruit and small toys, to children who had to spend the holiday in hospital. This time, thanks to the great interest on the students' part, the chil-

## UNION OF CZECH MEDICAL STUDENTS

dren in the Thomayer Teaching Hospital were visited too. The presents were really generous, thanks to both students and employees of the First Faculty of Medicine. The basket began to fill with cuddly toys, toy cars and sweets as soon as the charity collection was announced.

Executive of the Union of Czech Medical Students by 21st November 2012

Chairman: Jiří Kohout Vice-chair: Dagmar Kozlová Members: Petr Kohut Václav Pěkný Monika Hošková

Zbyněk Vávra Lenka Dibusová Adéla Fiľarská Stanislav Smutný

Jiří Kohout

Chairman of the Union of Czech Medical Students

executive board



The new publication Biological medications: Theoretical basis and clinical practice, published at Grada Publishing a. s., was introduced at the Academic Club of the First Faculty of Medicine

#### **ACTIVITY OF THE LOCAL BRANCH OF IFMSA**

Activities of IFMSA at the local level can be simply divided into two sections – international placements, and projects. Particularly the projects are often forgotten, although they provide space where students can – even before starting their career in clinical practice – see the public and work on promotion of information for specific target groups. Another priceless experience is the chance to train organizing skills, which every student participating in co-ordination of a project gains and can further utilize in practically all spheres of their own professional career.

# Students' placements abroad in the academic years 2011–2012 and 2012–2013

Committees concerned with clinical and research placements – the Standing Committee on Professional Exchange (SCOPE) and Standing Committee on Research Exchange (SCORE) – have been the base of IFMSA since its origin in 1951. With more than 10,000 students participating every year and coming from about 80 countries of the world, and with more than 1,000 medical schools these are the biggest programmes of its kind in the world.

In the academic year 2011–2012, 76 students of our Faculty travelled abroad for fellowships – 59 out of the number went for clinical placements and another 13 for research placements in nearly 30 countries (Brazil, Bulgaria, Catalonia (autonomous region of Spain, with an own IFMSA organization), Chile, Croatia, Egypt, France, Ghana, Greece, Hungary, Indonesia, Italy, Latvia, Lithunia, Macedonia, Mexiko, Montenegro, Oman, Peru, Poland, Portugal, Romania, Russia, Serbia, Sudan, Spain, Taiwan, Thailand, Turisia, Turkey).

On 4<sup>th</sup> and 5<sup>th</sup> May 2012, pre-exchange training and pre-departure training was organized for students going to a research placement in order to provide them with the basics of scientific activity and other skills. The lecturers were Dr. Martin Vejražka, Dr. Emil Pavlík and Dr. Miriam Schejbalová.

On 6<sup>th</sup> November 2012, competition for placements abroad for the academic year 2012–2013 took place in lecture halls of the Institute of Pathology and Institute of Pharmacology, again in the form of English language test. Nearly 250 students turned up for the testing. On the same date, six other medical faculties were doing this national test. Thanks to such co-ordination, the testing became more transparent, and the prestige of IFMSA increased.

The number of incoming students at the Faculty in the academic year 2011–2012 was 72. Most of them came from Brazil (12), Mexico (7), Egypt (6), and also from Macedonia, Israel, Oman, Peru, Chile, China, etc. They were received at clinical departments of the following hospitals:

#### **Central Army Hospital**

- Medical Department
- Department of Neurosurgery

#### **Bulovka Hospital**

- Surgical Department
- Department of Plastic Surgery

#### **Motol Teaching Hospital**

- Department of ENT and Head & Neck Surgery

#### **General Teaching Hospital in Prague**

- Department of Dermatology and Venereology
- Department of Gynaecology and Obstetrics
- 1st Medical Department Department of Haematology
- 2<sup>nd</sup> Medical Department Department of Cardiovascular Medicine
- 3<sup>rd</sup> Medical Department Department of Endocrinology and Metabolism
- 4<sup>th</sup> Medical Department Department of Gastroenterology and Hepatology
- 2<sup>nd</sup> Surgical Department Department of Cardiovascular Surgery
- Department of Neurology
- Department of Radiodiagnostics

#### **Thomayer Hospital**

Department of Urology

# PROJECTS IN THE ACADEMIC YEAR 2011–2012 AND 2012–2013

Projects are an inseparable part of activities of IFMSA. They are administered by 4 executive committees.

#### **SCOPH** – Standing Committee for Public Health

This first group of projects is clearly dominated by the Teddy Bear Hospital – visiting children in kindergartens and trying to help them overcome the "fear of the white gown". Altogether, we visited more than 30 kindergartens, i.e. more than 1,200 children. At the Children's Day in the Thomayer Hospital and the General Teaching Hospital about 400 children came to see us. Thanks to excellent work of Miss Kristýna Kučerová, a third-year student, who is the co-ordinator of all projects, we can carry on this activity for the rest of the academic year as well as in the coming years.

Other projects in this section include the Smoke-Free Party, this year prepared in co-operation with the Second and the Third Faculty of Medicine of Charles University, and the World Diabetes Day.

# **SCORA** – Standing Committee for Healthy Reproduction and AIDS prevention

This section organizes various workshops, lectures and other activities on the occasion of the AIDS World Week, which is at the turn of December.

**SCORP** – Standing Committee for Human Rights and Peace The committee was founded with the objective to draw attention to the issues of violation of human rights, refugees and prevention of conflicts. This committee also deals with the problems of racial discrimination and discrimination of any kind. All these topics are closely related to physical and mental health.

#### **SCOME** – Standing Committee for Medical Education

Medicafé is our key project in this sphere. In the academic year 2011–2012, three Medicafés took place, which informed students and wide public about some interesting topics from medical setting. These events were organized in co-operation with the Union

FMSA 122

of Czech Medical Students and Science Café Czech Republic, and with media support from the First Faculty of Medicine of Charles University, the association Motolák, iForum, the server ukacko.cz and the authorities of the capital city of Prague. In the academic year 2012–2013, co-operation with our colleagues from the Second and the Third Faculty of Medicine of Charles University

was extended and intensified, allowing for co-ordination of terms and stabilization of a regular monthly routine.

For the branch of IFMSA CZ at the First Faculty of Medicine of Charles University: Jiří Janata Local President



Vice-dean of the First Faculty of Medicine, Prof. Tomáš Zima, together with Prof. Alois Martan for the foundation Nadace Scientia, conferred the prizes of the foundation to the best graduates of the year – Dr. Jozef Hudcovský, Dr. Jana Mojžíšová, Dr. Zdeňka Nevrklová, Dr. Tereza Podolská, Dr. Yana Nazlan and Dr. Thilaga Rajendran

MEDSOC 123

#### **MEDSOC**

LF1 MEDSOC is a non-profit student organization, run by over 40 dedicated medical students at English Parallel of the First Faculty of Medicine. The organization serves to make sure that students get the most out of their university experience.

We consist of a Board and three Departments, which are Academic Affairs, Student Support and Activities & Media. Through these departments, we help students in all the ways that so many need assistance. This includes providing academic help, creating a support network that the student body can rely on for issues such as visa, health, and Guides for 1st year support. Our efforts also continue to help students in the upper years by working with the faculty to improve clinical training as well as providing assistance with getting their first job as a medical professional.

Our main aim is give students the means to maintain a well-rounded fulfilled student life. To achieve this, we organize regular activities and events that help to bring student together as a community. This includes daytime events, sports (both competitive and non-competitive), arts, cultural, charity, volunteering, as well as classic nights out.

LF1 MEDSOC works in harmony with the student body as open system. Students can actively get involved and also make changes to how the organization is run. Having adopted a modern, creative approach; we have seen that we are progressing swiftly towards our goals.



On the day when St. Nicholas was giving presents to good children and his devil frightened the naughty ones, the last Chair for Faust of the year featured the Mayor of the district Prague 2, Mrs. Jana Černochová

#### FIRST AID FOR PUBLIC

Reversible damage to cells of CNS occurs in 2–3 minutes after the supply of oxygen is cut off. After five minutes the damage to the cells becomes irreversible. In the past few years the rescue ambulances in Prague have been able to reach the site of an accident in 8–15 minutes, depending on the intensity of the traffic...

We are a group of students and alumni of the First Faculty of Medicine of Charles University. Under the auspices of Prof. T. Zima, the Dean of the faculty, and Assoc. Prof. M. Stříteský, the Head of the clinical Department of Anaesthesiology, Resuscitation and Intensive Care of the First Faculty of Medicine and General Teaching Hospital, and with the support of the Academic Club of the First Faculty of Medicine, we organize lectures on the basics of first aid for wide public in our spare time. This is completely done by volunteers, and the lectures at the premises of the First Faculty of Medicine are completely free for all visitors. The lecture, however, is unofficial and does not entitle the participants to any certificates or formal qualifications.

We do not limit the number of participants at a lecture.

In two hours we try to give the participants as much information on providing first aid in such most common conditions as the arrest in breathing and heart action, brain stroke, unconscious-

ness, bleeding and some other situations, as bites by venomous animals, burns, poisonings etc.

Always with us is a resuscitation dummy to practise CPR on, which was presented to the Faculty by the Roche company thanks to Prof. T. Zima. Our aim is that all participants can try how to give external heart compressions and mouth-to-mouth rescue breaths by themselves. We assume that several minutes of practical training are much more valuable than hours of lectures.

For his expert assistance, we really appreciate Dr. M. V. Vávra from the clinical Department of Anaesthesiology, Resuscitation and Intensive Care of the First Faculty of Medicine and General Teaching Hospital.

The First Aid for Public project has been in operation for ten years. Since the beginning, we must have instructed several thousand people. We also take part in the events organized by the First Faculty of Medicine, such as the 2007 to 2011 Children's Days in the garden of the Department of Psychiatry.


It's above all our students who started participating in the project that take credit for the current activities. They are well-received and really appreciated by the instructed public as well.

On behalf of First Aid for Public MUDr. Michaela Ingrischová



Ecumenical requiem mass in the Holy Trinity church at Podskalí in memory of body donors in benefit of anatomical studies. The mass was celebrated by Father Josef Šplíchal, SDB, for the Roman Catholic Church and Reverend Brother Zdeněk Susa for the Moravian Evangelic Church. Prof. Karel Smetana, the Head of the Institute of Anatomy, and students of the First Faculty of Medicine introduced this event

# LIST OF UNITS, BY 31<sup>ST</sup> DECEMBER



#### LIST OF UNITS BY 31<sup>ST</sup> DECEMBER 2012

# SCIENTIFIC / EDUCATIONAL INSTITUTIONS OF THE FACULTY

#### **Institute of Anatomy**

U Nemocnice 3, 128 00 Praha 2, tel.: 224 965 780,

fax: 224 965 770

Head: prof. MUDr. Karel Smetana, DrSc.

E-mail: anat@lf1.cuni.cz

#### Institute of Physiology

Albertov 5, 128 00 Praha 2, tel.: 224 968 430, 224 968 432.

224 968 420, fax: 224 918 816

Head: prof. MUDr. Otomar Kittnar, CSc., MBA

E-mail: physiol@lf1.cuni.cz

#### Institute of Biochemistry and Experimental Oncology

U Nemocnice 5, 128 53 Praha 2, tel.: 224965 732, 22496 5736,

tel. /fax: 22496 5741

Head: MUDr. Aleksi Šedo, DrSc. E-mail: chem2@lf1.cuni.cz

#### Institute of Biophysics and Informatics

Salmovská 1, 120 00 Praha 2, tel.: 224 922 605, 224 923 519,

224 912 554

Na Bojišti 3, 128 01 Praha 2, tel. /fax: 224 922 342

Head: prof. MUDr. RNDr. Jiří Beneš, CSc.

E-mail: biof@lf1.cuni.cz

#### Institute of Cell Biology and Pathology

Albertov 4, 128 01 Praha 2, tel.: 224 910 315, 224 916 248,

fax: 224 917 418

Head: prof. RNDr. Ivan Raška, DrSc.

E-mail: lge@lf1.cuni.cz

#### Institute for History of Medicine and Foreign Languages

Kateřinská 32, 121 08 Praha 2, tel.: 224 923 665,

224 964 291-3, 224 964 108 E-mail: dejiny@lf1.cuni.cz

Karlovo nám. 40, 120 00 Praha 2, tel.: 224 963 449,

tel. /fax: 224 920 301

Head: prof. PhDr. Milada Říhová, CSc.

E-mail: jazyky@lf1.cuni.cz

#### Institute of Spa Medicine

Hlavní 390, 353 01 Mariánské Lázně, tel.: 354 622 352

Head: Mgr. Petr Hála

E-mail: petr.hala@ujop.cuni.cz

#### Institute of Pathological Physiology

U Nemocnice 5, 128 53 Praha 2, tel.: 22496 5901, 22496 5916,

fax: 22491 2834

Head: prof. MUDr. Emanuel Nečas, DrSc.

E-mail: patfy@lf1.cuni.cz

#### Institute of Histology and Embryology

Albertov 4, 128 01 Praha 2, tel.: 22491 8786, 22496 8125,

22496 8135, fax: 22491 9899 Head: doc. MUDr. Tomáš Kučera, Ph.D.

E-mail: histol@lf1.cuni.cz

#### Institute of Humanitarian Studies in Medicine

Karlovo nám. 40, 128 00 Praha 2, tel.: 224 963 442,

224 963 447, tel. /fax: 224 921 694 Head: doc. Th.Dr. Václav Ventura, Th.D.

E-mail: human@lf1.cuni.cz

#### Institute of Social Medicine and Public Health

Karlovo nám. 40, 128 00 Praha 2, tel. /fax: 224 963 422,

tel.: 224 963 439

Head: MUDr. Mgr. Jolana Těšinová

E-mail: usm@lf1.cuni.cz

#### **Institute of Physical Education**

Salmovská 5, 120 00 Praha 2, tel.: 224 965 816,

tel. /fax: 224 922 463 Head: PaedDr. Jana Doležalová E-mail: telvy@lf1.cuni.cz

#### **Institute of Nursing Theory and Practice**

Vídeňská 800, Thomayer Teaching Hospital, Building A1, 140 59

Praha 4, tel.: 261 083 538 Head: Mgr. Eva Marková E-mail: osetro@lf1.cuni.cz

#### Institute of General Medicine

Albertov 7, 128 00 Praha 2, tel. /fax: 22491 7 479

Head: doc. MUDr. Bohumil Seifert, Ph.D.

E-mail: vseole@lf1.cuni.cz

# SCIENTIFIC / EDUCATIONAL CLINICAL INSTITUTIONS OF THE FACULTY

Joint Institutions with General Teaching Hospital

#### Department of Dermatology and Venereology

U Nemocnice 2, 128 21, tel.: 22492 0610, 22496 2421,

fax: 22492 3759

Apolinářská 4, 121 08, tel.: 22492 1717 Head: prof. MUDr. Jiří Štork, CSc.

E-mail: kozni@lf1.cuni.cz

#### Institute of Pharmacology

Albertov 4, 128 00 Praha 2, tel.: 224 968 146, 224 968 104,

fax: 224 921 867

Head: doc. MUDr. Ondřej Slanař, Ph.D.

E-mail: farm@lf1.cuni.cz

#### **Department of Phoniatrics**

Žitná 24, 120 00 Praha 2, tel.: 22496 4931,

tel. /fax: 22494 3051

Head: doc. MUDr. Olga Dlouhá, CSc.

E-mail: fonia@lf1.cuni.cz

#### **Department of Geriatrics**

Londýnská 15, 120 00 Praha 2, tel.: 22251 0106, 22252 1104,

22252 0690, fax: 22251 4294 Head: prof. MUDr. Eva Topinková, CSc.

E-mail: etopink@lf1.cuni.cz

#### **Department of Gynaecology and Obstetrics**

Apolinářská 18, 128 51 Praha 2, tel.: 22491 2964, 22496 7 425,

22496 2440, fax: 22492 2545 Head: prof. MUDr. Alois Martan, DrSc.

E-mail: jurbano@lf1.cuni.cz

#### 1st Surgical Department – Clinical Department of Abdominal, Thoracic Surgery and Traumatology

U Nemocnice 2, 120 00 Praha 2, tel.: 22492 2272, 22496 2212,

tel. /fax: 22491 8642

Head: prof. MUDr. Zdeněk Krška, CSc.

E-mail: chir1@lf1.cuni.cz

# 2<sup>nd</sup> Surgical Department – Clinical Department of Cardiovascular Surgery

U Nemocnice 2, 128 00 Praha 2, tel.: 22496 2709, 22492 3478,

fax: 22492 2695

Head: doc. MUDr. Jaroslav Lindner, CSc.

E-mail: chir2@lf1.cuni.cz

# 1st Medical Department – Clinical Department of Hematology

U Nemocnice 2, 128 08 Praha 2, tel.: 22496 2527, 22492 3049,

fax: 22492 3268

Head: prof. MUDr. Marek Trněný, CSc.

E-mail: int1@lf1.cuni.cz

# **2<sup>nd</sup> Medical Department – Clinical Department of Cardiology and Angiology**

U Nemocnice 2, 128 08 Praha 2, tel.: 22496 2605, 22492 2692,

fax: 22491 2154

Head: prof. MUDr. Aleš Linhart, DrSc.

E-mail: int2@lf1.cuni.cz

# **3rd Medical Department- Clinical Department of Endocrinology and Metabolism**

U Nemocnice 1, 128 08 Praha 2, tel.: 22491 6603, 22496 2922,

fax: 22491 9780

Head: prof. MUDr. Štěpán Svačina, DrSc., MBA

E-mail: int3@lf1.cuni.cz

#### 4th Medical Department

U Nemocnice 2, 128 08 Praha 2, tel.: 22496 2506,

fax: 22492 3524

Head: doc. MUDr. Aleš Žák, DrSc.

E-mail: int4@lf1.cuni.cz

#### **Department of Addictology**

Apolinářská 4, 120 00 Praha 2, tel: 224 968 222-5,

fax: 224 968 219

Ke Karlovu 11, 120 00 Praha 2 Head: prof. PhDr. Michal Miovský, Ph.D.

E-mail: mmiovsky@adiktologie.cz

#### **Department of Nephrology**

U Nemocnice 2, 128 08 Praha 2, tel. /fax: 224 962 696

Head: prof. MUDr. Vladimír Tesař, DrSc., MBA

E-mail: vladimir.tesar@lf1.cuni.cz

# Department of Anaesthesiology, Resuscitation and Intensive Care

U Nemocnice 2, 128 08 Praha 2, tel.: 22496 2243, 22491 6921,

fax: 22496 2118

Head: doc. MUDr. Martin Stříteský, CSc.

E-mail: kar@lf1.cuni.cz

#### **Department of Paediatrics and Adolescent Medicine**

Ke Karlovu 2, 121 09 Praha 2, tel.: 22496 1137,

fax: 22491 1453

Head: prof. MUDr. Jiří Zeman, DrSc.

E-mail: detske@lf1.cuni.cz

#### **Department of Occupational Medicine**

Na Bojišti 1, 128 08 Praha 2, tel.: 22496 4530, 22496 4521,

22496 4510, fax: 22491 4570

Head: prof.. MUDr. Daniela Pelclová, CSc.

E-mail: nempov@lf1.cuni.cz

#### **Department of Rehabilitation Medicine**

Albertov 7, 128 00 Praha 2, tel.: 224 968 478, 224 968 491,

224 968 479, fax: 224 917 898 Head: doc. MUDr. Olga Švestková, Ph. D.

E-mail: rehab@lf1.cuni.cz

#### 1st Department of Tuberculosis and Respiratory Diseases

Kateřinská 19, 120 00 Praha 2, tel.: 22496 4800, 22496 4806,

22496 4820, fax: 22494 1500 Head: prof. MUDr. Jiří Homolka, DrSc. E-mail: jhomolka@lf1.cuni.cz

#### **Department of Neurology**

Kateřinská 30, 128 21 Praha 2, tel.: 22496 5549, 22496 5550,

fax: 22492 2678

Head: prof. MUDr. Evžen Růžička, DrSc. E-mali: evzen.ruzicka@lf1.cuni.cz

## Department of Ophthalmology

U Nemocnice 2, 128 08 Praha 2, tel.: 22496 2329, 22496 3030,

fax: 22491 8650

Head: doc. MUDr. Bohdana Kalvodová, CSc.

E-mail: kalvodova.bohdana@vfn.cz, E-mail: sekrpred.ocnikl@vfn.cz

#### **Department of Oncology**

U Nemocnice 2, 128 08 Praha 2, tel.: 22496 2219, 22491 7830,

fax: 22492 1716

Head: prof. MUDr. Luboš Petruželka, CSc.

E-mail: petruzel@vfn.cz

#### **Department of Psychiatry**

Ke Karlovu 11, 128 08 Praha 2, tel.: 22491 6858, 22496 5344,

fax: 22492 3077

Head: prof. MUDr. Jiří Raboch, DrSc.

E-mail: psych@lf1.cuni.cz

#### **Department of Radiodiagnostics**

U Nemocnice 2, 128 08 Praha 2, tel.: 22496 2233, 2249 62232,

fax: 22492 1700

Head: prof. MUDr. Jan Daneš, CSc.

E-mail: rdg@vfn.cz

#### Institute of Sexology

Karlovo nám. 32, 120 00 Praha 2, tel.: 22223 3013,

fax: 22496 6609

Head: doc. MUDr. Michal Pohanka, Ph.D.

E-mail: sexuol@lf1.cuni.cz

#### Department of Oral, Mandibular and Facial Surgery

Kateřinská 32, 128 01 Praha 2, tel. /fax: 224 916 573 Karlovo nám. 32, 121 11 Praha 2, tel.: 222 230 046,

fax: 224 966 583

Head: doc. MUDr. René Foltán, Ph.D. E-mail: rene.foltan@lf1.cuni.cz

#### **Department of Urology**

Ke Karlovu 6, 128 08 Praha 2, tel.: 22491 7589, 22496 7848,

22496 7888, fax: 22492 1691 Head: prof. MUDr. Tomáš Hanuš, DrSc. E-mail: lenka.soukupova@lf1.cuni.cz

#### **Institute of Biology and Medical Genetics**

Albertov 4, 128 00 Praha 2, tel. /fax: 22496 8160, 22491 4957,

22491 4958

Head: doc. MUDr. Milada Kohoutová, CSc.

E-mail: biol@lf1.cuni.cz

#### Institute of Inherited Metabolic Disorders

Ke Karlovu 2, 128 00 Praha 2, tel.: 22491 8283.

fax: 22491 9392

Head: doc. MUDr. Viktor Kožich, CSc.

E-mail: metabo@lf1.cuni.cz

#### Institute of Hygiene and Epidemiology

Studničkova 7, 128 00 Praha 2, tel. /fax: 22491 9967,

tel: 22496 8534

Head: doc. MUDr. Milan Tuček, DrSc.

E-mail: hygep@lf1.cuni.cz

# Institute of Clinical Biochemistry and Laboratory Medicine

U Nemocnice 2, 128 08 Praha 2, tel.: 22496 2841,

fax: 22496 2848

Kateřinská 32, 121 08 Praha 2. tel.: 224 964 821 Karlovo nám. 32, 121 11 Praha 2, tel. /fax: 224 966 617

Head: prof. MUDr. Tomáš Zima, DrSc., MBA

E-mail: bioch@lf1.cuni.cz

#### Institute of Immunology and Microbiology

Studničkova 7, 128 00 Praha 2, tel.: 224 968 472,

fax: 224 968 496

Head: prof. RNDr. Libuše Kolářová, CSc.

E-mail: imunok@lf1.cuni.cz

#### **Institute of Nuclear Medicine**

Salmovská 3, 120 00 Praha 2, tel.: 224 965 813,

fax: 224 922 486

Head: prof. MUDr. Martin Šámal, DrSc.

E-mail: nukle@lf1.cuni.cz

#### Institute of Pathology

Studničkova 2, 128 00 Praha 2, tel.: 224 968 710, 224 918 877,

fax: 224 911 715

Head: doc. MUDr. Pavel Dundr, Ph.D. E-mail: pavel.dundr@lf1.cuni.cz

#### Institute of Forensic Medicine and Toxicology

Studničkova 4, 128 21 Praha 2, tel.: 224 968 615, 224 914 749,

tel. /fax: 224 913 892

Na Bojišti 3, 121 08 Praha 2, tel.: 224 911 267, 224 964 327,

224 964 328

Head: prof. MUDr. Přemysl Strejc, DrSc.

E-mail: soudni@lf1.cuni.cz, E-mail: toxi@lf1.cuni.cz

#### Institute of Sports Medicine

Salmovská 5, 120 00 Praha 2, tel. /fax: 22491 9527,

tel.: 22496 5717

Head: doc. MUDr. Zdeněk Vilikus CSc.

E-mail: telek@lf1.cuni.cz

#### Institute of Clinical and Experimental Stomatology

Karlovo náměstí 32, 121 11 Praha 2, tel.: 224 966 820, 224

257 174, fax: 224 966 840, 224 257 17 Head: prof. MUDr. Jana Dušková, DrSc., MBA

E-mail: duskova@vus.cz

#### **Joint Institutions with Motol Teaching Hospital**

#### 3<sup>rd</sup> Department of Surgery

V Úvalu 84, 150 00 Praha 5, tel.: 22443 8000, 22443 8001

Head: doc. MUDr. Robert Lischke, Ph.D.

E-mail: pafko@seznam.cz

# Department of Otorhinolaryngology and Head and Neck Surgery

V Úvalu 84, 150 00 Praha 5, tel.: 22443 4301, fax: 22443 4319

Head: prof. MUDr. Jan Betka, DrSc. E-mail: jan.betka@lfmotol.cuni.cz E-mail: ales.slavicek@lfmotol.cuni.cz

#### **Department of Orthopaedics**

V Úvalu 84, 150 00 Praha 5, tel.: 22443 3901, 22443 3900,

fax: 22443 3920

Head: prof. MUDr. Antonín Sosna, DrSc.

E-mail: orto@lf1.cuni.cz, E-mail: sosna.orto@email.cz

#### **Joint Institutions with Central Army Hospital**

#### **Medical Department**

U Vojenské nemocnice 1200, Střešovice, 160 00 Praha 6,

tel.: 973 203 059, 973 111 111

Head: prof. MUDr. Miroslav Zavoral, PhD.

E-mail: Miroslav.Zavoral@uvn.cz

# Department of Department of Anaesthesiology, Resuscitation and Intensive Medicine

U Vojenské Nemocnice 1200, 169 02 Praha 6,

tel./fax: 973 203 586

Provisional Head: MUDr. Tomáš Tyll, Ph.D.

E-mail: icu@uvn.cz

# Department of Department of Traumatology of the Locomotor System

U Vojenské Nemocnice 1200, 169 02 Praha 6, tel: 973 203 281,

fax: 973 203 719

Head: prof. MUDr. Jan Bartoníček, DrSc. E-mail: marie.nemeckova@uvn.cz

#### **Department of Oncology**

U Nemocnice 2, 128 08 Praha 2, tel: 224 962 219, 224 917

830, fax: 224 921 716

Head: prof. MUDr. Luboš Petruželka, CSc.

E-mail: petruzel@vfn.cz

#### **Department of Opthalmology**

U Vojenské nemocnice 1200, Střešovice, 160 00 Praha 6, tel.:

973 203 191, 973 111 111

Provisional Head: plk. doc. MUDr. Jiří Pašta, CSc.

E-mail: ocni@uvn.cz

#### **Department of Neurosurgery**

U Vojenské nemocnice 1200, Střešovice, 160 00 Praha 6,

tel.: 973 111 111

Head: prof. MUDr. Vladimír Beneš, DrSc. E-mail: nechi@lf1.cuni.cz, E-mail: nchr@uvn. cz

Joint Institutions with Teaching Hospital Na Bulovce with Polyclinic

#### **Department of Gynaecology and Obstetrics**

Budínova 2, 180 81 Praha 8, tel.: 26608 1111, 26608 3229, 26608 3238, fax: 28384 0507

Head: prof. MUDr. Michael Halaška, DrSc. E-mail: michael.halaska@lf1.cuni.cz

#### **Department of Surgery**

Budínova 2, 180 81 Praha 8, tel.: 26608 1111, 26608 2172, 26608 2430. fax: 26608 3475

Head: doc. MUDr. Jan Fanta, DrSc.

E-mail: antos@fnv.cz

#### 3<sup>rd</sup> Department of Infectious and Tropical Diseases

Budínova 2, 180 81 Praha 8, tel.: 26608 2717, 26608 2343, 26608 2472, 26608 2642, fax: 283 840 504

Head: doc. MUDr. Michal Holub. Ph.D.

E-mail: infe3@lf1.cuni.cz, E-mail: emich@lf1.cuni.cz

#### **Department of Plastic Surgery**

Budínova 2, 180 81 Praha 8, tel. /fax: 26608 3204,

tel.: 26608 3210

Head: doc. MUDr. Jan Měšťák, CSc.

E-mail: plastika@fnb.cz

#### **Department of Orthopaedics**

Budínova 2, 180 81 Praha 8, tel.: 26608 2829, 26608 2876,

26608 2828, fax: 28384 0514 Head: prof. MUDr. Pavel Dungl, DrSc.

E-mail: ort@fnb.cz

#### **Department of Radiodiagnostics**

Budínova 2, 180 81 Praha 8, tel.: 26608 2087, 26608 2901,

fax: 26608 3390

Head: MUDr. Jaroslava Drechslerová, CSc. (provisional Head of

the Department)
E-mail: drechsj@fnb.cz

#### **Institute of Radiation Oncology**

Budínova 2, 180 81 Praha 8, tel.: 266 084 107,

fax: 283 840 873

Head: doc. MUDr. Luboš Petruželka, CSc.

E-mail: onkouro@mbox.vol.cz

Joint Institutions with Thomayer Teaching Hospital

#### **Department of Anaesthesiology and Resuscitation**

Vídeňská 800, 140 59 Praha 4, tel.: 261 083 459, 261 083 811,

fax: 261 083 673

Head: doc. MUDr. Roman Zazula, Ph.D.

E-mail: roman.zazula@ftn.cz

#### **Department of Surgery**

Vídeňská 800, 140 59 Praha 4, tel.: 26108 2632, 26108 2600,

tel. /fax: 24172 1636

Head: doc. doc. MUDr. Jaromír Šimša, Ph.D.

E-mail: chirklin@ftn.cz

#### **Department of Oncology**

Vídeňská 800, 140 59 Praha 4, tel: 261 083 492,

fax: 261 082 522

Provisional Head: doc. MUDr. Tomáš Büchler, Ph.D.

E-mail: tomas.buchler@ftn.cz

#### **Department of Paediatrics**

Vídeňská 800, 140 59 Praha 4, tel.: 26108 3180,

tel. /fax: 24172 1238

Head: doc. MUDr. Hana Houšťková, CSc.

E-mail: pediatr@ftn.cz

#### **Department of Pneumology**

Vídeňská 800, 140 59 Praha 4, tel.: 26108 2373

Head: prof. MUDr. Jiří Homolka, DrSc.

E-mail: jhomolka@lf1.cuni.cz

Institution of the First Faculty of Medicine at the Institute of Haematology and Blood Transfusion

#### Institute of Clinical and Experimental Haematology

U Nemocnice 1, 128 08 Praha 2, tel.: 22197 7217

Head: prof. MUDr. Marek Trněný, DrSc.

Institution of the First Faculty of Medicine at the Institute of Rheumatology

#### **Department of Rheumatology**

Na Slupi 4, 128 50 Praha 2, tel.: 22492 0801, 22491 5234,

fax: 22491 4451

Head: prof. MUDr. Karel Pavelka, DrSc.

E-mail: ru\_praha@revma.cz

#### Science and Information Institution of the Faculty

#### Institute of Scientific Information

Kateřinská 32, 128 01 Praha 2, tel.: 224 964 220,

fax: 224 923 169 Head: PhDr. Hana Skálová

E-mail: vedinf@lf1.cuni.cz, E-mail: knihovna@lf1.cuni.cz

#### **Utility Institution of the Faculty**

#### **Centre for Experimental Biomodels**

U Nemocnice 5, 128 53 Praha 2, tel.: 224 965 815

Head: Mgr. Viktor Sýkora E-mail: ceb@lf1.cuni.cz



The Christmas meeting of the Faculty management with representatives of the media took place in Faust House



The 16<sup>th</sup> concert of the series Faculty in the heart of Karlov took place in the church of the Holy Virgin and St. Charles the Great at Karlov. The music that sounded in the church was the Czech Christmas Mass by Jan Jakub Ryba and Hymni Adventuales by Peter Koronthaly. Both concerts were given by Piccolo coro & Piccola orchestra

# THE MAP



# Joint Units of The First Faculty of Medicine With Teaching Hospitals on The Teritory of Prague Capital

## A

#### Prague 4. Videňská 800

Joint Units with Thomayer Teaching Hospital

Department of Surgery

Department of Paediatrics

Department of Pneumology

Department of Anaesthesiology and Intensive Care

Institute of Nursing Theory and Practise

## B

#### Prague 5. V Úvalu 84

Jaint Units with Teaching Hospital Motol

3rd Department of Surgery

Department of Otorhinolaryngology and Head and Neck Surgery

Department of Orthopaedics

# C

#### Prague 6, U Vojenské nemocnice 1200

- Joint Units with Central Military Hospital Praque

Department of Neurosurgery

2nd Medical Department - Clinical Department of Gastroenterology and Hepatology

Department of Opthalmology

## D

### Prague 8, Budinova 2

- Joint Units with Teaching Hospital Na Bulovce

Department of Gynaecology and Obstetrics

Department of Surgery

3rd Department of Infectious and Tropical Diseases

Department of Plastic Surgery

Department of Orthopaedics

Department of Radiodiagnostics

Institute of Radiation Oncology

# E

## Prague 2, Na Slupi 4

Department of Rheumatology

- Joint Units with Institute of Haematology and Blood Transfusion

Prague 2, U Nemocnice 1

Institute of Clinical and Experimental Haematology



